

JOINT COMMITTEE ON PUBLIC EMPLOYEE RETIREMENT

2025 ANNUAL REPORT TO THE MISSOURI GENERAL ASSEMBLY This page intentionally left blank



STATE OF MISSOURI JOINT COMMITTEE ON PUBLIC EMPLOYEE RETIREMENT

STATE CAPITOL, ROOM 219-A JEFFERSON CITY, MO 65101 PHONE (573) 751-1280 FAX (573) 526-6459

March 10, 2025

Dear Colleague:

The Joint Committee on Public Employee Retirement (JCPER) respectfully submits its 2025 Annual Report for Plan Year 2023 to the General Assembly. This report is designed to comply with the requirements of Section 21.563, RSMo and includes data relating to Missouri's state and local public employee retirement systems. The JCPER hopes this information assists in the transparency of the financial and actuarial condition of Missouri's public employee retirement systems.

This report is the result of the combined efforts of the Joint Committee staff, the Senate's Computer Information Systems staff, and the Senate's Print Shop staff. The JCPER hopes the information contained in this report is helpful to members of the General Assembly in making legislative decisions relating to Missouri's public employee retirement systems.

As policymakers in Missouri and across the country continue to evaluate appropriate retirement benefit levels and work to maintain retirement security for public employees and benefit recipients, the JCPER will continue in its clearinghouse role for comprehensive public pension plan information. This role enables the JCPER to continue in its founding principles of facilitating transparency and providing assistance to the Missouri General Assembly and Missouri taxpayers.

Sincerely,

B. Altora

Representative Barry Hovis Chair

Foreword

This 2024 Annual Report is a compilation of statistics for the 130 state and local public employee retirement systems in the state of Missouri for plan year 2023.

In measuring the funded status and progress for each individual plan, the assets are stated using a market value, and if adopted by a plan, a "smoothed" or actuarial value of assets. Plan liabilities are stated using actuarial accrued liability. The JCPER staff obtained this information from the annual surveys, actuarial valuations, financial statements, and Annual Comprehensive Financial Reports for plan year 2023. Although the focus of the report is on plan year 2023, to avoid viewing one plan year in isolation, the report includes four years of data, where available, in the appendices to better provide a picture of current trends.

In the defined benefit plan section, the term "interest" under actuarial assumptions refers to the assumed rate of return for investments. The term "inactive" for membership includes terminated vested members, retired members, surviving beneficiary members, disabled members, and if applicable, terminated nonvested members who have not withdrawn employee contributions.

Note of Appreciation

The JCPER would like to thank the staff of Senate Computer Information Systems for their assistance in completing this annual report, the Senate Print Shop for printing this report, and each individual plan for its reporting and cooperation with JCPER staff. This page intentionally left blank

Joint Committee on Public Employee Retirement 104th General Assembly, First Regular Session



Senator

Beck



Senator

Bernskoetter



Senator

Fitzwater







Senator McCreery



Senator Williams













Rep. Bosley

Rep. Clemens

Rep. Hovis

Rep. Reedy

Rep. Steinhoff

Rep. West

Robert A. Coleman, Executive Director

Chris Schepers, Pension Analyst

State Capitol, Room 219-A Jefferson City, MO 65101 573-751-1280 (Phone)

JCPER Staff

573-526-6459 (Fax)

https://jcper.org/

This page intentionally left blank

TABLE OF CONTENTS

Page

TRANSMITTAL LETTER1
EXECUTIVE SUMMARY7
BACKGROUND & RESPONSIBILITIES
MISSOURI'S PERS AND TYPES OF PLANS
RETIREMENT PLAN MEMBERSHIP
RETIREMENT PLAN FUNDING & CONTRIBUTION RATES 13-19
ACTUARIAL ASSUMPTIONS/INVESTMENT REQUIREMENTS19-22
PENSION REFORMS
NATIONAL ISSUES
STATE ISSUES
CONCLUSION
DEFINED BENEFIT PLANS
LEGACY PLANS113-117
DEFINED CONTRIBUTION PLANS 119-134

Executive Summary: In 1983, the Missouri General Assembly established the JCPER as a central reporting entity for Missouri's public pension plans and to provide an analysis function for the General Assembly and Missouri taxpayers. The JCPER is statutorily required to annually compile and submit a report to the General Assembly. In the more than thirty years since collecting its first year of public pension plan data in 1984, the JCPER has served as a resource to the General Assembly. This 2025 annual report reflects pension plan data for plan year 2023.

- The total net assets for Missouri's public pension plans were approximately \$94.4 billion in plan year 2023.
- Total plans reporting to the JCPER equaled 130 plans for plan year 2023. Of these, eighty-one were defined benefit plans, thirty-nine were defined contribution, and ten were a combination of defined benefit and defined contribution.
- Total membership of Missouri's public pension plans was 694,693, an increase from 670,800 in 2022. Active membership decreased while inactive membership increased. The number of inactive members continued to exceed active members.
- Net investment income equaled approximately \$4.60 billion, a substantial increase from plan year 2022s net/iestment income of approximately \$-3.97 billion.
- Of the 130 public pension plans in Missouri, sixteen are "statutory" plans meaning that the General Assembly has established the plan in state statute. Because the plan document is contained in state statute, future changes must be made by an act of the General Assembly unless authority has been granted to the plan's board of trustees. The remaining plans are governed locally by a plan sponsor. It is important to note that the statutory pension provisions in Chapter 105 apply to all public pension plans regardless of the sponsoring entities.

BACKGROUND OF THE JCPER

In 1983, during the First Regular Session of the 82nd General Assembly, Missouri lawmakers established the Joint Committee on Public Employee Retirement (JCPER). The General Assembly took this action in response to the growing concern regarding the fiscal integrity of Missouri's state and local public employee retirement systems. Previously, no centralized reporting agency existed that was charged with maintaining information regarding these public plans. This permanent pension review and oversight body consists of six senators and six representatives. Section 21.553, RSMo, mandates that the committee be bipartisan in nature by stating that "no political party shall be represented on the committee by more than three members from the Senate nor more than three members from the House." The JCPER is governed by provisions in both Chapters 21 and 105 of the Missouri Revised Statutes. Provisions in Chapter 105 apply to all state and local public employee retirement systems.

Responsibilities of the JCPER established by Chapter 21:

- Make a continuing study and analysis of all state and local government retirement systems;
- Devise a standard reporting system to obtain data on each public employee retirement system that will provide information on each system's financial and actuarial status at least biennially;
- Determine from its study and analysis the need for changes in statutory law;
- Make any other recommendations to the General Assembly necessary to provide adequate retirement benefits to state and local government employees within the ability of the taxpayers to support their future costs.

Provisions in Chapter 105 establish the following requirements for public retirement plans:

- Funds are to be held in trust and shall not be commingled with any other funds;
- Are considered fiduciaries and may invest according to the prudent person standard;
- Submit to the JCPER an actuarial cost statement prior to taking final action on a substantial proposed change in plan benefits;
- May participate in cooperative agreements providing portability of public employee retirement benefits;
- Perform an actuarial valuation at least biennially in compliance with recommended standards of the Governmental Accounting Standards Board (GASB);
- File proposed rules with the JCPER;
- For defined benefit plans, submit investment performance to the JCPER on a quarterly basis;
- Notify the JCPER within seven calendar days when a plan's governing board takes final action providing a cost-of-living increase or new or additional payments beyond plan provisions of the prior plan year;
- Establish a program of board member education for annual education of board members.

Activities of the JCPER:

During calendar year 2024, the JCPER engaged in the following activities:

• **PERS Annual Reporting**. The JCPER conducted an annual survey of Missouri's state and local public employee retirement systems for plan year 2023 and collected information for analysis, including asset

- values, liabilities, benefit levels, membership, asset allocation, advisors, composition of board of trustees, and fees for professional services such as actuary, investment custodian, investment consultants, and third party administrators. The JCPER reviewed this information, along with actuarial valuations and financial statements, and compiled it into the appendices to this report. It is the policy of the JCPER to examine multiple years of information rather than look at one year in isolation.
- Assistance to the General Assembly. The JCPER staff monitored 66 retirement-related bills during the 2024 regular legislative session. The General Assembly passed one bill for the legislative year 2024.
- Actuarial cost statements. The JCPER received and reviewed actuarial cost statements from the plans that made changes to their benefit program. JCPER staff contacted additional plans to inquire whether a particular benefit change constituted a "substantial proposed change" and would require the preparation of an actuarial cost statement.
- Assistance to Local PERS. The JCPER continues to provide assistance to local PERS throughout the state. This assistance may range from individual plan analysis, plan comparisons, and outlining statewide trends. The JCPER continues to advocate this very important function and encourages local PERS to contact it.
- Internet Resource. Information relating to the JCPER is available on the JCPER's website, <u>https://jcper.org/</u>. Maintained by the Senate Computer Information Systems staff, the website provides access to information regarding the JCPER Annual Report and Annual Watch List, committee meetings, statutes governing the JCPER and public employee retirement systems, actuarial cost statements, a PERS directory, and current and historical state retirement legislation monitored by JCPER staff.

Statutory Governance of Missouri's Public Pension Plans

Section 21.563, RSMo requires that the JCPER annual report "...include an analysis and statement of the manner in which statutory provisions relating to public employee retirement programs are being executed." Multiple statutory provisions apply to Missouri's state and local public employee retirement systems. Missouri statutes govern public pension plans in two ways. First, sixteen public pension plans are created by statute. Specific statutory provisions govern these plans' boards of trustees, funding and investment requirements, and benefit structure. Second, statutes in Chapter 105 contain provisions that govern all Missouri public pension plans, including provisions relating to fiduciary responsibility, financial reporting, filing of administrative rules, time frame and public availability of actuarial cost statements for certain benefit changes, requirements for actuarial valuations and cost statements, and education requirements for board member education. Public pension plans are required to notify the JCPER of cost-of-living adjustments, and submit quarterly investment reporting to the JCPER, which reviews this information at its quarterly meetings.

Missouri's Public Employee Retirement Systems

At the close of plan year 2024, 130 public pension plans reported to the JCPER.

The charts on the next page provide a breakdown of Missouri's public retirement plans in terms of plan sponsors, showing the various public entity categories that sponsor public retirement plans. Plan sponsors include the state, municipalities, public hospitals, and political subdivisions, including public library districts, public safety entities, and public utility districts. Information for individual plans is included in the Appendices to this report. For comparison purposes, information for two plan years is included to show the changes that have occurred from year to year regarding plan membership and asset levels.

PERS	TOTAL # PLANS	ACTIVE MEM- BERS	NON-ACTIVE MEM- BERS	ASSETS
Municipalities	50	14,761	20,733	\$ 6,661,464,512
Fire Protection Districts	37	1,726	802	\$ 691,945,209
Hospitals & Health Centers	9	7,389	4,329	\$ 597,380,056
Statewide	7	108,407	144,583	\$23,098,937,154
Transit Authorities	5	1,702	2,636	\$ 341,562,286
Public Schools & Universities	6	156,709	213,787	\$61,163,416,929
Counties	3	4,786	8,572	\$ 1,182,720,989
Public Libraries	1	445	381	\$ 62,383,363
Drainage & Levee Districts	1	18	9	\$ 2,015,055
Public Water Supply Districts	3	38	4	\$ 5,632,150
Sewer Districts	1	918	1,110	\$ 342,661,866
Ambulance Districts	3	334	38	\$ 46,018,281
Other	5	347	129	\$ 104,268,231
TOTALS	131	297,580	397,113	\$94,300,406,081

Plan Year 2023

The data listed for plan year 2023 shows a decrease in active members, an increase in inactive members and an increase in overall asset values from plan year 2022.

Plan Year 2022

PERS	TOTAL # PLANS	ACTIVE MEM- BERS	NON-ACTIVE MEMBERS	ASSETS
Municipalities	50	14,896	20,581	\$ 6,708,842,075
Fire Protection Districts	37	1,679	767	\$ 591,959,979
Hospitals & Health Centers	9	7,387	4,397	\$ 626,358,945
Statewide	7	106,429	131,104	\$ 22,512,116,277
Transit Authorities	5	1,843	2,565	\$ 353,074,339
Public Schools & Universities	6	157,461	204,299	\$ 59,627,046,714
Counties	3	4,853	8,196	\$ 1,106,578,444
Public Libraries	1	454	390	\$ 54,465,534
Drainage & Levee Districts	1	13	9	\$ 2,091,082
Public Water Supply Districts	3	37	4	\$ 3,946,301
Sewer Districts	1	898	1,100	\$ 310,440,562
Ambulance Districts	3	267	57	\$ 42,629,600
Other	4	710	404	\$ 102,869,709
TOTALS	130	296,927	373,873	\$ 92,042,419,561

Types of Public Employee Retirement Plans

Two common types of public sector retirement plans exist: Defined Benefit and Defined Contribution.

Defined Benefit (DB): The defined benefit plan is the most common type of plan covering Missouri public employees in 81 of the 131 plans. A defined benefit plan is funded by employer contributions, and in some cases, employee contributions. Generally, defined benefit plans specify that a retirement benefit is based on years of creditable service and a final average salary calculation. Most plans calculate the average of a member's salary for three or five years prior to retirement. The most common benefit formula provides that a member will receive a certain percentage of his or her final average salary calculation, known as the benefit multiplier. Typical benefit multipliers range from 1.0% to 2.5%. The selection of a benefit multiplier is often influenced by whether plan members participate in Social Security.



Alternatively, a few Missouri defined benefit plans calculate the retirement benefit using a flat dollar amount for each year of service. In a defined benefit plan, a member's retirement benefit is payable for the member's lifetime. Depending on the option chosen and plan structure, the plan may also provide disability and/or survivor benefits. It is important to note that the employer bears the investment risk. This report focuses primarily on defined benefit plans.

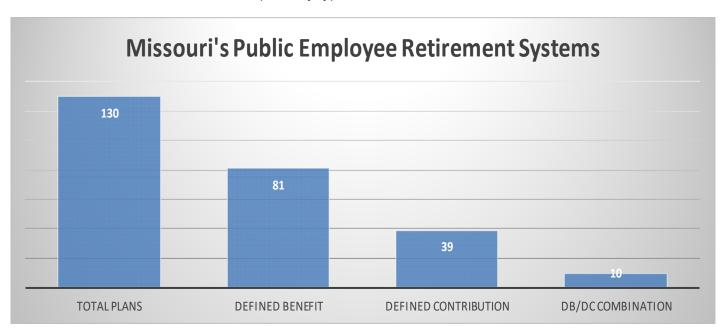
Defined Contribution (DC): A defined contribution plan consists of employer and/or employee contributions into an individual account with the accumulated account balance available at retirement age including any investment gains or losses. With a defined contribution plan, no minimum benefit is guaranteed or specified for members.



The employee bears the investment risk and is often responsible for making investment decisions. Investment options may include mutual funds, target date retirement funds, or stable value funds. For plan year 2023, 39 defined contribution plans reported to the JCPER.

Hybrid Plan Design (DB/DC Combination): Ten sponsors offer a retirement plan that incorporates both a DB and a DC component with a minimal lifetime defined benefit accompanied by an individual employee DC account. A hybrid plan design may allocate investment risk and contribution risk between the employer/plan sponsor and the employees. **Cash Balance Plan Design**: Another plan type is a cash balance plan. In contrast to a defined benefit plan, a cash balance plan's promised benefit is in terms of a member's stated account balance. A member's benefit is based on employee contributions, employer pay credits, and an interest credit. However, unlike a defined contribution plan, the plan's funds are invested and managed by the retirement plan/investment manager. The employer/plan sponsor bears the investment risk.

Other: Some plan sponsors have closed a defined benefit plan to new hires or frozen benefit accruals and established a defined contribution plan while maintaining the closed or frozen defined benefit plan.

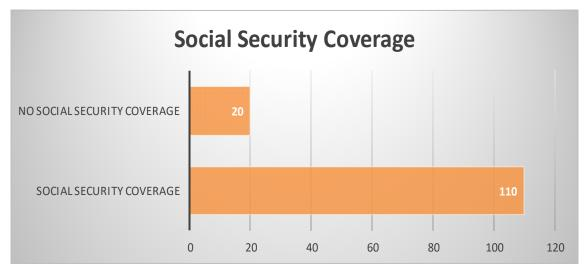


The chart below shows the number of plans by type in Missouri:

For plan year 2023, the number of total plans, defined benefit plans and defined contribution plans changed from plan year 2022. The number of total plans increased by one. CERF created a defined pension plan option for its staff and reported for the first time in 2023.

Social Security Coverage

Social Security coverage is mandatory for the majority of Missouri's public employee retirement plans. Social Security coverage is established and governed by a Section 218 agreement between the employer political subdivision and the Social Security Administration. Plans whose members are not covered by Social Security generally provide a higher benefit formula and may have lower age and service requirements than a plan whose members are covered by Social Security. The chart at the top of the next page illustrates the Social Security coverage for Missouri's public plans.



Twenty plans are not covered by Social Security, including 83,230 active members and 76,549 inactive members. Eighteen of these plans are defined benefit and two are defined contribution.


Membership in Missouri's Public Employee Retirement Systems

In plan year 2023, total public plan membership in Missouri increased by 23,893 members from plan year 2022 to 694,693. This number of members is the highest for the past ten years. Active membership increased and inactive membership increased from plan year 2022. In plan year 2023, inactive membership continued to experience substantial growth, a trend beginning in 2010 and 2011; inactive membership increased by 23,240 members. Plan year 2023 was the seventh plan year in which the number of inactive members exceeded active members. It is interesting to note that when the JCPER first began reporting plan data, inactive members composed approximately 22% of total plan membership. In contrast, in plan year 2023, inactive members compose approximately 57.1% of total membership.



Funding of Missouri's Public Employee Retirement Systems

Defined benefit pension plans are composed of two primary sources of income and two primary expenditure categories, commonly referred to as the pension funding equation:



These categories must be adjusted if the income sources do not equal the expenditure categories long-term.

Contributory Plans and Non-Contributory Plans:

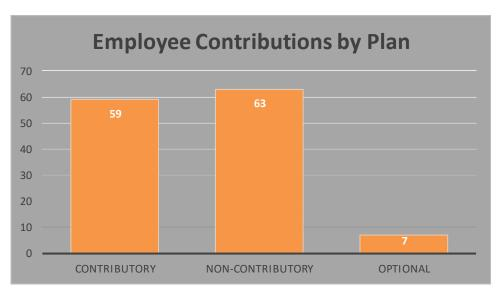
Contributory Plans: A contributory plan requires the employee to contribute a portion of earnings to the plan. The contribution rate varies by plan and is in addition to the employer's contribution. For plans whose members do not participate in Social Security, the contribution rate tends to be higher, in part because, as previously noted, the benefit level tends to be higher. The lowest employee contribution rate is 1%. Out of plans whose members do not participate in Social Security, the highest contribution rate is 18.08%. For plans whose members do participate in Social Security, the highest employee contribution rate is 9%. In addition, at least four plans require employee contributions that are calculated as flat dollar amounts per pay period rather than as a percent of compensation. Some defined contribution plans require employee contributions as well.

For purposes of this report, the College and University Retirement Plan (CURP), the Judicial Retirement System, Missouri State Employees' Retirement System (MOSERS), the MoDOT & Highway Patrol Employees' Retirement System (MPERS), Prosecuting Attorneys' and Circuit Attorneys' Retirement System (PACARS) and St. Louis County Employees Retirement Plan have been included as contributory even though some employees are required to contribute and some are not. Beginning in 2010, the General Assembly has passed legislation requiring employees hired on or after certain dates to contribute a percentage of pay to CURP, the Judicial Retirement System, MOSERS, MPERS and PACARS. St. Louis County requires employees hired on or after February 1, 2018 to contribute 4% to its plan.

Non-Contributory Plans: In a non-contributory plan, employees do not contribute. As a result, for a defined benefit plan, the employer is responsible for making the full contribution as determined by the plan's actuary. For defined contribution plans that are non-contributory, in many cases, the plan sponsor offers a deferred compensation plan into which its employees may defer their compensation for an additional retirement savings vehicle.

Optional: Seven plans permit, but do not require, employee contributions: one defined benefit plan and six defined contribution plans. First, the Local Government Employees' Retirement System (LAGERS) permits each member political subdivision, as part of its benefit package election, to choose whether to require employees to contribute either 0%, 2%, 4% or 6%. Some LAGERS-covered employers require employ-ee contributions while others do not. Second, six defined contribution plans provide that employee contributions are optional. For some of these plans, an employer match is provided if the employee chooses to contribute. As a result, some employees choose to contribute while others do not.

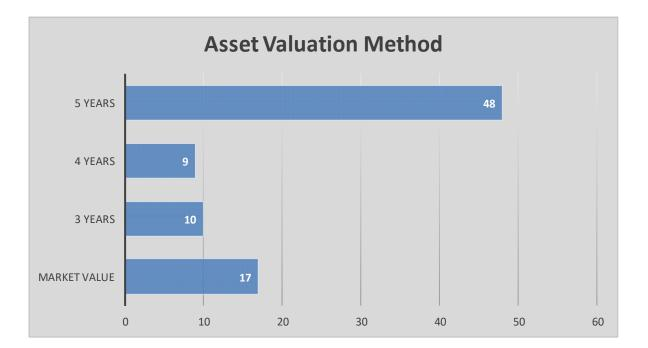
The chart below breaks down the plans in terms of employee contribution requirements.



Assets & Liabilities:

To determine the ongoing nature of Missouri's defined benefit plans, the JCPER must examine each plan's assets and liabilities.

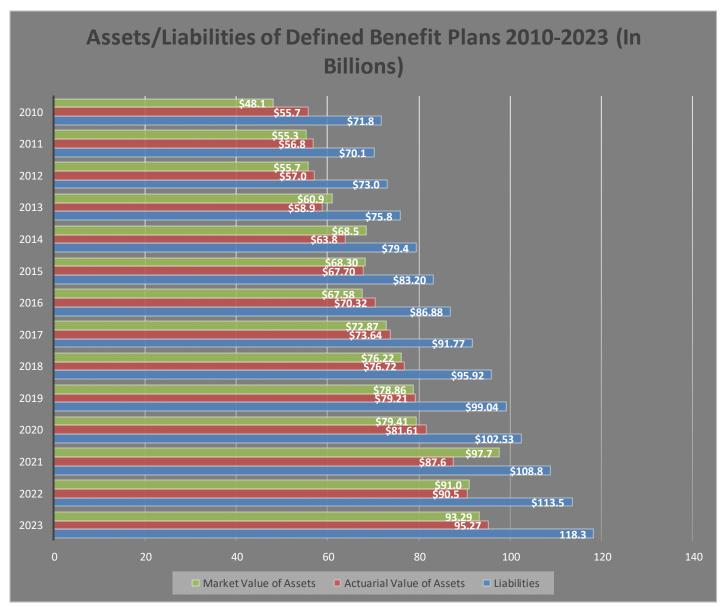
Valuation of Assets: Missouri's defined benefit plans value their assets for funding purposes in one of two ways: market value or actuarial value. First, some plans value their assets at market value, or the true value of assets. Second, some plans use an asset smoothing process where investment gains and losses are recognized over a set period of time to mitigate the effect of investment market fluctuations. This smoothing of investment gains and losses may help to reduce volatility in asset values and the contribution rate. Due to a smoothing method, actuarial values may differ considerably from market values. The chart below lists the number of plans that use a particular asset valuation method. (For purposes of this report section, the two legacy plans are classified as using market value of assets.)



Trend of Assets & Liabilities of Defined Benefit Plans: Because of the long-term nature of most plans, a one-year snapshot is not particularly useful. As such, the JCPER maintains plan data that enables a trend analysis to be produced over a period of years. The chart below shows a recent history of the assets and liabilities of the defined benefit plans, beginning with values in 2008, immediately prior to the financial market downturn of 2008-2009. In addition, this chart shows the decline in asset values experienced in 2008 and 2009 and the amount of time that passed before asset levels recovered to prior levels.

For plan year 2023, actuarial value of assets increased by approximately \$5.22 billion and liabilities increased by approximately \$4.8 billion. Market value of assets increased from plan year 2022 by approximately \$2.19 billion.

This chart also shows the difference between market value of assets and actuarial value of assets and the effectiveness of smoothing to mitigate volatility. For example, market value of assets decreased by approximately \$7.2 billion between plan years 2010 and 2011 in contrast to a decrease in the actuarial value of assets of approximately \$1.1 billion. Conversely, this chart also shows how the smoothing of investment gains may result in slower asset growth when compared to market value; for example, between plan year 2013 and plan year 2014, market value of assets increased by approximately \$7.6 billion whereas actuarial value of assets increased by approximately \$4.9 billion.



Funded Ratio: While many factors must be considered when analyzing a pension plan, one measurement tool is the plan's funded ratio. A funded ratio is a measurement of the plan's assets to liabilities. A plan's funded ratio is calculated in the following manner:



A funded ratio may be calculated using either market value of assets or actuarial value of assets. Missouri statutes use a plan's funded ratio as a benchmark in three situations. First, section 105.685, RSMo requires a pension plan to have a funded ratio of 80%, based on actuarial value of assets, before adopting or implementing an additional benefit increase or cost-of-living adjustment which would increase the plan's actuarial accrued liability.¹ Second, section 105.684 requires any plan with a funded ratio of less than 60% to have the plan's actuary prepare an accelerated contribution schedule.² Third, section 105.683 uses a plan's funded ratio to determine whether a plan is deemed delinquent in contribution payments.³ In addition, the JCPER publishes an annual watch list that uses a funded ratio of less than 70%, based on market value of assets, as the threshold for inclusion. As shown in the chart below, due to some plans using a smoothing method for investment gains and losses, a funded ratio on an actuarial basis may differ considerably from a funded ratio on a market value basis.



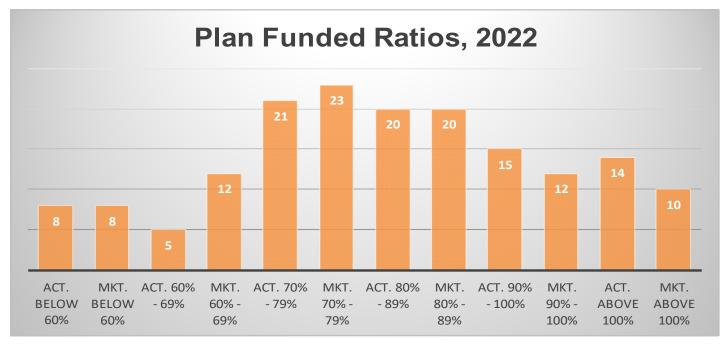
Footnotes:

1. Mo. Ann. Stat. § 105.685 (West 2015).

3. Mo. Ann. Stat. § 105.683 (West 2015).

2. Mo. Ann. Stat. § 105.684 (West 2015).

During 2023, funded ratios shifted dramatically upward (to the right on the graphs). As a comparison, the funded ratios for tracked plans in 2022 is included below. This chart illustrates this dramatic shift in funding ratios from 2022 to 2023 (please note that the above market ratios jumped considerably more than the actuarial values.



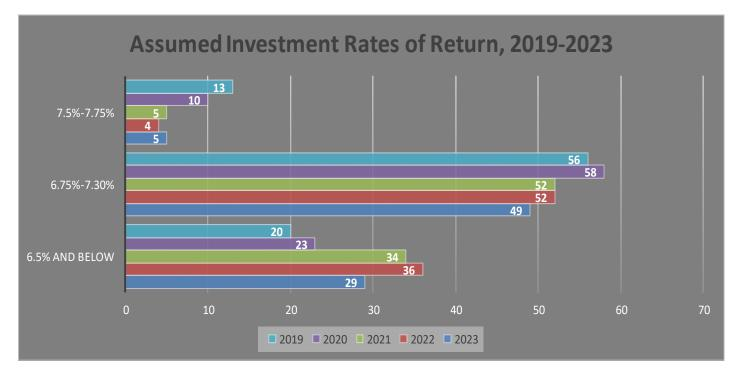
The median funded ratio on an actuarial basis is 84%. The median funded ratio on a market value basis is 81%. The average funded ratio on an actuarial basis is 85.23%. The average funded ratio on a market value basis is 82.50%. When examining Missouri Defined Benefit plans as a whole, the funded ratio in the aggregate is 80.5% on a market value basis compared to 80.0% in 2022. The aggregate funded ratio on an actuarial basis is 79.95% in 2023 comparable to 83.26% in 2022.

Amortization of Unfunded Actuarial Accrued Liability (UAAL): When a pension plan has an actuarial accrued liability figure that exceeds its asset values, an unfunded actuarial accrued liability exists. Depending on the actuarial cost method used by the plan, the UAAL may be amortized over a time period as part of an overall plan to reduce, and eventually eliminate, the UAAL. In recent years, the JCPER has requested that each plan provide information relating to the type of amortization method. Plans reporting to the JCPER use one of three amortization approaches: an open period, a closed period, or a closed period with layers. For example, a plan may amortize its UAAL over a twenty year period. A plan using an open twenty year period would mean that the twenty year amortization period is reset every year to a new twenty year period. For an open policy, the UAAL is generally not expected to be fully amortized. In contrast, a closed period reduces the amortization period by one year annually until the UAAL is fully amortized, similar to a home mortgage. A layered approach uses an initial base of a period of years with each additional year's gains or losses amortized separately over a period of years. For example, a plan might set up an initial base to be amortized over twenty years with each subsequent year's investment gains or losses set up as a separate layer to be amortized over twenty years with each subsequent years.

Ten plans use the Aggregate cost method, under which an amortization period is not established because the cost method does not provide for an unfunded past service liability. Ten plans use an open amortization period. Twenty-one plans use a closed amortization period. Thirty-seven plans use a closed amortization period with additional layers. Other plans are one hundred percent funded and have no unfunded past service liability to amortize.

Investment Rate of Return: With the investment markets boom in the 1990s, many plan investment strategies were modified, and in some cases, plan investment rate of return assumptions were increased accordingly. However, investment markets have changed since the early 2000s, particularly after the financial downturn of 2008-2009. This change has resulted in many plans reevaluating capital market expectations and the reasonableness of their investment rate of return assumptions. In February 2021, the National Association of State Retirement Administrators (NASRA) described how low interest rates and inflation since the economic downturn of 2008-2009 has resulted in lower expectations for returns in most asset classes.⁴ As a result, many plans have reduced their assumptions for investment rate of return. Of 130 plans surveyed nationwide, NASRA found that 78% reduced their assumed rate of return since Fiscal Year 2017. In addition, all but five plans (96%) have reduced their assumed rate of return since fiscal year 2010; NASRA notes that the average assumption of the plans it surveyed had been reduced from 7.53% in fiscal year 2017 to 7.18% in fiscal year 2021. NASRA also describes the difficulty plans are encountering when setting an assumed rate of return because projections are showing lower investment returns in the near-term (five to ten years) versus the long-term (twenty to thirty years). In November 2021, NASRA published information on its website indicating additional plans have adopted schedules to further reduce their assumed rates of return in the future. According to NASRA, the median investment return assumption was 7.0 as of November 2021.

Missouri's plans continue to adjust the assumed rate of return. Since 2009, some pension plan governing boards have decreased the investment rate of return assumption. This trend of decreasing the assumption increased in plan years 2015—2017. Furthermore, by the close of plan year 2016, no Missouri plan was using an 8% investment rate of return assumption. In plan year 2020, at least eight Missouri plans lowered the assumed rate of return. In plan year 2023, the investment rate of return assumption used by Missouri plans ranged from 3.5% to 7.75%. The median is 7%. The average is 6.59%. This chart shows the distribution of investment rate of return assumptions from plan year 2019 through plan year 2023. Please note that the values on the Y axis are ranges of numbers and do not denote an increase from the lower value to the higher value. This trend may continue.

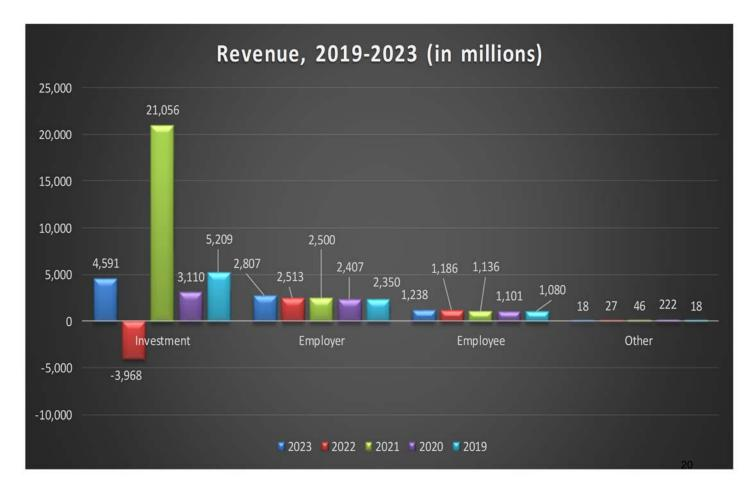


4 National Association of State Retirement Administrators, Issue Brief, "NASRA Issue Brief: Public Pension Plan Investment Return Assumption," February 2021, <u>https://www.nasra.org/files/Issue%20Briefs/</u> NASRAInvReturnAssumptBrief.pdf See also: https://www.nasra.org/content.asp?admin=Y&contentid=226 **Mortality Tables**: In 2019, the Society of Actuaries released the Pub-2010 Public Retirement Plans mortality tables. Pub-2010 is the first set of mortality tables based exclusively on public sector data. Furthermore, the Society prepared sets of the table specific to three job categories: teachers, public safety, and general employees. At least forty-six Missouri public employee retirement systems have adopted Pub-2010 tables. Numerous plans also updated their base mortality table to the most recent projection scale.

Contribution Rates: Public pension plans serve many purposes, which may include recruiting and retaining quality employees, being a part of a comprehensive compensation package, ensuring a dynamic and changing workforce, and facilitating retirement security. Inherently, the payment of benefits earned by membership is the primary obligation and purpose of a public pension plan. A plan's ability to meet this obligation is necessarily correlated to receiving plan revenues and adhering to the previously noted pension funding equation. Plan revenues are comprised of employer/employee contributions and investment returns.

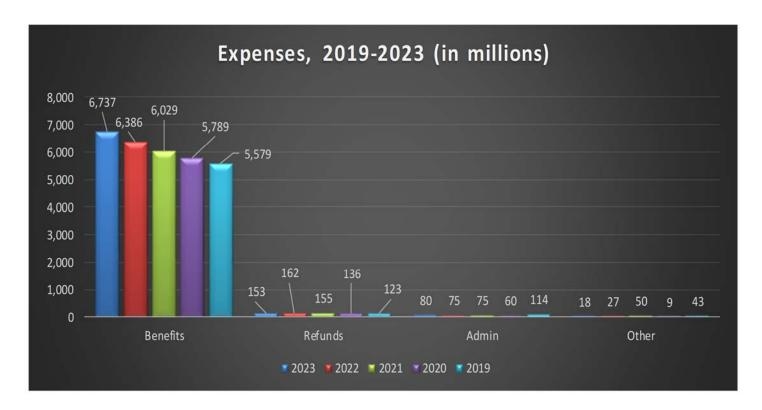
The investment market environment of the last decade has resulted in higher recommended contribution levels. In addition, as plan governing boards have modified plan assumptions in an effort to reflect the changing demographic and financial experience, plan contribution rates have been affected. Although public pension plans are viewed as long-term entities due to the perpetual nature of government, the necessity to meet annual budgetary requirements with increased plan contribution rates may be challenging for plan sponsors. In October 2009, the Government Finance Officers Association (GFOA) recommended that government employers contribute the full annual required contribution to assist in pension plan sustainability.

Revenues



Plan year 2023 aggregate employer contributions increased to approximately \$2.8 billion, an increase of

approximately \$30 million from plan year 2022's aggregate employer contributions of approximately \$2.51 billion. Aggregate employee contributions in plan year 2023 were approximately \$1.24 billion, an increase of approximately \$52 million from 2022's \$1.18 billion. Investment income was approximately \$4.59 billion, a increase from 2022's investment income of approximately \$8.56 billion. This increase, relative to plan year 2023, reflects the difficult environment in 2022 due to the investment market decline in the 3rd and 4th quarter of 2022 and 1st and 2nd quarter of 2023. Plans with a plan year end date of April 1, May 1, or June 30 had less time for their investments to recover, which resulted in lower investment returns and less investment income for those particular plans.



Expenses: Expenses in plan year 2023 increased from plan year 2022 with benefit payments increasing by approximately \$351 million from approximately \$6.38 billion in 2022 to approximately \$6.7 billion in 2023. Refunds of employee contributions decreased to \$153 million from \$162 million. Both administrative expenses and other expenses decreased.

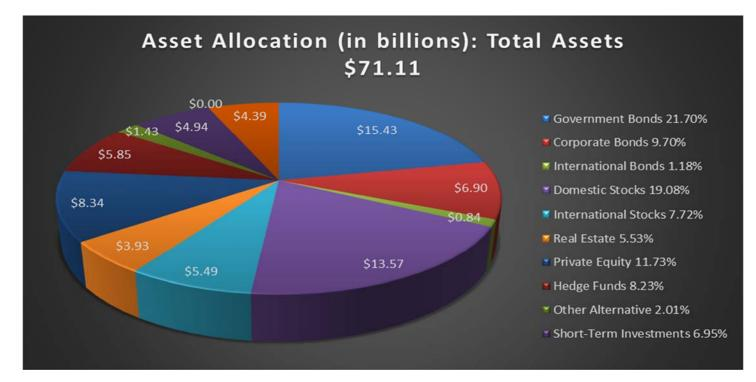
Investments & Asset Allocation

Statutory Investment Requirements: Chapter 105 of the Revised Statutes of Missouri governs Missouri's public pension plans, including provisions relating to plan investments and pension plan boards of trustees fiduciary responsibilities. Specifically, section 105.688 mandates the use of the Prudent Person Rule, which requires plan investment fiduciaries to "discharge his or her duties in the interest of the participants in the system and their beneficiaries and shall...act with the same care, skill, prudence, and diligence under the circumstances then prevailing that a prudent person acting in a similar capacity and familiar with those matters would use in the conduct of a similar enterprise with similar aims..."⁵ In addition, this statute further requires plan investment fiduciaries to make "...investments for the purposes of providing benefits to participants and participants' beneficiaries, and of defraying reasonable expenses of investing the assets of the system..."⁶

- 5 Mo. Ann. Stat. § 105.688 (West 2015).
- 6 Mo. Ann. Stat. § 105.688 (West 2015).

Given that investment income is one of two sources of income in the pension funding equation, it is critical that fiduciaries develop and review investment policies, strategies, and asset allocation. Each plan board of trustees sets an investment policy based on the fiduciary standards previously mentioned.

Asset Allocation: Section 105.688 also requires that plan fiduciaries give appropriate consideration to the diversification of the investments of the system. The chart below shows aggregate plan year 2023 asset allocation used by Missouri's PERS. The level of diversification and variety of asset classes often varies based on the size of the PERS; the larger PERS have opportunities to invest in alternative asset classes such as private equity, hedge funds, and commodities unlike smaller PERS. Smaller PERS are more likely to invest in mutual funds or exchange traded funds. Plan members in DC plans may have options to self-direct their investments with options such as mutual funds, target date funds, or stable value funds.



This is the third year that target date retirement funds have been included as a separate category in the JCPER annual survey and report. Used as investment options in some defined contribution plans, target date funds contain a mixture of equities and fixed income holdings based on an individual's retirement date that adjusts the asset allocation based on risk the closer the individual is to retirement. The "Other" category includes some plan investments that do not fit under one of the other categories. Examples include mutual funds that contain exposure to more than one asset class, such as fixed income funds that include government and corporate bonds. The "Other Alternative" category may include commodities, timber, and infrastructure investments.

The total amount of assets identified in the asset allocation chart does not necessarily equal the aggregate market value of assets at the end of plan year 2023 due to different portfolio structures and investments.

Pension Reforms

Based on data analyzed from a survey of approximately 246 state and local government retirement plans between 2009 and 2014, the Center for State & Local Government Excellence found that 74% of state plans and 57% of large local plans have adopted pension reforms to address rising costs. In addition, a December 2018 report from NASRA found that the events of the economic recession of 2007-2009 resulted in nearly all states pursuing some form of pension reform. The NASRA report indicated that the number of changes was unprecedented and due to different state pension structures, budgets, costs, and legal frameworks, no single change or reform could apply to each situation. On the whole, the majority of pension reforms have included requiring greater employee contributions, reductions in cost of living adjustments, increasing employee age and service requirements, and in some cases, decreasing benefits. Additionally, some states increased the vesting requirement from five years to ten years. Missouri is no exception. Since 2009, at least thirty-two Missouri defined benefit plans have implemented structural changes in an effort to address cost containment concerns. Examples include reducing a benefit multiplier, reducing or eliminating a COLA, increasing employee contributions, increasing age and service requirements, and reducing the amount of employee contributions refunded upon retirement. Some plan sponsors have enacted a new benefit tier for employees hired on or after a certain date, often including some of the previously mentioned changes. Other plan sponsors have closed or frozen a defined benefit plan and either established a new defined contribution plan or joined Missouri LAGERS.

SECURE Act 2.0

As 2022 closed out, Congress passed a major retirement bill referred to as the SECURE Act 2.0. After the House and Senate passed their own versions of this legislation, a consolidated bill was tacked on to the end -of-year omnibus appropriations bill, which eventually passed in Congress and received the president's signature. The SECURE Act 2.0 is found on pp. 2046-2404 of the <u>omnibus bill</u> (PDF).

This is the second bill of reforms to enhance retirement plans for Americans, the first passing in 2019, the first Setting Every Community Up for Retirement Enhancement Act. The SECURE Act of 2019 contained several retirement account enhancements including:

- Makes it easier for small businesses to set up 401(k)s by increasing the cap under which they can automatically enroll workers in "safe harbor" retirement plans from 10% of wages to 15%.
- Provides a maximum tax credit of \$500 per year to employers who create a 401(k) or SIMPLE IRA plan with automatic enrollment.
- Enables businesses to sign up part-time employees (1,000 hours in a year or three consecutive years of 500 hours).
- Encourages plan sponsors to include annuities as an option in workplace plans by reducing their liability if the insurer cannot meet its financial obligations.
- Pushes back the age at which retirement plan participants need to take required minimum distributions (RMDs) from 70½ to 72.
- Allows use of 529 accounts for qualified student loan repayments (up to \$10,000 annually).
- Permits penalty-free withdrawals of \$5,000 from 401(k) accounts to defray the costs of having or adopting a child.
- Encourages employers to include more annuities in 401(k) plans by removing their fear of legal liability if the annuity provider fails to provide, and also not requiring them to choose the lowest-cost plan. (Investopedia, <u>https://www.investopedia.com/what-is-secure-act-how-affect-retirement-4692743</u>)

The SECURE Act 2.0 provides many additional features while modifying others:

- Makes the requirement for direct payment by a retirement system under the HELPS healthcare exclusion for retired first responders optional instead of mandatory (beginning p. 2283 of the bill);
- Excludes from income certain disability payments to retired first responders (p. 2243);
- Modifies the exemption from the early withdrawal penalty for first responders from "age 50" to "age 50 or 25 years of service under the plan, whichever is earlier"; and
- Extends the exemption from the early withdrawal penalty to include private sector firefighters and certain state and local corrections employees.
- Increases the age trigger for Required Minimum Distributions from defined benefit and defined contribution plans; (p. 2085 of the text);
- Increases the annual limits on catch-up contributions to \$10,000 for those age 60, 61, 62, and 63 for 457 (b), 403(b), and 401(k) plans beginning in 2025 (p. 2087);
- Permits employer matching contributions on account of student loan payments for 457(b), 403(b), and 401(k) plans (p. 2089);
- Provides flexibility for plan fiduciaries when seeking to recoup inadvertent retirement plan overpayments (p. 2213);
- Eliminates the first day-of-the-month rule for 457(b) plans to provide more flexibility for participants to make changes in elective deferral amounts (p. 2236); and
- Requires the Roth method (contributions must be made with after-tax dollars) for catch-up contributions for those who earned more than \$145,000 from the employer sponsoring the retirement plan (p. 2368). (NCPERS, 1/2023)

There are also special features for public safety employees:

- Makes the requirement for direct payment by a retirement system under the HELPS healthcare exclusion for retired first responders optional instead of mandatory (beginning p. 2283 of the bill);
- Excludes from income certain disability payments to retired first responders (p. 2243);
- Modifies the exemption from the early withdrawal penalty for first responders from "age 50" to "age 50 or 25 years of service under the plan, whichever is earlier"; and
- Extends the exemption from the early withdrawal penalty to include private sector firefighters and certain state and local corrections employees. (NCPERS, 1/2023)

State Issues

ENVIRONMENTAL, SOCIAL, AND GOVERNANCE INVESTING

The acronym ESG has become a financial industry buzzword and an increasingly prevalent way of investing for institutions and individuals. It has become an increasingly scrutinized practice in state legislatures as well as the federal government.

Environmental, social, and governance investing has an appeal for a certain sector of society, especially the millennial generation in which about 30% consider this type of investing to be important. As the millennial presence has grown within the investment society, so has attention to ESG. Today, there are several indices providing ESG scores as guides, but they lack consistency. Among the companies providing ESG scores (about 160, all subjective), MSCI, an outgrowth of Morgan Stanley, is widely circulated and followed, the closest to a standard that the industry has available.

The MSCI rating system for ESG resembles a bond rating format: a company may hold anywhere from a triple-A rating down to a triple C. The various categories are broke down and then aggregated for the final rating. A sample of the category breakdowns are as follows:

ENVIRONMENTAL	SOCIAL	GOVERNANCE
Carbon	Human capital	Ethics
Renewable	Labor standards	Corruption
Water stress		Board statistics

These categories are weighted and placed into a final tally that produces the performance rating. Although environmental is listed first, surprisingly it is not the most weighted category overall. Corporate behavior, structure of boards, and employment practices carry far more impact than carbon emission reduction practices. In fact, data protection has more impact than carbon emissions policy and has resulted in down-grades for Facebook and Equifax. Some ratings firms allow self-reporting which, of course, brings quality into question. Data quality may also be affected by numerous types of bias, source diversity, and frequency of reporting.

As might be expected, these disparities in reporting have opened the door for increased regulation. The Securities and Exchange Commission is breaking with history and offering to provide ESG reporting as policy rather than a performance measure. The proposal offers uniformity in reporting and emphasizes climate impact over the social categories now being stressed.

Prices can be impacted by ESG ratings. As a relatively new measure, impacts can only be evaluated as short-term at this time. Long-term impacts have not yet been developed.

In the current Missouri legislative session, four bills, three Senate and two House, prohibit use of ESG as a primary criteria for investment, whether positive or negative in bias.

State Legislation:

In the 2024 Missouri legislative session, one bill passed to become law (SB 727) and several bills passed both chambers impacting pension funds. These bills were:

Plan modification bills (2024)

SB 727 – Modifies provisions of members of PSRS and PEERS working after retirement.

Miscellaneous (2023)

SB 736 – Modifies financial transaction requirements to certain public and private business transactions. Sets minimum annual compensation for sheriff's deputies. Ensures additional pay to county coroners, if and when assuming the responsibilities of a sheriff. Set standard pay for public administrators, who have begun term after 01/01/2024. This bill will affect the pay out of defined benefit plans by affecting, final salary as determined at the time of retirement or final salary at the end of service. County control of salary for county official with assessed valuation factor in excess of three hundred million dollars. ***SB 1363 was added***

SB 898 – Currently, the governing bodies of the employers of the system elect three trustees to the Board of the Missouri Local Government Employees' Retirement System ("LAGERS"). Beginning on January 1, 2025, this act provides that the employer trustee with a term ending December 31, 2024, shall thereafter be replaced by a person elected by the retired members of the system. Additionally, this act repeals the requirements on the annual meetings and elections of delegates. Furthermore, this act states that the elections of the trustees shall be arranged for and managed and conducted by the Board. Finally, this act provides that only four trustees shall constitute a quorum of the Board, instead of four trustees consisting of at least two member trustees and two employer trustees.

SB 1363 – Sets minimum annual compensation for sheriff's deputies. Ensures additional pay to county coroners, if and when assuming the responsibilities of a sheriff. Set standard pay for public administrators, who have begun term after 01/01/2024. This bill will affect the pay out of defined benefit plans by affecting, final salary as determined at the time of retirement or final salary at the end of service. County control of salary for county official with assessed valuation factor in excess of three hundred million dollars.

SJR 71 - Provides for the levying of certain costs and fees to support the salaries and benefits of sheriffs, prosecuting attorneys, and circuit attorneys.

HB 1481 - Ensures benefits to members when the Board of Police Commissioners assumes control of the plan.

HB 1564 - Changes pay structure of County offices, doing away with the pay schedule. Modifies provisions governing the compensation of county sheriffs in counties of the third classification.

HB 2064 - Modifies provisions relating to MOSERS and Judges members.

HB 2065 - A county that has established a land bank agency my collect a fee for the collection of delinquent and back taxes in an amount up to 5% of all sums collected, which fees must be paid to the land bank agency (Section 140.988). Provides a funding mechanism for County Employee Retirement Systems.

Actuarial Standard of Practice 51

In September 2017, the Actuarial Standards Board released a finalized version of ASOP 51 (Actuarial Standard of Practice) titled "Assessment and Disclosure of Risk Associated with Measuring Pension Obligations and Determining Plan Contributions."⁹ ASOP 51 is binding on credentialed actuaries in the United States. It became effective for actuarial work product with a measurement date on or after November 1, 2018. The ASB developed ASOP 51 to help plan sponsors better understand and manage risk. ASOP 51 requires actuaries to identify risks that, in professional judgment, may reasonably be anticipated to affect the plan's future financial status. The ASOP lists examples of risks that include, but are not limited to, investment risk, asset/liability mismatch risk, interest rate risk, demographic risks, and contribution risk. In addition, actuaries are encouraged to calculate and disclose maturity measures as ratios, such as market value of assets to payroll, retired member liabilities to total plan liabilities, and duration of liabilities. As a result, those actuarial valuations with measurement dates of November 1, 2018 and later that were submitted to the JCPER for plan year 2018 contain ASOP 51 risk measure analysis. This risk analysis provides additional information that is helpful to the JCPER as it performs its statutory study and analysis duty.

Continued Implementation of House Bill 1443 (2016)

Calendar years 2017—2020 saw the implementation of House Bill 1443 (2016), which permits the LAGERS board of trustees to enter into an agreement with the board of trustees of a LAGERS-member political subdivision for LAGERS to assume the duties and responsibilities of operating a prior closed or frozen pension plan. In calendar year 2017, LAGERS assumed the operation of both Jefferson City Firemen's Retirement System and Jennings Police & Firemen's Retirement Fund. Both plans had been closed to new entrants for a number of years; plan sponsors had previously testified in legislative committee in favor of the legislation. On January 1, 2019, Antonia Fire Protection District transferred its frozen defined benefit plan to LAGERS under this provision of law. In June 2019, the City of Sedalia transferred its Police Retirement Fund to LAGERS. Plan sponsors continue to contact LAGERS and may consider transferring a prior closed or frozen pension plan to LAGERS.

Conclusion

Challenges for public pension plans and state and local governments continue to exist, and the mission of the JCPER has never been more important. The existence of the JCPER was a direct response to the very public concerns of the stability of public pension plans in the early 1980s. Established in 1983, the JCPER continues to serve as the centralized reporting entity for Missouri's public pension plans. In light of the continued response to public plan experience, it is essential that the General Assembly insist on proper disclosure to ensure transparency of plan information in an effort to promote retirement stability for Missouri state and local public employees.



DEFINED BENEFIT PLANS

Data included in this appendix reflects PERS information from plan year 2023 This page intentionally left blank

AFFTON FIRE PROTECTION DISTRICT RETIREMENT PLAN

MEMBERSHIP:

Active: 37 Inactive: 34

CONTRIBUTIONS:

Employer: \$1,030,197 Employee: \$300,333

BENEFITS:

Normal Retirement Formula: 1.7333% of compensation x years of creditable service Maximum 30 years of service Temporary Benefit: Supplemental Benefit: \$500 monthly to Medicare eligiblity

Normal Retirement Eligibility:

Age 60 with 5 years of service Administrative assistants, secretaries or office managers. Age is 65 with 5 years of service

Social Security Coverage: Yes

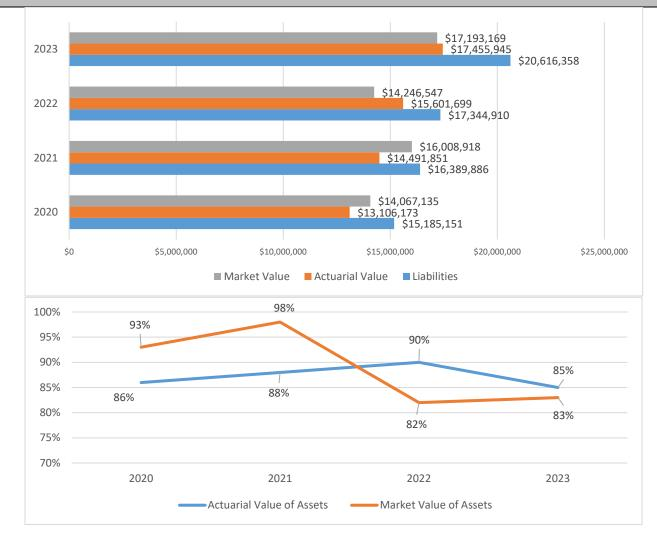
Valuation of Assets: 5 Years

Mortality Table: PubS-2010 with Generational Improvements Scale MP-21

Vesting: Partial 3 years / Full 7 years

COLA: No COLA

ACTUARIAL ASSUMPTIONS: Interest: 6.5% Salary: 2.5-6.5%



ARNOLD POLICE PENSION PLAN

MEMBERSHIP:

Active: 57 Inactive: 22

CONTRIBUTIONS: Employee: \$837,334 Employee: \$368,775

BENEFITS:

Normal Retirement Formula: 2.5% of compensation x years of creditable service Maximum: 75% of compensation

> **Normal Retirement Eligibility:** Age 55 with 5 years of service

Social Security Coverage: Yes

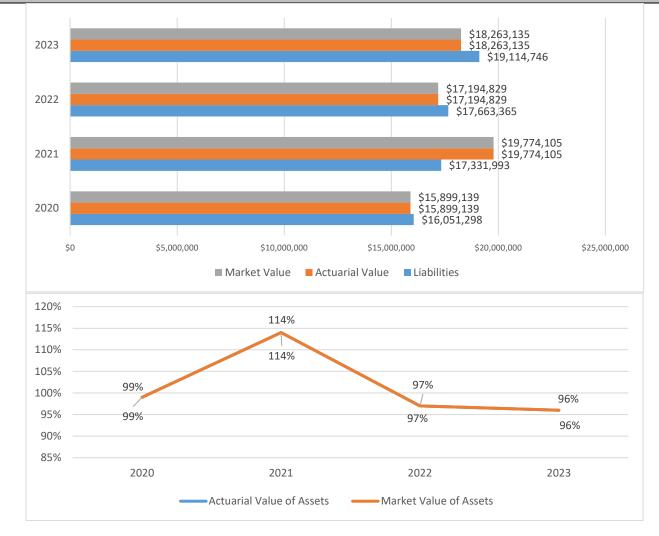
Valuation of Assets: Market Value

Mortality Table: Pub-2010 Safety Mortality Table with Scale MP-2021 generational

Vesting: Full 5 years

COLA: No COLA

ACTUARIAL ASSUMPTIONS: Interest: 6% Salary: 4.5%



BERKELEY POLICE & FIRE PENSION FUND

MEMBERSHIP:

Active: 54 Inactive: 60

CONTRIBUTIONS:

Employer: \$709,534 Employee: \$211,631

BENEFITS:

Normal Retirement Formula:

For Members with 20 years of service 2.5% of compensation for first 20 years of service + 1% for next 5 years of service Maximum: 55% of compensation

For Members with less than 20 years of service 2.5% of compensation for service earned before 01/01/17 + 2% of compensation for service earned after 12/31/16 Maximum: 55% of compensation

> Normal Retirement Eligibility: Age 55 with 10 years of service

Social Security Coverage: Yes

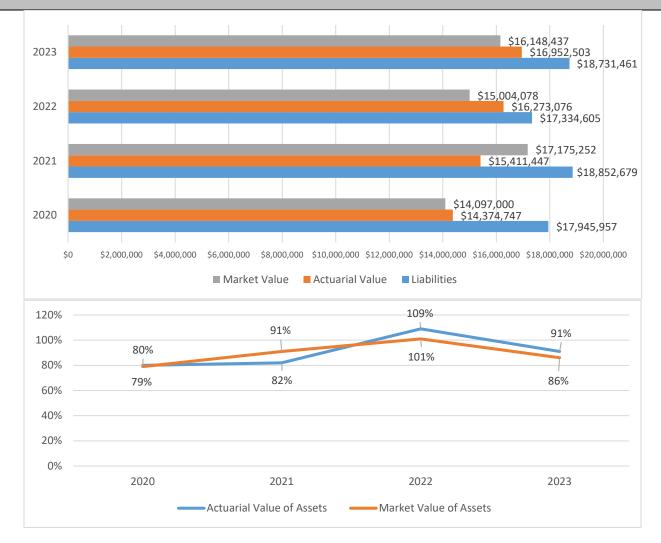
Valuation of Assets: 5 Years

Mortality Table: RP-2000 with generational projection using Scale AA

Vesting: 10 years

COLA: No COLA

ACTUARIAL ASSUMPTIONS: Interest: 7% Salary: 4%



BI-STATE DEVELOPMENT AGENCY DIVISION 788, A.T.U.

MEMBERSHIP:

Active: 1,006 Inactive: 1,643

CONTRIBUTIONS:

Employer: \$8,156,495 Employee: \$3,271,523

BENEFITS:

Normal Retirement Formula:

Monthly benefit \$40 x years of Credited Service for those retiring with less than 25 years of Credited Service Monthly benefit of \$55 x years of Credited Service for those retiring with 25 or more years of Credited Service

Normal Retirement Eligibility:

Age 65 Age 55 with 20 years of service 25 years of service

Social Security Coverage: Yes

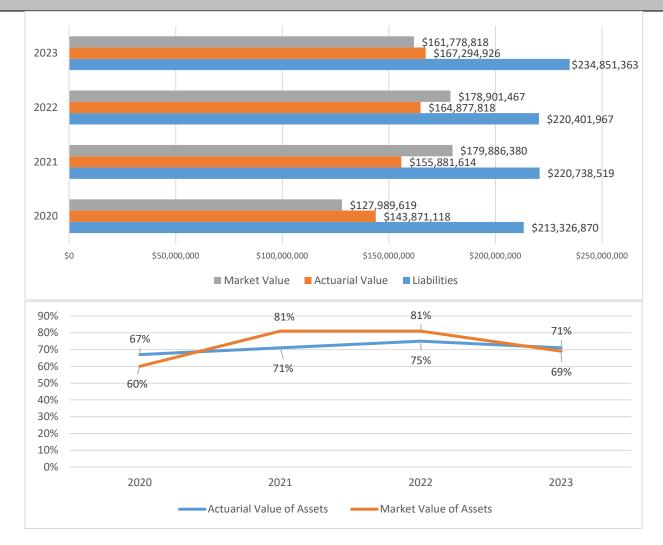
Valuation of Assets: 5 Years

Mortality Table: Pub-2010 General Below-Median Amt-Wtd tables with generational projection based on Scale MP-2021

Vesting: 10 years

COLA: Ad Hoc:

ACTUARIAL ASSUMPTIONS: Interest: 6.5% Salary: N/A



BI-STATE DEVELOPMENT AGENCY LOCAL 2 I.B.E.W.

MEMBERSHIP:

Active: 27 Inactive: 43

CONTRIBUTIONS: Employer: \$224,084 Employee: \$65,752

BENEFITS: Normal Retirement Formula: Monthly benefit: \$60 x years of credited service

> Normal Retirement Eligibility: 25 years of service Age 60 with 10 years of service

Social Security Coverage: Yes

Valuation of Assets: 5 Years

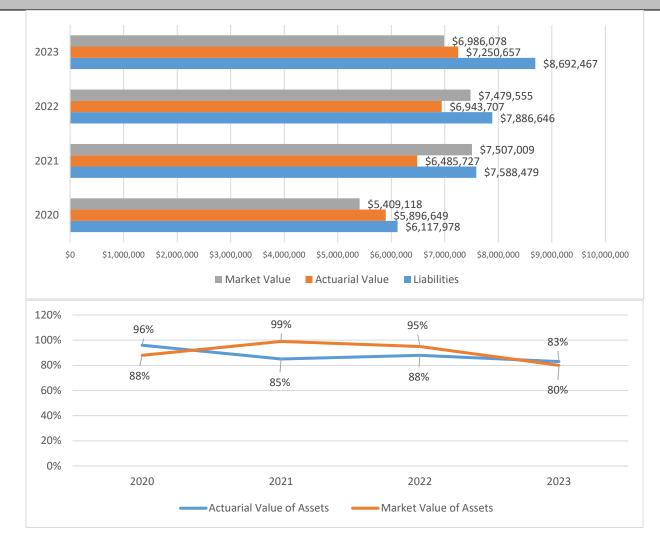
Mortality Table: Pub-2010 General Amount-Weighted tables with generational projection based on Scale MP-2021

Vesting: 10 years

COLA: Ad Hoc:

ACTUARIAL ASSUMPTIONS: Interest: 6% Salary: N/A

Plan closed 1/1/14



BI-STATE SALARIED EMPLOYEES

MEMBERSHIP:

Active: 122 Inactive: 609

CONTRIBUTIONS:

Employer: \$4,000,000 Employee: \$282,189

BENEFITS:

Normal Retirement Formula: 1.5% of compensation x years of creditable service

> **Normal Retirement Eligibility:** Age 60 with 5 years of service

Social Security Coverage: Yes

Valuation of Assets: 5 Years

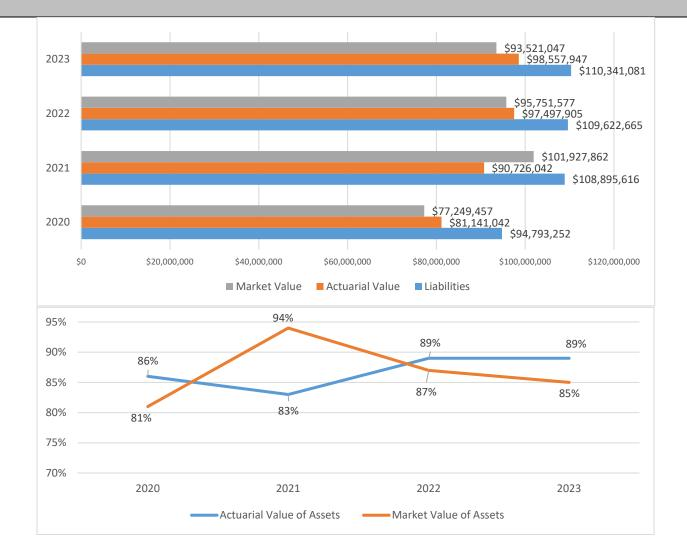
Mortality Table: Pub-2010 General Amount-Weighted tables with generational projection based on Scale MP-2021

Vesting: 5 years

COLA: No COLA

ACTUARIAL ASSUMPTIONS: Interest: 6% Salary: 4.5

Plan closed to new participants effective 7/1/13



BLACK JACK FIRE PROTECTION DISTRICT RETIREMENT PLAN

MEMBERSHIP:

Active: 36 Inactive: 26

CONTRIBUTIONS:

Employer: \$2,248,333 Employee: Non-contributory

BENEFITS:

Normal Retirement Formula: Uniformed Employees: \$216 x years of credited service Non-uniform Employees: \$161 X years of credited services Temporary supplemental benefits payable until age 62 and 65 for a closed group of retirees

Normal Retirement Eligibility:

The earlier of age 60 or 30 years of service

Social Security Coverage: Yes

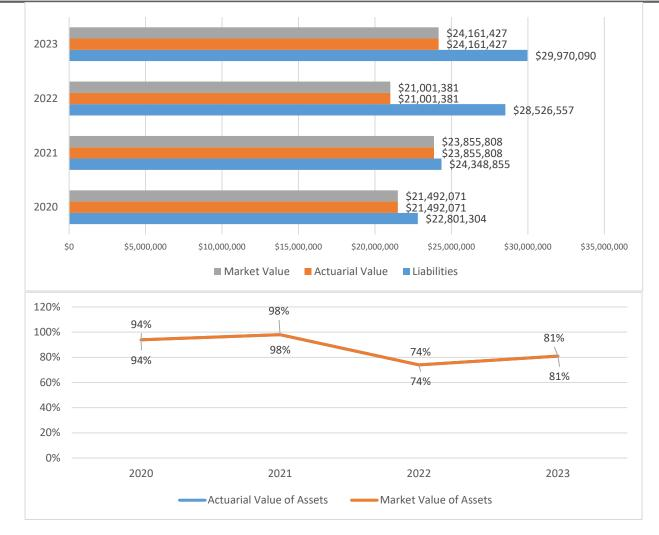
Valuation of Assets: Market Value

Mortality Table: PRI-2012 Blue Collar Mortality Table projected generationally with Scale MP-2021

Vesting: 5 years

COLA: No COLA

ACTUARIAL ASSUMPTIONS: Interest: 7% Salary: 4.5%



BOTHWELL REGIONAL HEALTH CENTER RETIREMENT PLAN

MEMBERSHIP:

Active: 138 Inactive: 560

CONTRIBUTIONS:

Employer: \$1,538,536 Employee: Non-contributory

BENEFITS:

Normal Retirement Formula: 1.2% of compensation x years of creditable service 1.35% for service prior to 10/01/98

Normal Retirement Eligibility:

Age 65 with 5 years of service Rule of 85 with the age of 55

Social Security Coverage: Yes

Valuation of Assets: 5 Years

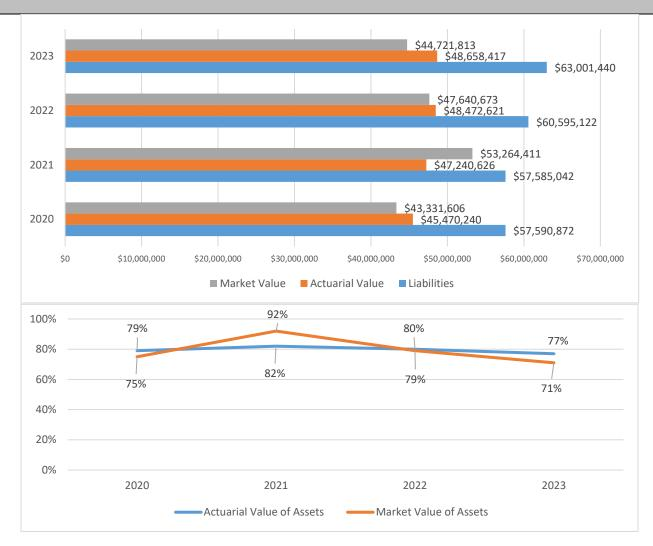
Mortality Table: PubG-2010 projected generationally with scale MP-2021

Vesting: 5 years

COLA: No COLA

ACTUARIAL ASSUMPTIONS: Interest: 7.5% Salary: 3%

June 2006: Plan closed to employees hired after 5/31/06. Defined contributions plan for new employees. See corresponding information in Defined Contribution section. Lump sum option.



BRENTWOOD POLICE & FIREMEN'S RETIREMENT FUND

MEMBERSHIP:

Active: 53 Inactive: 55

CONTRIBUTIONS:

Employer: \$1,275,438 Employee: \$277,905

BENEFITS:

Normal Retirement Formula: 3.5% of compensation for first 20 years of service + 1% for next 10 years of service

> Normal Retirement Eligibility: Age 55 with 10 years of service

> Social Security Coverage: No

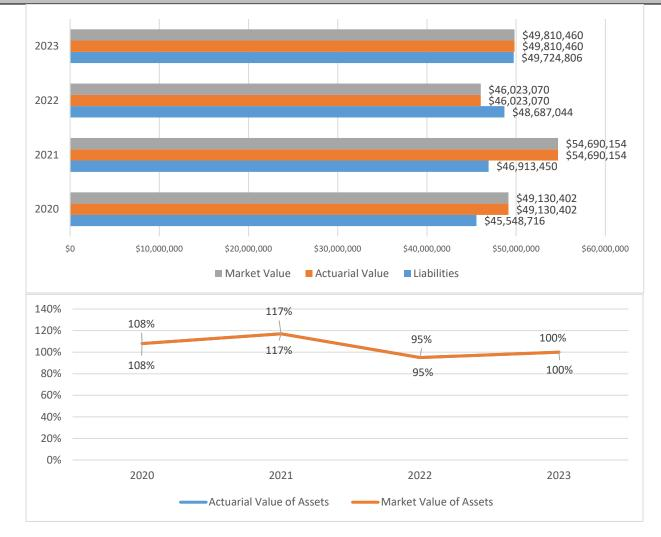
Valuation of Assets: Market Value

Mortality Table: PRI-2012 Employee Table projected generationally with scale MP-2021

Vesting: 10 years

COLA: Annual Amount Maximum: 2% Cap Total Max: 20%

ACTUARIAL ASSUMPTIONS: Interest: 7% Salary: 4.5%



BRIDGETON EMPLOYEES RETIREMENT PLAN

MEMBERSHIP:

Active: 46 Inactive: 186

CONTRIBUTIONS:

Employer: \$1,019,000 Employee: Non-contributory

BENEFITS:

Normal Retirement Formula: 2% of compensation x years of creditable service

Normal Retirement Eligibility: Age 60 with 5 years of service

Social Security Coverage: Yes

Valuation of Assets: 3 Years

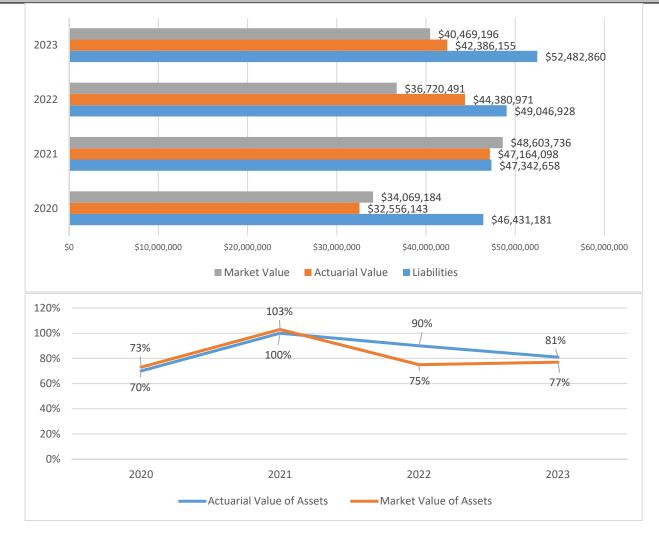
Mortality Table: PubG-2010 for general & PubS-2010 for safety employees, generational projection with scale MP-2021

Vesting: 5 years

COLA: No COLA

ACTUARIAL ASSUMPTIONS: Interest: 7.25% Salary: 3.5%

Plan frozen to new entrants effective January 1, 2012. The City joined LAGERS effective 3/1/21.



CARTHAGE POLICEMEN'S & FIREMEN'S PENSION PLAN

MEMBERSHIP:

Active: 59 Inactive: 66

CONTRIBUTIONS:

Employer: \$602,670 Employee: Non-contributory

BENEFITS:

Normal Retirement Formula: 2.5% of compensation for first 20 years of service + 1% for next 15 years of service

> Normal Retirement Eligibility: Age 55 with 10 years of service

Social Security Coverage: Yes

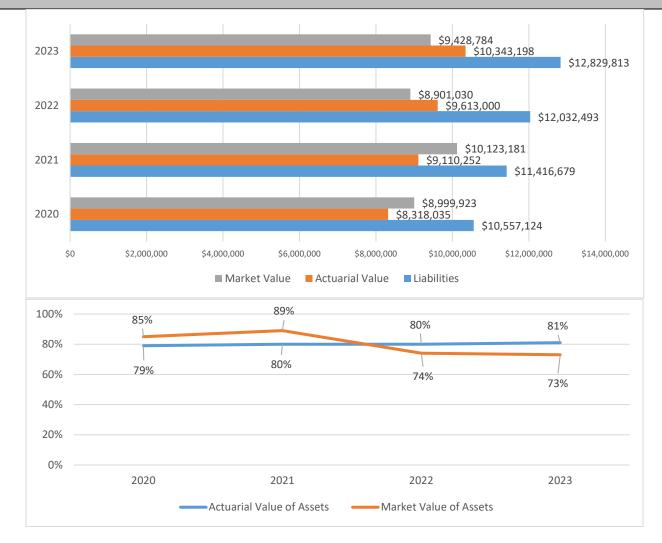
Valuation of Assets: 5 Years

Mortality Table: PubS-2010 Generational Scale MP-2021

Vesting: Partial 5 years / Full 10 years

COLA: No COLA

ACTUARIAL ASSUMPTIONS: Interest: 7% Salary: 4.25%



CENTRAL COUNTY FIRE & RESCUE PENSION PLAN

MEMBERSHIP:

Active: 87 Inactive: 21

CONTRIBUTIONS:

Employer: \$2,625,000 Employee: Non-contributory

BENEFITS:

Normal Retirement Formula:

2% of compensation x years of service. Maximum: 30 years of service or the actuarial equivalent of DC plan balance as of 12/31/19 plus interest thereafter at 5% per year until retirement benefit commences reduced by any payments awarded after 7/2/2019 pursuant to a qualified domestic relations order.or the actuarial equivalent of DC plan balance as of 12/31/19 plus interest. See valuation page 25.

Normal Retirement Eligibility:

Age 60

Age 55 with 10 years of service

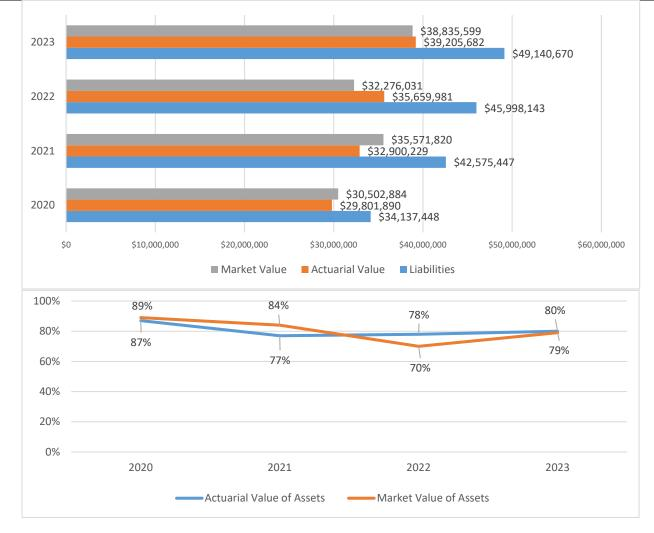
Social Security Coverage: Yes

Valuation of Assets: 5 Years, limited to withing 20% of current market value

Mortality Table: PubS-2010 with generational improvements from 2010 based on improvement scale MP-21

Vesting: Partial 5 years/ Full 10 years

COLA: ACTUARIAL ASSUMPTIONS: Interest: 6.75% Salary: 4%



CLAYTON NON-UNIFORMED EMPLOYEE PENSION PLAN

MEMBERSHIP:

Active: 87 Inactive: 138

CONTRIBUTIONS:

Employer: \$505,165 Employee: \$181,027

BENEFITS:

Normal Retirement Formula: 1.5% of compensation x years of creditable service

> **Normal Retirement Eligibility:** Age 60 with 5 years of service

Social Security Coverage: Yes

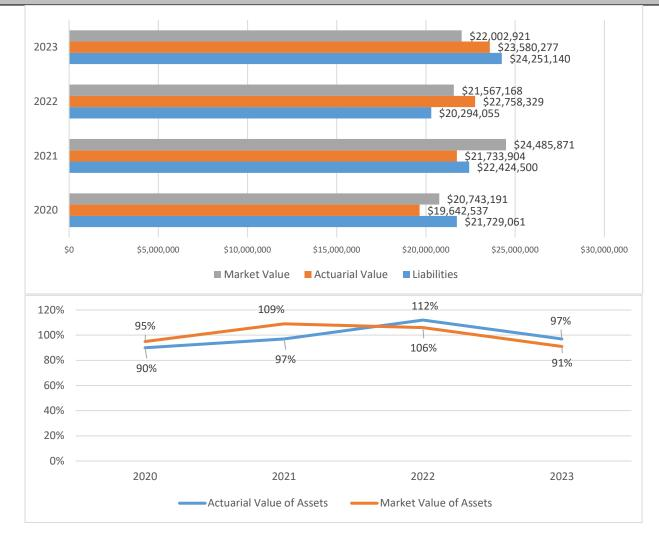
Valuation of Assets: 3 Years with 20% adj to mkt

Mortality Table: PubG-2010 amount-weighted, projected generationally with scale MP-2021

Vesting: 5 years

COLA: Annual Amount Maximum: 2%

ACTUARIAL ASSUMPTIONS: Interest: 7% Salary: 4%



CLAYTON UNIFORMED EMPLOYEES PENSION PLAN

MEMBERSHIP:

Active: 89 Inactive: 93

CONTRIBUTIONS:

Employer: \$974,481 Employee: \$367,619

BENEFITS:

Normal Retirement Formula: 2% of compensation x years of creditable service Maximum: 60% of compensation

Normal Retirement Eligibility:

Age 55 with 10 years of service Age 50 with 25 years of service Age 65 with 5 years of service

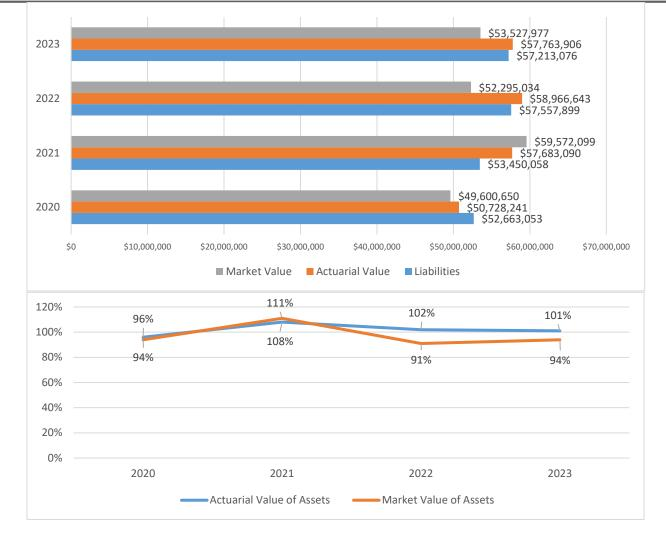
Social Security Coverage: Yes

Valuation of Assets: 3 Years

Mortality Table: PubS-2010 Mortality Table Amount-Weighted, projected generationally with MP-2021 Scale

Vesting: 10 years COLA: Annual Amount Maximum: 2%

ACTUARIAL ASSUMPTIONS: Interest: 6.75% Salary: 3.5%



COLUMBIA FIREMEN'S RETIREMENT PLAN

MEMBERSHIP:

Active: 155 Inactive: 188

CONTRIBUTIONS:

Employer: \$8,101,354 Employee: \$1,155,868

BENEFITS:

Normal Retirement Formula: 3.5% of compensation for first 20 years of service + 2% for next 5 years of service Maximum: 80% of compensation Tiuer 2 (Hired on/after 10/1/12): Age 2.5% of compensation x years of service No maximum Benefit

Normal Retirement Eligibility:

Tier 1: Age 65 or 20 years of service Tier 2 (Hired on/after 10/1/12): Age 55 with 1 year of service. Rule of 80.

Social Security Coverage: No

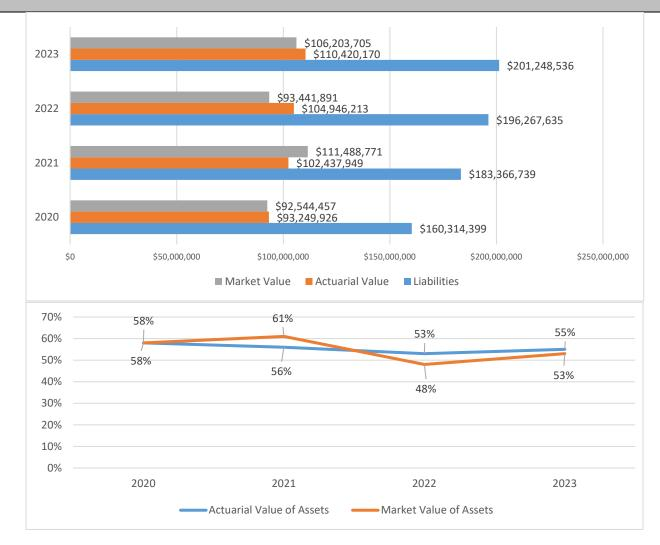
Valuation of Assets: 4 Years

Mortality Table: PubG - 2010, MP-2020 Scale

Vesting: 1 year

COLA: Annual Amount Minimum: 2%

ACTUARIAL ASSUMPTIONS: Interest: 6.25% Salary: 2.75%



COLUMBIA POLICE RETIREMENT PLAN

MEMBERSHIP:

Active: 134 Inactive: 252

CONTRIBUTIONS:

Employer: \$4,999,944 Employee: \$435,642

BENEFITS:

Normal Retirement Formula: Tier 1: 3% of compensation for the first 20 years of service + 2% for the next 5 years of service Maximum: 70% of compensation

Tier 2 (Hired on/after 10/1/12): 2% of compensation for the first 25 years of service + 1.5% for each year over 25

Normal Retirement Eligibility:

Tier 1: Age 65 or 20 years of service Tier 2 (Hired on/after 10/1/12): Age 65 or 25 years of service

Social Security Coverage: Yes

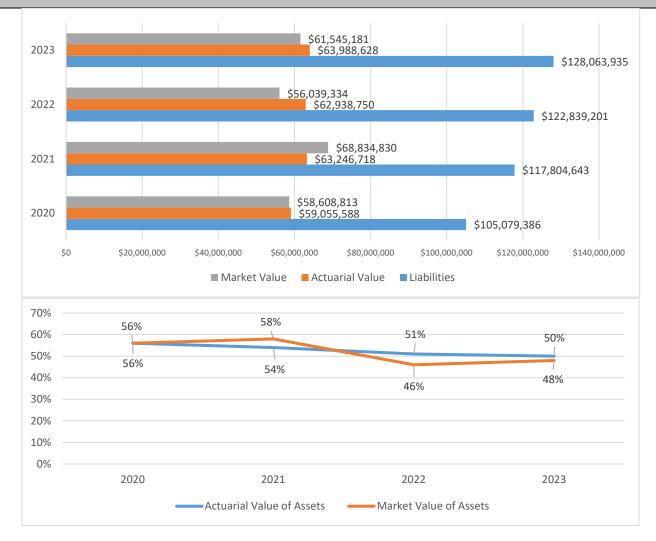
Valuation of Assets: 4 Years

Mortality Table: PubG - 2010, MP-2020 Scale

Vesting: 1 year

COLA: Annual Amount Minimum: 0.6%

ACTUARIAL ASSUMPTIONS: Interest: 6.25% Salary: 2.75%



COMMUNITY FIRE PROTECTION DISTRICT RETIREMENT PLAN

MEMBERSHIP:

Active: 64 Inactive: 38

CONTRIBUTIONS:

Employer: \$1,342,294 Employee: Non-contributory

BENEFITS:

Normal Retirement Formula: 60% of compensation

or the actuarial equivalent of participant's prior Defined Contribution account balance

Normal Retirement Eligibility:

Age 62 100% vested at age 62, or 60 with 20 years of service, or age 55 with 30 years of service. Age 60 with 20 years of service

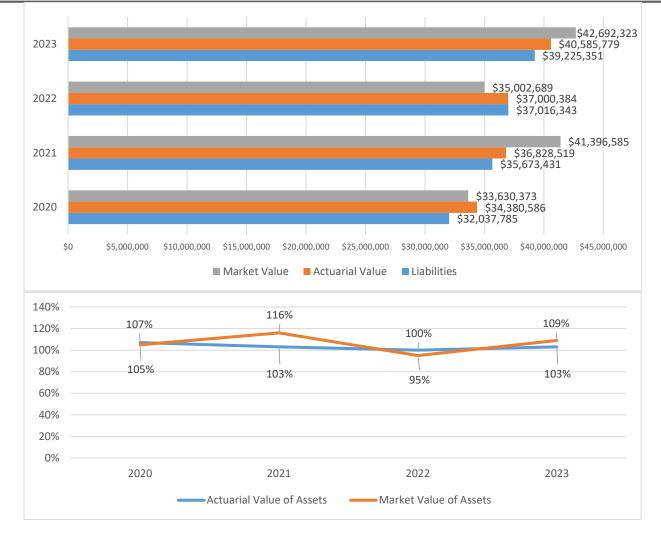
Social Security Coverage: Yes

Valuation of Assets: 5 Years, limited to withing 20% of current market value

Mortality Table: PubS-2010 with generational improvements from 2010 based on Scale MP-2021 Vesting: 5 years

COLA: No COLA

ACTUARIAL ASSUMPTIONS: Interest: 7% Salary: 4%



COUNTY EMPLOYEES RETIREMENT FUND (CERF)

MEMBERSHIP:

Active: 12,404 Inactive: 9,336

CONTRIBUTIONS:

Employer: \$39,696,685 Employee: \$22,845,580

BENEFITS:

Normal Retirement Formula:

\$29 x years of credited service Greater of Flat Dollar formula, TRR formula-Social Security offset, or Prior Plan formula.

Normal Retirement Eligibility:

Age 62 with 8 years of service Service rendered prior to effective date of PERS is used, if purchased.

Social Security Coverage: Yes

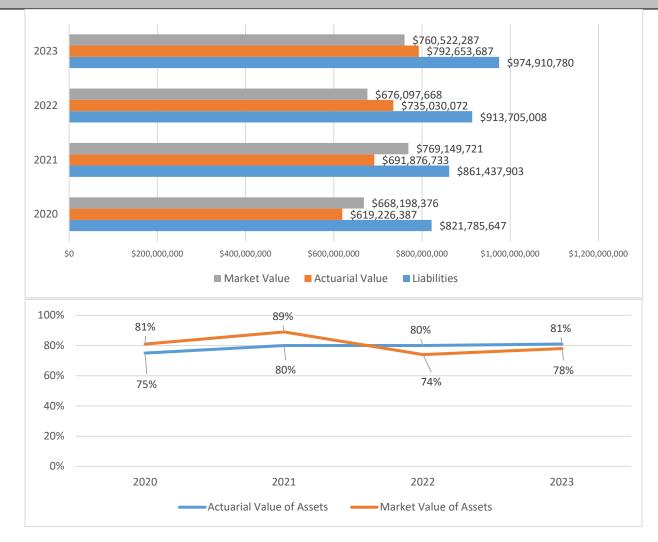
Valuation of Assets: 5 Years

Mortality Table: Pub-2010 General Annuitant Below Median Table Scale MP- 2018

Vesting: 8 years

COLA: Annual Amount Maximum: 1% Percent of CPI: 100% Cap Total Max: 50%

ACTUARIAL ASSUMPTIONS: Interest: 7.25% Salary: 2.7%



CREVE COEUR FIRE PROTECTION DISTRICT RETIREMENT PLAN

MEMBERSHIP:

Active: 59 Inactive: 48

CONTRIBUTIONS:

Employer: \$1,028,000 Employee: Non-contributory

BENEFITS:

Normal Retirement Formula: 70% of compensation offset by 50% of primary Social Security Benefits

Also offset by actuarial equivalent of monthly defined contribution benefit.

Normal Retirement Eligibility:

Age 55 with 20 years of service Hired after 7/1/95: Age 55 with 25 years of service

Social Security Coverage: Yes

Valuation of Assets: 3 Years

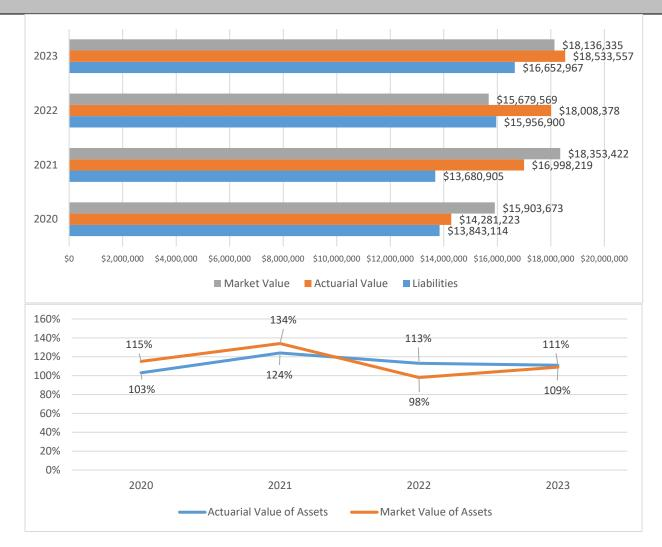
Mortality Table: Pub-2010 Public Safety Generational Scale MP-2020

Vesting: 20 years

COLA: No Cola

ACTUARIAL ASSUMPTIONS: Interest: 6.3% Salary: 4%

Defined contribution plan: See corresponding information in Defined Contribution section.



EUREKA FIRE PROTECTION DISTRICT RETIREMENT PLAN

MEMBERSHIP:

Active: 26 Inactive: 37

CONTRIBUTIONS:

Employer: \$250,000 Employee: Non-contributory

BENEFITS:

Normal Retirement Formula:

Service earned prior to 1/1/14: 2.5% of compensation x years of creditable service Service earned on/after 1/1/14: 2% of compensation x years of service Maximum: 30 years of service

Normal Retirement Eligibility:

Age 55 with 5 years of service Hired on/after 6/11/13: Age 55 with 10 years of service

Social Security Coverage: Yes

Valuation of Assets: 4 Years

Mortality Table: PRI-2012 Employee Table Scale MP-2020

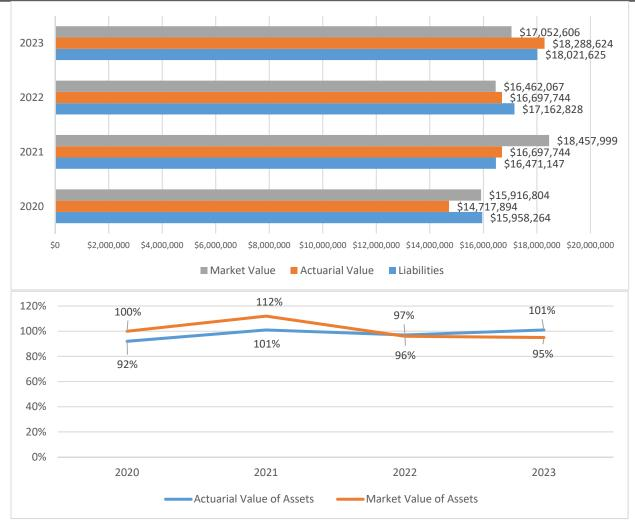
Vesting: 5 years

COLA: No COLA

Ad Hoc: CAP-Total Maximum: As per Section 7.03 (c)(iv) of the Plan%

ACTUARIAL ASSUMPTIONS:

Interest: 7% Salary: 4.5% Plan closed to new entrants 1/1/18. New hires are enrolled in a Defined Contribution plan. See corresponding information in Defined Contribution section.



FENTON FIRE PROTECTION DISTRICT RETIREMENT PLAN

MEMBERSHIP:

Active: 61 Inactive: 42

CONTRIBUTIONS:

Employer: \$1,800,000 Employee: Non-contributory

BENEFITS:

Normal Retirement Formula:

2.5% of compensation x years of creditable service Maximum: 30 years of service

Employees hired prior to 3/1/06: 3% compensation x years of service t supplemental benefit from 55-65 of \$13 x years of service

Normal Retirement Eligibility:

Age 55 with 15 years of service For non-first responders hired after 1/1/17, Age 62 with 15 years of service.

Social Security Coverage: Yes

Valuation of Assets: 5 Years

Mortality Table: Pub-2010 Public Retirement Plans General Mortality Table weighted by Headcount projected by MP-2021

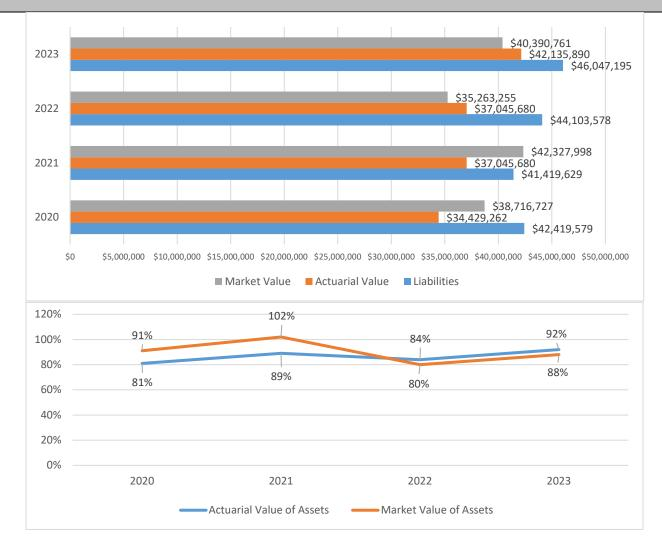
Vesting: Partial 10 years/ Full 15 years

COLA: No COLA

ACTUARIAL ASSUMPTIONS:

Interest: 6.5% Salary: 3%

Lump sum payment option.



FERGUSON PENSION PLAN

MEMBERSHIP:

Active: 127 Inactive: 173

CONTRIBUTIONS:

Employer: \$505,467 Employee: Non-contributory

BENEFITS:

Normal Retirement Formula: 1.75% of compensation x years of creditable service

> Normal Retirement Eligibility: Age 60 with 8 years of service Rule of 82.5 with minimum age of 55

Social Security Coverage: Yes

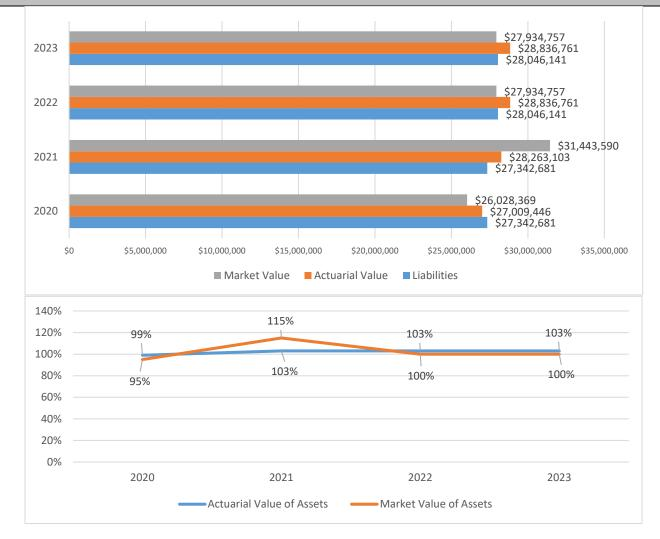
Valuation of Assets: 5 Years

Mortality Table: Pub 2010 General Mortality Tables (Below Median), generational projection, Scale SSA18

Vesting: 8 years

COLA: No COLA

ACTUARIAL ASSUMPTIONS: Interest: 6.75% Salary: 2.75%



FIREFIGHTER'S RETIREMENT PLAN OF ST. LOUIS CITY

MEMBERSHIP:

Active: 583 Inactive: 198

CONTRIBUTIONS:

Employer: \$9,622,414 Employee: \$3,171,244

BENEFITS:

Normal Retirement Formula:

2% of compensation for the first 25 years of service + 2.5% (5% for grandfathered participants) of compensation in excess of 25 years of service Maximum: 75% of average final compensation

> Normal Retirement Eligibility: Age 55 with 20 years of service

Social Security Coverage: No

Valuation of Assets: 5 Years

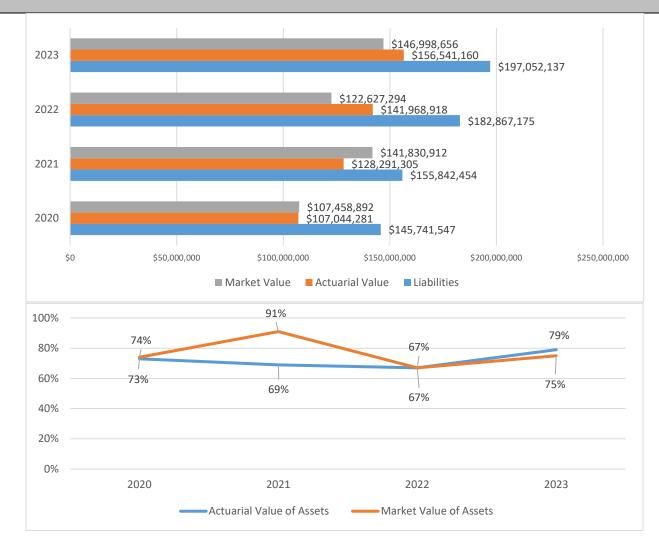
Mortality Table: Pub-2010 Public Safety Scale MP-20210

Vesting: Partial 10 years/ Full 20 years

COLA: Annual Amount Minimum: 1.5% Annual Amount Maximum: 5% Cap Total Maximum: 25%

COLA varies based on years of service and entry date to the plan

ACTUARIAL ASSUMPTIONS: Interest: 7% Salary: 2.75%



FLORISSANT VALLEY FIRE PROTECTION DISTRICT RETIREMENT PLAN

MEMBERSHIP:

Active: 73 Inactive: 37

CONTRIBUTIONS:

Employer: \$1,369,962 Employee: \$73,492

BENEFITS:

Normal Retirement Formula: 2.5% of compensation for first 30 years of service Maximum: 30 years; limited to 75% of average monthly earnings.

> Normal Retirement Eligibility: The earlier of age 60 or 30 years of service

> > Social Security Coverage: Yes

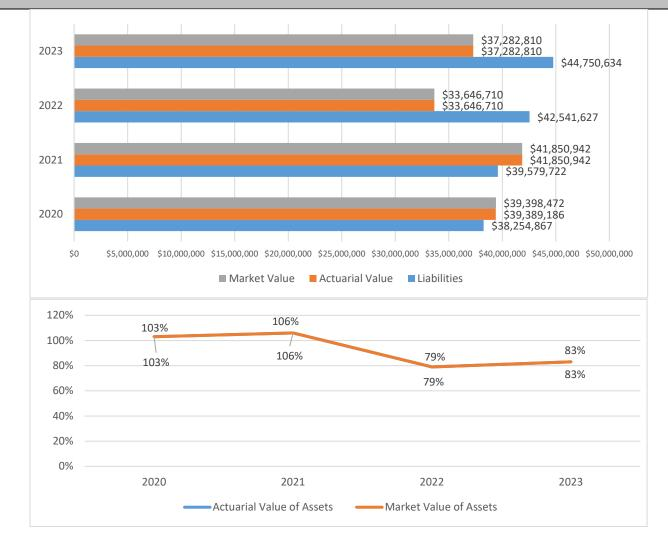
Valuation of Assets: Market Value

Mortality Table: PRI-2012 Employee & Annuitant tables projected generationally, Scale MP-21

Vesting: Partial 10 years/ Full 15 years

COLA: No COLA

ACTUARIAL ASSUMPTIONS: Interest: 6.5% Salary: 1.9%



HANNIBAL POLICE & FIRE RETIREMENT PLAN

MEMBERSHIP:

Active: 69 Inactive: 76

CONTRIBUTIONS:

Employer: \$1,088,052 Employee: \$581,645

BENEFITS:

Normal Retirement Formula: 65% of compensation for first 25 years of service + 1% for next 5 years of service Max: 70% of compensation

Normal Retirement Eligibility:

25 years of service: Hired on or after 7-1-07, 25 years of service with a minimum age of 55 before receiving benefits

Social Security Coverage: No

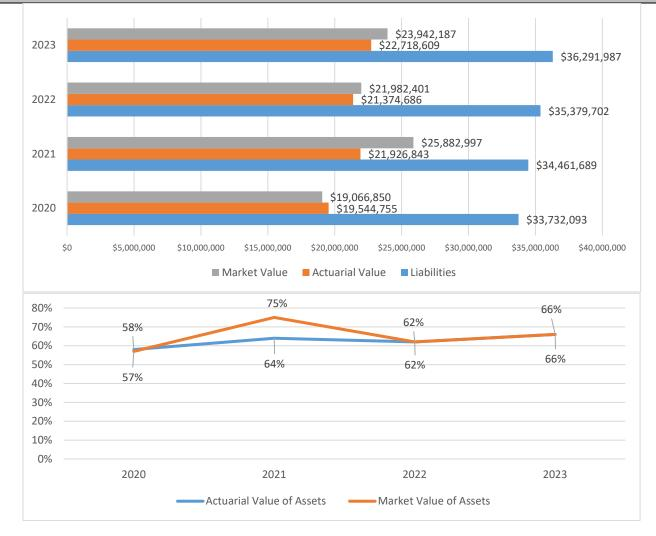
Valuation of Assets: 4 Years

Mortality Table: Public Safety 2010, Bottom Quartile using generational, with scale MP-2021

Vesting: Partial 12 years/ Full 20 years

COLA: COLA eliminated. The plan may provide for a 13th benefit check for retirees and beneficiaries if the plan is at least 70% funded and certain criteria are satisfied.

ACTUARIAL ASSUMPTIONS: Interest: 7% Salary: 3.5%



HAZELWOOD CITY COUNCIL MEMBERS RETIREMENT PLAN

MEMBERSHIP:

Active: 9 Inactive: 9

CONTRIBUTIONS:

Employer: \$0 Employee: Non-contributory

BENEFITS:

Normal Retirement Formula: \$10 times years of credited service

Normal Retirement Eligibility: Age 60 with 6 years of service

Social Security Coverage: Yes

Valuation of Assets: Market Value

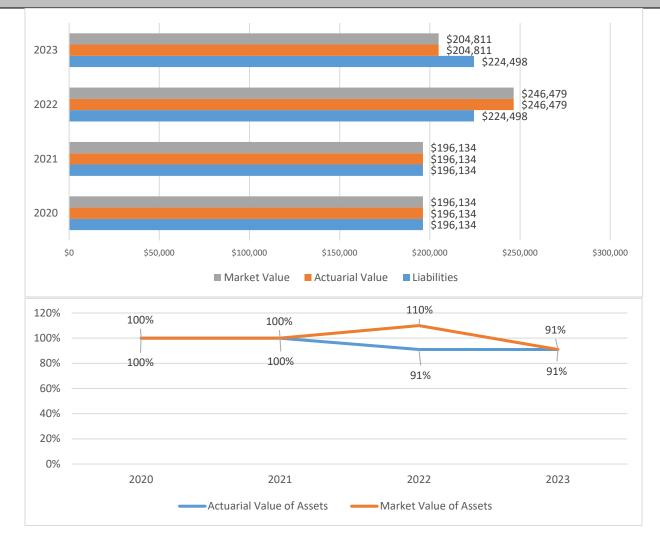
Mortality Table: Pub-2010 General Employees table projected generationally using the Buck-Modified Scale MP-2019

Vesting: 6 years

COLA: No COLA

ACTUARIAL ASSUMPTIONS: Interest: 7.5% Salary: N/A

Plans perform an actuarial valuation biennially



HAZELWOOD RETIREMENT PLAN

MEMBERSHIP:

Active: 163 Inactive: 205

CONTRIBUTIONS:

Employer: \$1,034,117 Employee: Non-contributory

BENEFITS:

Normal Retirement Formula: 2% of compensation x years of creditable service Maximum: 30 Years of service

> Normal Retirement Eligibility: Age 60 with 25 years of service Rule of 85 with age 55

Social Security Coverage: Yes

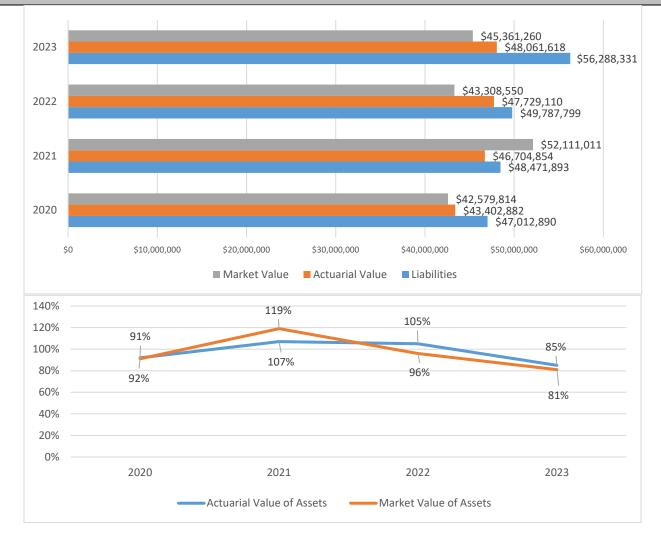
Valuation of Assets: 5 Years

Mortality Table: Pub-2010 weighted 70% to Public Safety & 30% to General Employees, Generational projection, Buck-modified Scale MP-2019

Vesting: 5 years

COLA: No COLA

ACTUARIAL ASSUMPTIONS: Interest: 7.5% Salary: 3.5%



HIGH RIDGE FIRE PROTECTION DISTRICT PENSION PLAN

MEMBERSHIP:

Active: 32 Inactive: 23

CONTRIBUTIONS:

Employer: \$258,717 Employee: Non-contributory

BENEFITS:

Normal Retirement Formula:

\$100 per month x years of service . Max: 50 yrs. Payable at age 55.

Normal Retirement Eligibility:

Age 55 with 10 years of service There is no mandatory retirement age.

Social Security Coverage: Yes

Valuation of Assets: 5 Years

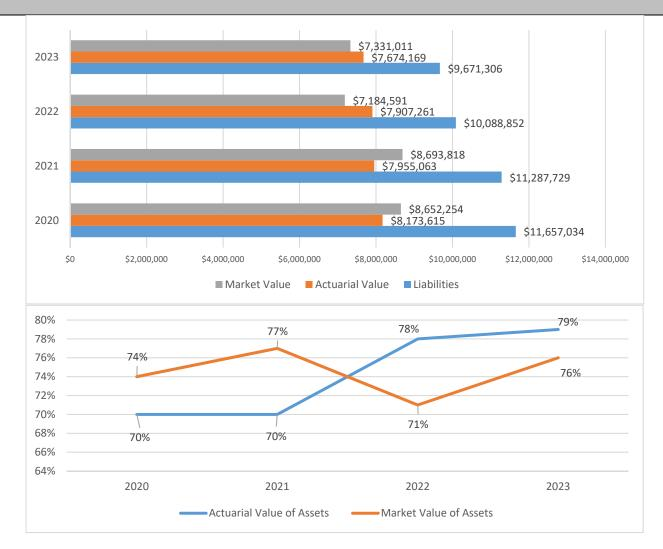
Mortality Table: PubS-2010 Public Safety Mortality with generational improvements using Scale MP-2021

Vesting: 10 years

COLA: No COLA

ACTUARIAL ASSUMPTIONS: Interest: 6.5% Salary: N/A

Partial Lump Sum Option



JACKSON COUNTY EMPLOYEES PENSION PLAN

MEMBERSHIP:

Active: 1,142 Inactive: 2,726

CONTRIBUTIONS:

Employer: \$12,736,736 Employee: \$27,244

BENEFITS:

Normal Retirement Formula: 1.5% of compensation x years of creditable service Elected officials: 4.167% x final average salary for the first 12 years + 5% for years 12 – 16 For elected officials, service credit accrual stops after 16 years

Normal Retirement Eligibility:

Age 65 with 5 years of service Rule of 80 at age 55

Social Security Coverage: Yes

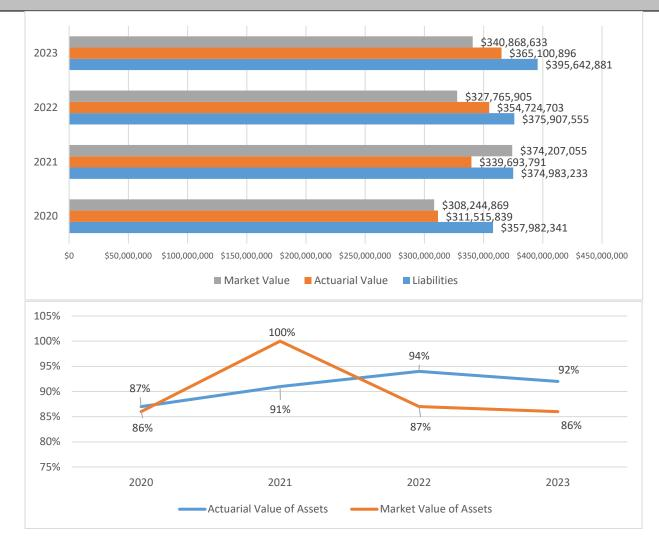
Valuation of Assets: 5 Years

Mortality Table: 2010 Public General Amount-Weighted, projected on a generational basis.

Vesting: 5 years

COLA: Annual Amount Maximum: 3% Ad Hoc: Up to 3%. Determined annually. The actuarial assumption is 1.75% per year.

> ACTUARIAL ASSUMPTIONS: Interest: 6.75% Salary: 3-6%



JUDICIAL RETIREMENT SYSTEM

MEMBERSHIP:

Active: 415 Inactive: 651

CONTRIBUTIONS:

Employer: \$39,064,758 Employee: \$1,746,913

BENEFITS:

Normal Retirement Formula: More than 12 years of service: 50% of compensation Less than 12 years of service: 4.17% of compensation x years of creditable service

Normal Retirement Eligibility:

Tier 1 (serving prior to 1/1/11): Age 62 with 12 years of service Age 60 with 15 years of service Age 55 with 20 years of service Tier 2 (serving for the first time on/after 1/1/11): Age 67 with 12 years of service Age 62 with 20 years of service

Social Security Coverage: Yes

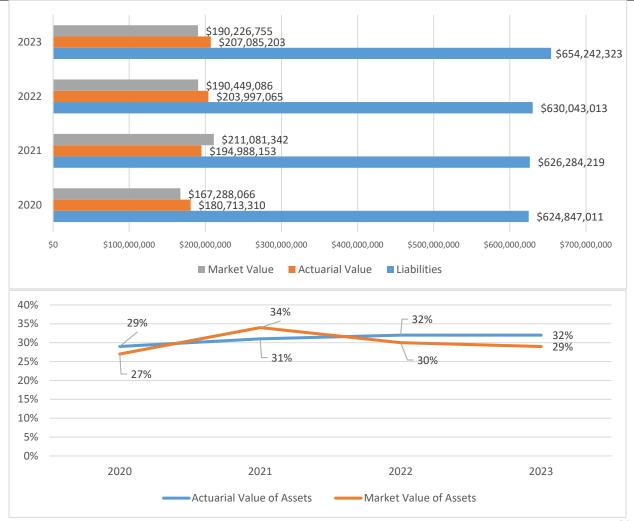
Valuation of Assets: Valuation of Assets: 5 Years (7 years for deferred investment experience as of 6/30/18)

Mortality Table: Pub-2010 Gen Members Median Retiree Projected from 2010-2020 Scale MP-2020 & 75% of scale after 2020

Vesting: Immediate upon employment

COLA: Annual Amount Maximum: 5% Percent of CPI: 8%

ACTUARIAL ASSUMPTIONS: Interest: 6.95% Salary: 3.0%



KANSAS CITY AREA TRANSPORTATION AUTHORITY SALARIED EMPLOYEES PENSION PLAN

MEMBERSHIP:

Active: 87 Inactive: 93

CONTRIBUTIONS:

Employer: \$1,690,585 Employee: Non-contributory

BENEFITS:

Normal Retirement Formula: 1.45% of compensation x years of creditable service

Normal Retirement Eligibility:

Age 65 with 5 years of service unreduced normal retirement also at age 62 with 10 years of service 62 with 25 years

Social Security Coverage: Yes

Valuation of Assets: 5 Years

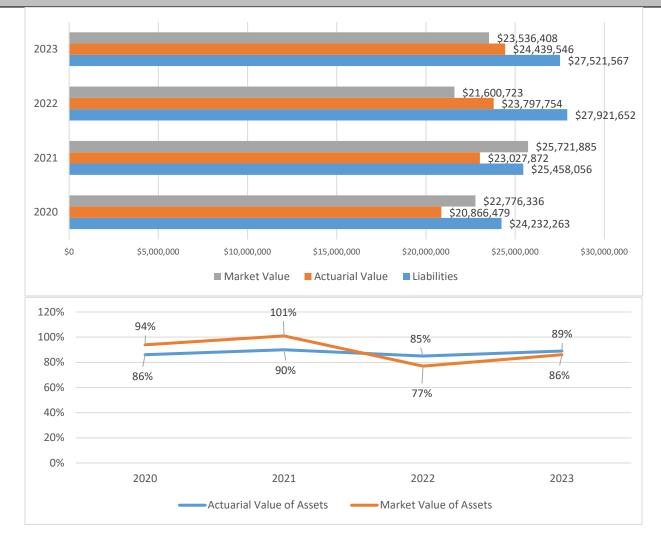
Mortality Table: PubG-2010 Healthy Mortality Table projected generationally with 75% of Scale MP-2021

Vesting: 5 years

COLA: No COLA

ACTUARIAL ASSUMPTIONS: Interest: 7% Salary: 4.0%

Partial Lump Sum Option



KANSAS CITY AREA TRANSPORTATION AUTHORITY UNION EMPLOYEES PENSION PLAN

MEMBERSHIP:

Active: 460 Inactive: 248

CONTRIBUTIONS:

Employer: \$2,665,782 Employee: \$1,391,027

BENEFITS:

Normal Retirement Formula: 1.28% of compensation x years of creditable service

Normal Retirement Eligibility:

Age 62 with 10 years of service Age 60 with 30 years of service

Social Security Coverage: Yes

Valuation of Assets: 5 years

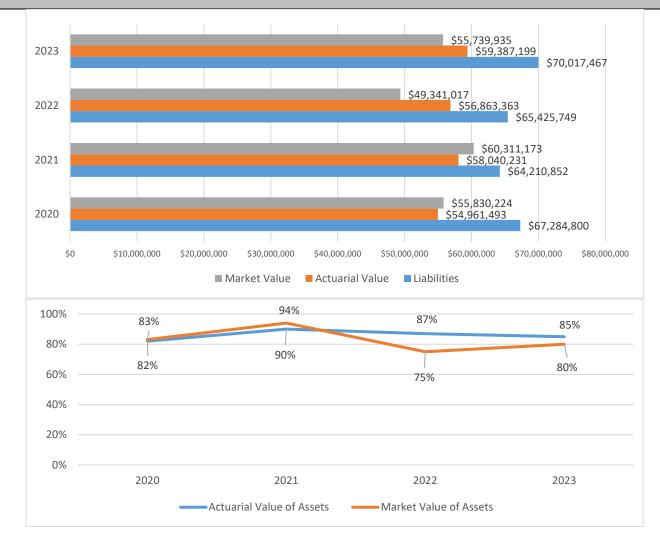
Mortality Table: PubG-2021 Mortality projected generationally with 75% of Scale MP-2021

Vesting: 10 years

COLA: No COLA

ACTUARIAL ASSUMPTIONS: Interest: 6.5% Salary: 4.25%

Partial Lump Sum Option



KANSAS CITY CIVILIAN POLICE EMPLOYEES' RETIREMENT SYSTEM

MEMBERSHIP:

Active: 492 Inactive: 378

CONTRIBUTIONS:

Employer: \$6,441,244 Employee: \$1,526,083

BENEFITS:

Normal Retirement Formula: 2% of compensation x years of creditable service Supplemental Benefit: \$160 per month with 15 years of service

Normal Retirement Eligibility:

Tier 1: Age 65 with 10 years of service Rule of 80

Tier 2: Age 67 with 20 years of service Rule of 85

Social Security Coverage: Yes

Valuation of Assets: 5 Years

Mortality Table: Pub-2010 General Members (Below Median) Healthy Retiree Mortality Table- Scale MP-2021

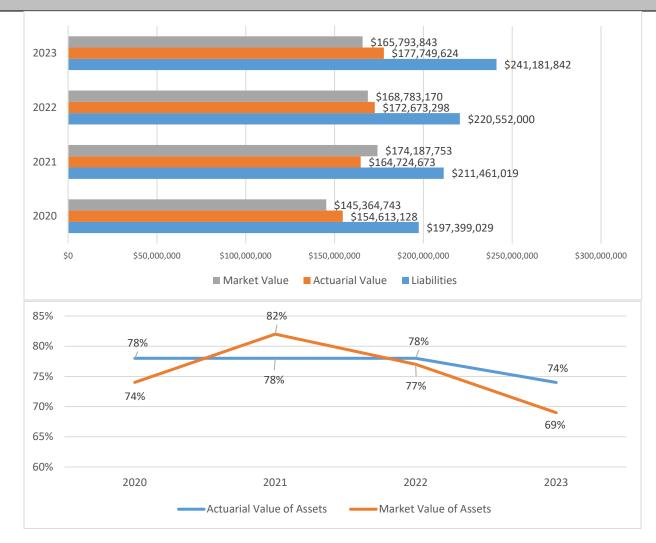
Vesting: 5 years

COLA: Annual Amount Maximum: 3% Ad Hoc: 3% annual maximum when plan is "actuarially sound". Valuation assumes 2.5% COLA%

ACTUARIAL ASSUMPTIONS:

Interest: 6.95% Salary: 3%

PLOP



KANSAS CITY EMPLOYEES' RETIREMENT SYSTEM

MEMBERSHIP:

Active: 3,016 Inactive: 3,017

CONTRIBUTIONS:

Employer: \$29,311,691 Employee: \$8,593,455

BENEFITS:

Normal Retirement Formula:

Tier 1 (hired before 4/20/14): General Employees: 2% of compensation x years of creditable service

Single 2.22%. Married May Elect 2.22% & Forfeit Survivor Benefits. Maximum: 70% of compensation

Judges/Elected Officials: 2.22% of compensation received by then serving judges/officials in same office 24 months preceding annuity X YOS Tier 2 (hired on/after 4/20/14): 1.75% of compensation x years of service. Maximum: 70% of compensation. Minimum monthly benefit of \$400 with 10 years of service (both tiers)

Normal Retirement Eligibility:

Tier 1 (hired before 4/20/14): Age 65 with 5 years of service, Age 55 with 25 years of service Age 60 with 10 years of service. Rule of 80 Judges/Elected Officials: Later of age 60 or expiration of term with 1 elective term

Tier 2 (hired on/after 4/20/14): Age 67 with 10 years of service, Age 62 with 10 years of service, Rule of 85

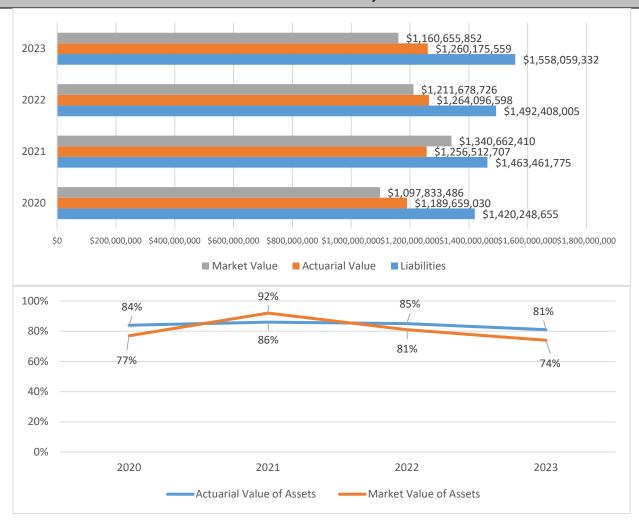
Social Security Coverage: Yes

Valuation of Assets: 4 Years Expected Value Method

Mortality Table: 2010 Public General Amount-Weighted Mortality using MP-2020 on a generational basis

Vesting: Tier 1 (hired before 4/20/14): 5 years; Tier 2 (hired on/after 4/20/14): 10 years

COLA: Annual Amount Maximum: 3% for Tier 1 (hired before 4/20/14); 2.5% for Tier 2 (hired on/after 4/20/14) only payable if funded ratio is equal to or greater than 80%



ACTUARIAL ASSUMPTIONS: Interest: 7.0% Salary: 2.75%

KANSAS CITY FIREFIGHTER'S PENSION SYSTEM

MEMBERSHIP:

Active: 1,003 Inactive: 1,026

CONTRIBUTIONS:

Employer: \$27,335,443 Employee: \$7,644,947

BENEFITS:

Normal Retirement Formula: 2.5% of compensation x years of creditable service Maximum: 80% of compensation Minimum monthly benefit of \$600

Normal Retirement Eligibility:

Tier 1 (hired before 4/20/14): 25 years of service Tier 2 (hired on/after 4/20/14): 27 years of service

Social Security Coverage: No

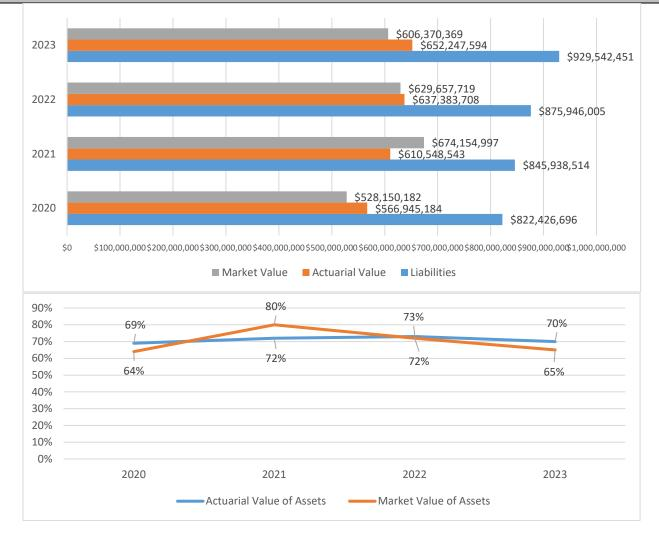
Valuation of Assets: 5 Years

Mortality Table: 2010 Public Safety Amt-Weighted, Projected Using Scale MP-2021

Vesting: 10 years

COLA: Annual Amount Maximum: 3%

ACTUARIAL ASSUMPTIONS: Interest: 7% Salary: 3%



KANSAS CITY POLICE RETIREMENT SYSTEM

MEMBERSHIP:

Active: 1,091 Inactive: 1,566

CONTRIBUTIONS:

Employer: \$38,821,206 Employee: \$11,386,439

BENEFITS:

Normal Retirement Formula:

Tier 1 (retiring before 8/28/13): 2.5% of compensation x years of creditable service. Maximum: 75% of compensation

Tier 1: Supplemental Benefit of \$420 per month

Tier 2 (retiring on/after 8/28/13): 2.5% of compensation x years of creditable service. Benefit frozen at 32 years of service. Maximum: 80% of compensation. Tier 2: Supplemental Benefit of \$200 per month

Normal Retirement Eligibility:

Tier 1 (hired before 8/28/13): Age 60 with 10 years of service

25 years of service Tier 2 (hired on/after 8/28/13): Age 60 with 15 years of service 15 years of service 27 years of service

Social Security Coverage: No

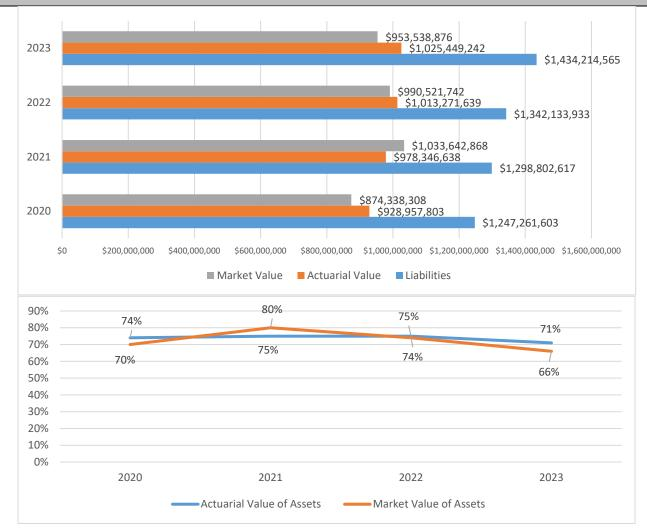
Valuation of Assets: 5 Years

Mortality Table: Pub-2010 Safety (Below Median) Healthy Retiree Mortality Table projected using Scale MP-2021

Vesting: 15 years

COLA: Ad Hoc Annual Amount Maximum: 3%

ACTUARIAL ASSUMPTIONS: Interest: 6.95% Salary: 3%



KANSAS CITY PUBLIC SCHOOL RETIREMENT SYSTEM

MEMBERSHIP:

Active: 4,407 Inactive: 7,781

CONTRIBUTIONS:

Employer: \$30,018,726 Employee: \$22,636,197

BENEFITS:

Normal Retirement Formula: Tier 1 (hired before 1/1/14): 2% of compensation x years of creditable service Tier 2 (hired on/after 1/1/14): 1.75% of compensation x years of creditable service Maximum: 60% of compensation

Normal Retirement Eligibility:

Tier 1(hired before 1/1/14): Age 60 with 5 years of service Rule of 75 Tier 2 (hired on/after 1/1/14): Age 62 with 5 years of service Rule of 80

Social Security Coverage: Yes

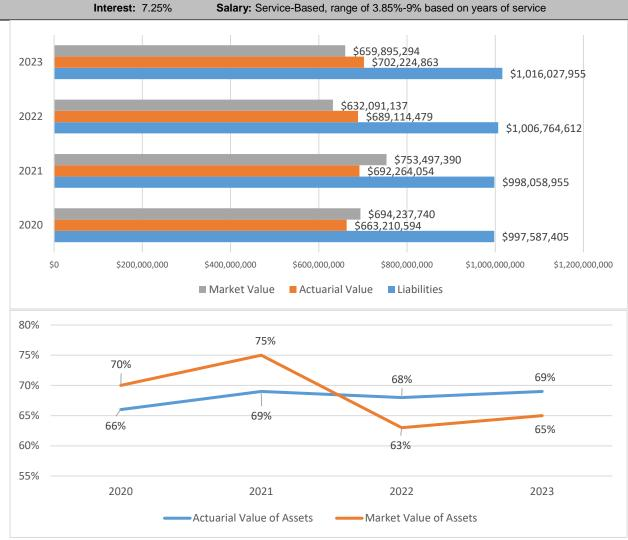
Valuation of Assets: 5 Years

Mortality Table: Pub-2010 General Members (Below Median) Mortality Table with a one-year age setback for males and a one-year age set forward for females projected 7 years from the valuation date using the most recent MP-Scale

Vesting: 5 years

COLA: Ad hoc Annual Amount Maximum: 3

ACTUARIAL ASSUMPTIONS:



68

LADUE NON-UNIFORMED EMPLOYEES RETIREMENT PLAN

MEMBERSHIP:

Active: 24 Inactive: 30

CONTRIBUTIONS:

Employer: \$310,859 Employee: Non- contributory

BENEFITS:

Normal Retirement Formula: 1.5% of compensation x years of creditable service Maximum: 35 years of service

Normal Retirement Eligibility:

Age 62 with 10 years of service Age 60 with 5 years of service (employees terminating on/after 9/1/19

Social Security Coverage: Yes

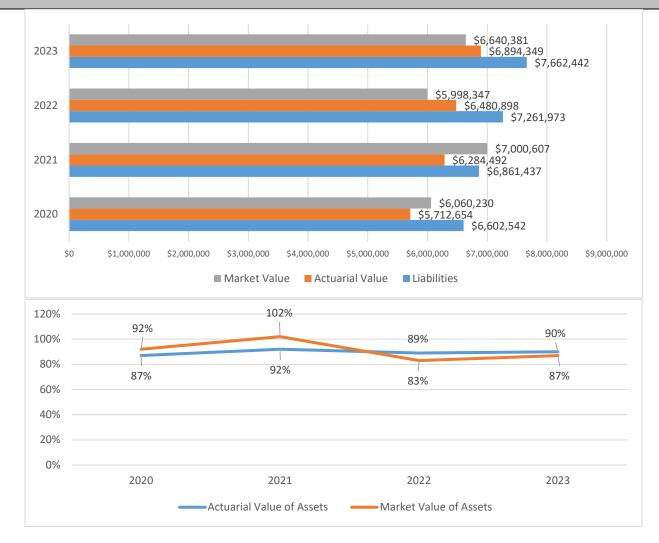
Valuation of Assets: 5 Years

Mortality Table: Pub-2010 General Employees and Healthy Annuitants Table projected generationally using scale MP-2021

Vesting: 5 years

COLA: Annual Amount Maximum: 2% Percent of CPI: 100% (but no adjustment if CPI is less than 1%) Cap Total Maximum: 20%

> ACTUARIAL ASSUMPTIONS: Interest: 6.75% Salary: 4.5%



LADUE POLICE & FIRE PENSION PLAN

MEMBERSHIP:

Active: 61 Inactive: 69

CONTRIBUTIONS:

Employer: \$1,777,472 Employee: \$346,301

BENEFITS:

Normal Retirement Formula:

Hired prior to 1/1/13: 2% of compensation for the first 20 years of service + 2.5% for the next 10 years of service Maximum: 65% of compensation

Hired on/after 1/1/13: 2% of compensation up to 30 years of service Maximum: 60% of compensation

> Normal Retirement Eligibility: Age 55 with 10 years of service

Social Security Coverage: No

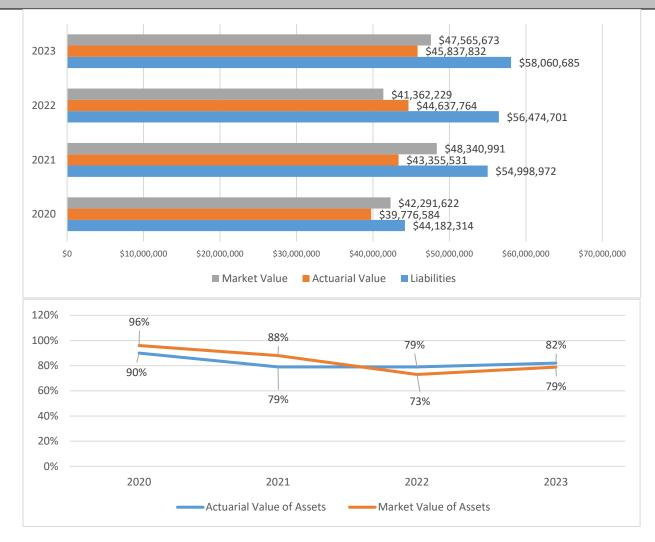
Valuation of Assets: 5 Years

Mortality Table: Pub-2010 Public Safety Tables projected generationally using scale MP-2021

Vesting: 10 years

COLA: Annual Amount Maximum: 2% Percent of CPI: 100% (but no adjustments if CPI is less than 1%) Cap Total Max: 20%

> **ACTUARIAL ASSUMPTIONS: Interest:** 6.75% **Salary:** 4.5%



LAGERS STAFF RETIREMENT PLAN

MEMBERSHIP:

Active: 38 Inactive: 13

CONTRIBUTIONS:

Employer: \$4,808,728 Employee: Non-contributory

BENEFITS:

Normal Retirement Formula: 2% of compensation x years of creditable service

Normal Retirement Eligibility: Age 60 with 5 years of service Rule of 80

Social Security Coverage: Yes

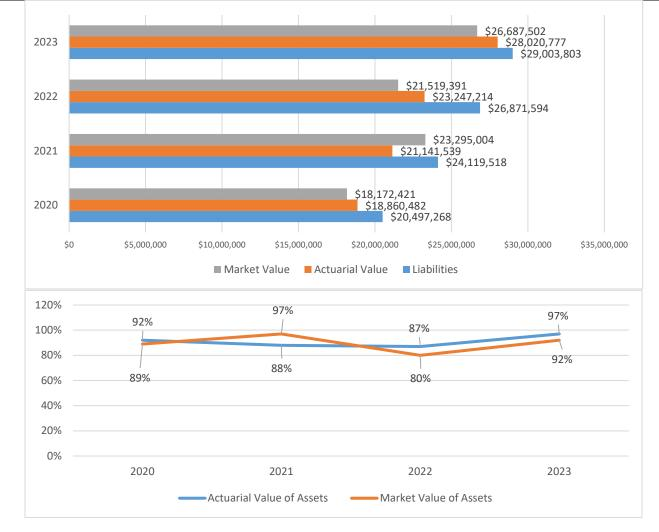
Valuation of Assets: 5 Years

Mortality Table: PubG 2010 Base with MP 2020 Projection scale

Vesting: 5 years

COLA: Annual Amount Maximum: 4%

ACTUARIAL ASSUMPTIONS: Interest: 5.5% Salary: 2.75%



LITTLE RIVER DRAINAGE DIST RETIREMENT PLAN

MEMBERSHIP:

Active: 18 Inactive: 9

CONTRIBUTIONS:

Employer: \$100,000 Employee: \$26,409

BENEFITS: Normal Retirement Formula: 1% of compensation x years of creditable service Minimum of \$100 per Month

> **Normal Retirement Eligibility:** Age 65 with 5 years of service

Social Security Coverage: Yes

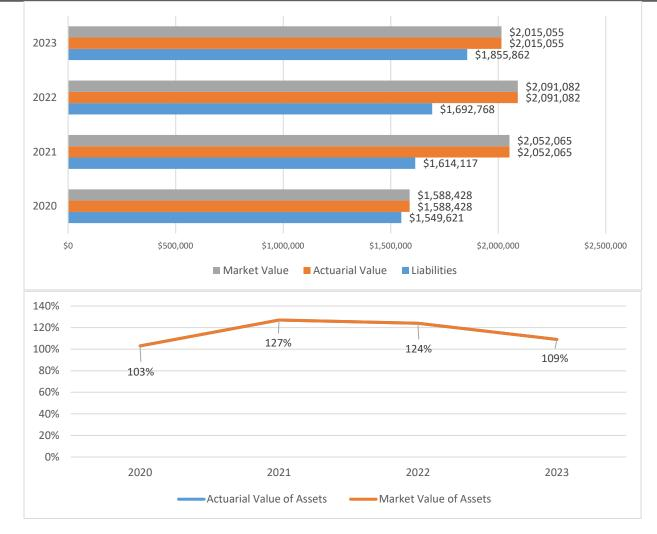
Valuation of Assets: Market Value

Mortality Table: IRS 417(e) Applicable for 2023

Vesting: Immediate upon employement

COLA: No COLA

ACTUARIAL ASSUMPTIONS: Interest: 5% Salary: 3.5%



72

LOCAL GOVERNMENT EMPLOYEES RETIREMENT SYSTEM

MEMBERSHIP:

Active: 35,691 Inactive: 49,436

CONTRIBUTIONS:

Employer: \$286,038,227 Employee: \$30,344,715

BENEFITS:

Normal Retirement Formula: Several Optional Benefit Programs: 1%, 1.25%, 1.5%, 1.75%, 2.0%, Non-Social Security 2.5%

Normal Retirement Eligibility:

Age 60 with 5 years of service Uniformed (public safety): Age 55 with 5 years of service

Optional Rule of 80 for employer election

Certain employers have the option to designate emergency telecommunications, jailors, and emergency medical service personnel as public safety members (Effective 8/28/19. See SB 17, 2019)

Social Security Coverage: Yes

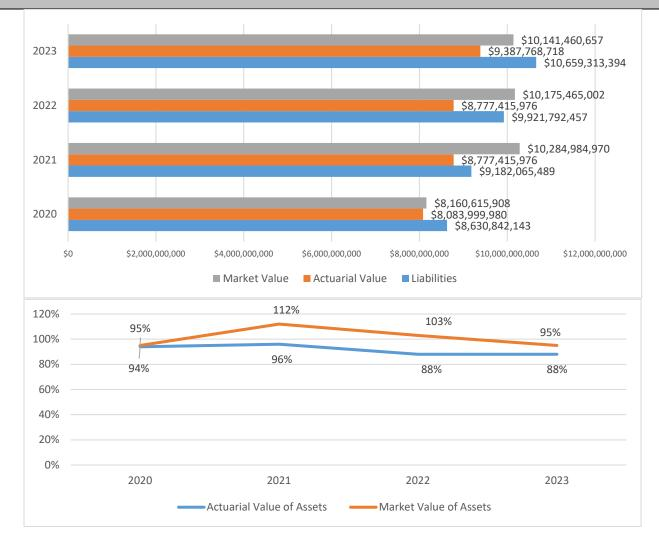
Valuation of Assets: 5 Years

Mortality Table: PubG 2010 Base with MP 2020 Projection scale

Vesting: 5 years

COLA: Annual Amount Maximum: 4% Percent of CPI:100%

ACTUARIAL ASSUMPTIONS: Interest: 7% Salary: 2.75%



MEHLVILLE FIRE PROTECTION DISTRICT RETIREMENT PLAN

MEMBERSHIP:

Active: 0 Inactive: 22

CONTRIBUTIONS:

Employer: \$615,000 Employee: Non-contributory

BENEFITS:

Normal Retirement Formula:

2.625% of compensation for each of the first 27 years of service, plus 1% for each additional year Maximum: 75% of compensation Temporary Benefit: Supplemental Benefit: \$500 per month from age 58 until Social Security eligibility

> Normal Retirement Eligibility: Age 58 with 5 years of service

Social Security Coverage: Yes

Valuation of Assets: Market Value

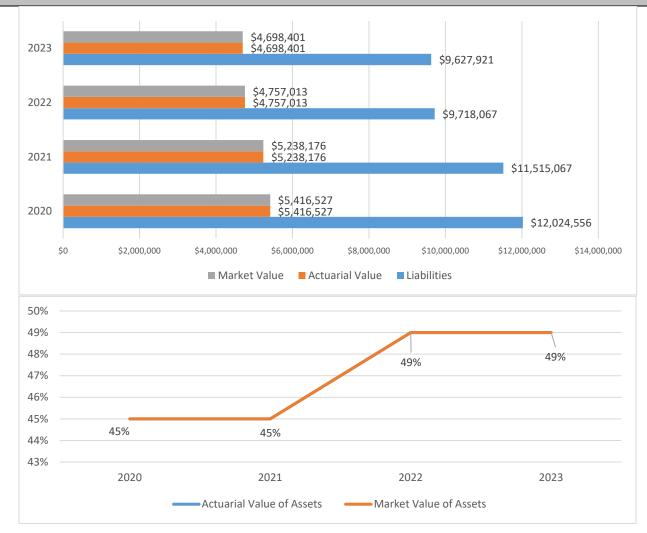
Mortality Table: Pub-2010 Safety Amount-Weighted Mortality Tables for Healthy Retirees, Disabled, etc. Scale MP-2021

Vesting: 5 years COLA: Ad Hoc Annual Amount Maximum: 3% Discretionary as determined by board of trustees

> ACTUARIAL ASSUMPTIONS: Interest: 3.5% Salary: N/A

Defined benefit plan frozen effective 3/31/06. The IRS approved the plan's termination in a determination letter dated 6/11/10. The plans assets and liabilities have yet to be fully settled as part of that termination.

Defined Contribution Plan, see corresponding information in the Defined Contribution section.



METRO NORTH FIRE PROTECTION DISTRICT RETIREMENT PLAN

MEMBERSHIP:

Active: 12 Inactive: 8

CONTRIBUTIONS:

Employer: \$518,038 Employee: Non-contributory

BENEFITS: Normal Retirement Formula: \$200 x years of credited service

Normal Retirement Eligibility: Age 60 with 8 years of service

Social Security Coverage: Yes

Valuation of Assets: Market Value

Mortality Table: PRI-2012 Blue Collar Annuitant Table for males/females with projection Scale MP-2021

Vesting: 8 years

COLA: Annual Amount Maximum: 1% Percent of CPI: 100% Cap Total Max: 10%

ACTUARIAL ASSUMPTIONS: Interest: 7% Salary: 4.5%

For Defined Contribution Plan, see corresponding information in Defined Contribution section.



METRO WEST FIRE PROTECTION DISTRICT RETIREMENT PLAN

MEMBERSHIP:

Active: 104 Inactive: 104

CONTRIBUTIONS:

Employer: \$2,626,084 Employee: \$677,730

BENEFITS:

Normal Retirement Formula: 2.5% of compensation x years of creditable service 3% for benefits accrued up to 12/31/06 Maximum: 34 years of service

> Normal Retirement Eligibility: Age 55 with 10 years of service

Social Security Coverage: Yes

Valuation of Assets: 5 Years

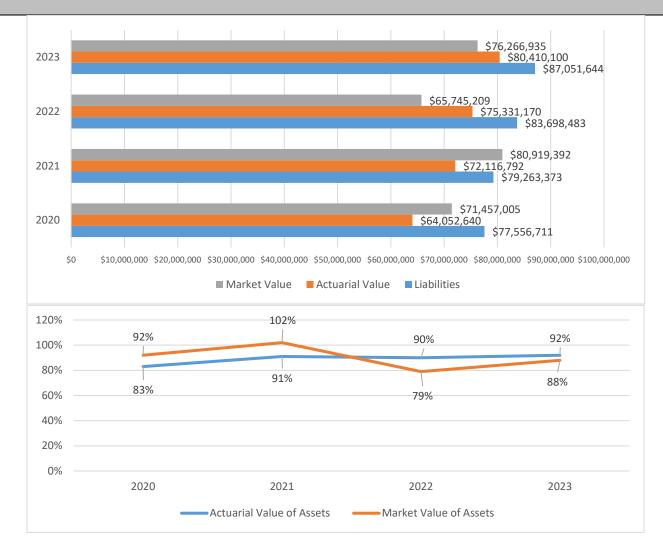
Mortality Table: Public Safety 2010 Bottom Quartile, generational, scale MP-2021

Vesting: 5 years

COLA: No COLA

ACTUARIAL ASSUMPTIONS: Interest: 7% Salary: 3%

For Defined Contribution Plan, see corresponding information in Defined Contribution section.



METROPOLITAN ST. LOUIS SEWER DISTRICT EMPLOYEES' PENSION PLAN

MEMBERSHIP:

Active: 322 Inactive: 1,034

CONTRIBUTIONS:

Employer: \$12,920,401 Employee: Non-contributory

BENEFITS:

Normal Retirement Formula:

1.7% of compensation times years of service + .40% of compensation above covered earnings x years of service Max: 35 Years

Normal Retirement Eligibility:

Age 65 with 5 years of service Rule of 75 and Rule of 80

Social Security Coverage: Yes

Valuation of Assets: 3 Years

Mortality Table: Pub-2010 General Amount-Weighted Mortality Tables; generational proj from 2010 using scale MP-2020

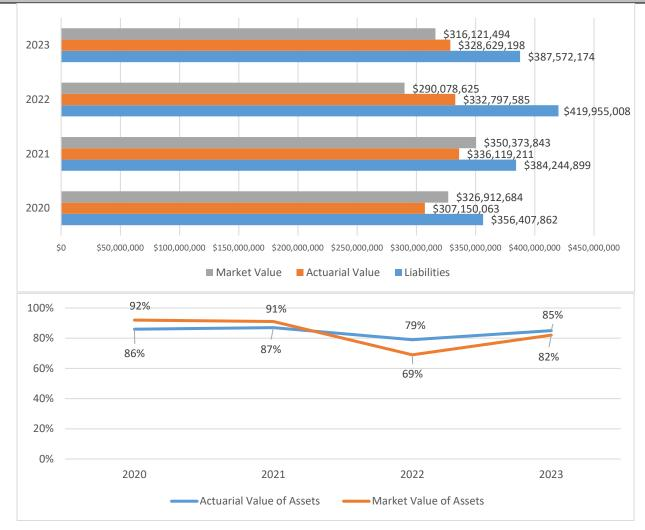
Vesting: 5 years

COLA: The lesser of 3% or \$50/month CAP-Total Maximum: Lesser of 45% or \$750 per month

> ACTUARIAL ASSUMPTIONS: Interest: 6.25% Salary: 4.25%

> > **Partial Lump Sum Option**

Defined Benefit plan closed 1/1/11. Defined contribution plan. See corresponding information in Defined Contribution section.



MID-COUNTY FIRE PROTECTION DISTRICT OF ST. LOUIS, MISSOURI 2022 DEFINED BENFIT PLAN

MEMBERSHIP:

Active: 18 Inactive: 7

CONTRIBUTIONS:

Employer: \$1,118,607 Employee: \$94,432

BENEFITS:

Normal Retirement Formula: Monthly benefit of \$55 x years of credited service Maximum: 20 Years of Credited Service Monthly benefit of \$240 x years of credited service Maximum: 25 Years of Credited Service

Normal Retirement Eligibility: Age 55 with 10 years of service

Social Security Coverage: Yes

Valuation of Assets: Market Value

Mortality Table: PRI-2012 Annuitant Table for Males & Females projected generationally with Scale MP-2021

Vesting: Partial 5 years / Full 10 years

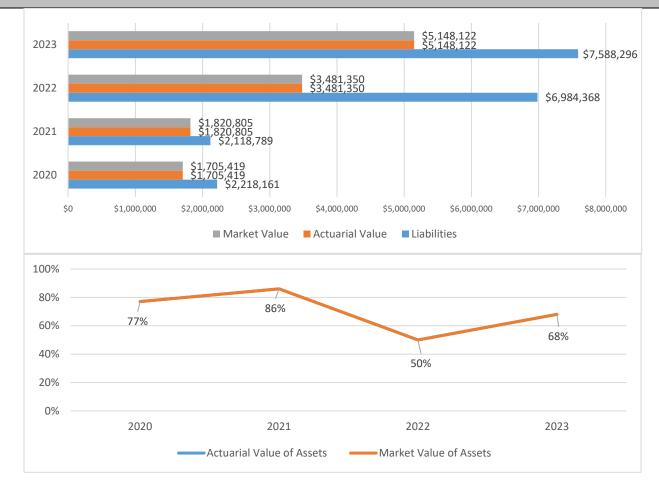
COLA: No COLA

ACTUARIAL ASSUMPTIONS:

Interest: 6% Salary: 4.5%

For Defined Contribution plan, see Corresponding Information in the Defined Contribution section.

The FPD established and offered a voluntary early retirement program during 2020 that was available to certain members. In 2022 the DC was liquidated and merged into the DB plan forming a new DB plan with a new benefit, freezing the old DB plan for those vested.



MISSOURI HIGHER EDUCATION LOAN AUTHORITY PENSION PLAN

MEMBERSHIP:

Active: 290 Inactive: 106

CONTRIBUTIONS:

Employer: \$16,022,875 Employee: Non-contributory

BENEFITS:

Normal Retirement Formula: 2.5% of compensation x years of creditable service 1.5% x years of creditable service (non-salaried members)

Normal Retirement Eligibility:

Age 60 with 15 years of service Age 65 with 5 years of service Rule of 80 with a minimum age of 50 Employees hired after 6/30/17: Rule of 85 with a minimum age of 55Age 65 with 5 years of service

Social Security Coverage: Yes

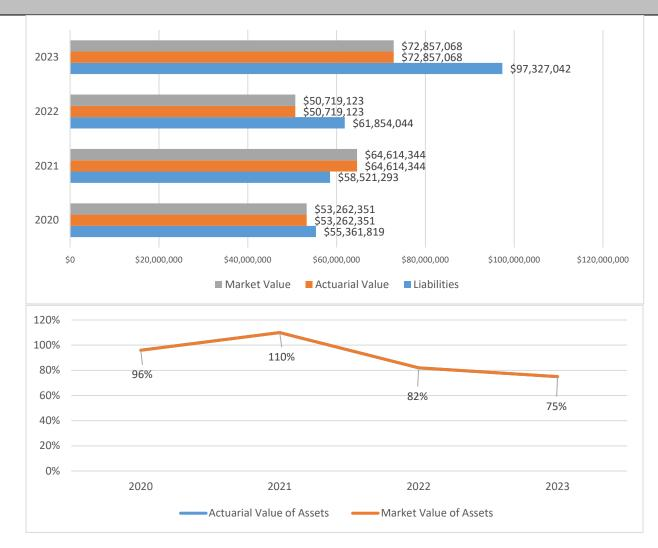
Valuation of Assets: 6.5 Amortization period

Mortality Table: PubG-2010 mortality table with MP 2020 projection scale

Vesting: 5 years COLA: Annual Amount Maximum: 5%

ACTUARIAL ASSUMPTIONS: Interest: 6.75% Salary: 4.5%

For Defined contributions plan, see corresponding information in Defined Contributions section



MISSOURI HIGHER EDUCATION LOAN AUTHORITY SUPPLEMENTAL PENSION PLAN

MEMBERSHIP:

Active: 2 Inactive: 2

CONTRIBUTIONS:

Employer: \$0 Employee: \$0

BENEFITS:

Normal Retirement Formula: 2.5% of compensation x years of creditable service 2.5% for salaried Hourly employees: 1.5% times years of service

Normal Retirement Eligibility:

Age 60 with 15 years of service Rule of 80 at age 50. For employees hired after 6/30/17, rule of 80 is replaced by rule of 85 with a minimum retirement age of 55. Age 65 with 5 years of service

Social Security Coverage: Yes

Valuation of Assets: Market Value

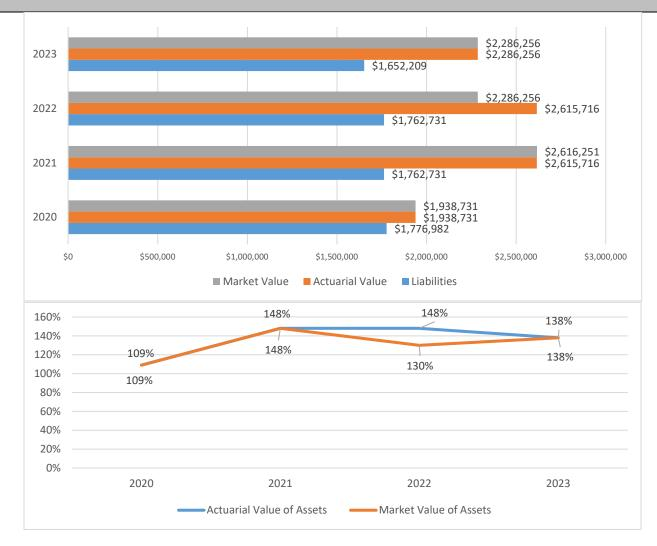
Mortality Table: PubG-2010(A) / MP generational improvement scale from 2010

Vesting: 5 years

 COLA: No COLA

 ACTUARIAL ASSUMPTIONS:

 Interest:
 3.65%
 Salary:
 5.0 & 4.5%



MISSOURI STATE EMPLOYEES RETIREMENT SYSTEM (MOSERS)

MEMBERSHIP:

Active: 43,088 Inactive: 72,908

CONTRIBUTIONS:

Employer: \$580,661,379 Employee: \$48,487,731

BENEFITS:

Normal Retirement Formula: 1.7% of compensation x years of creditable service Plus 0.8% Temporary Benefit to Age 62 under Rule of 80 (Year 2000 Plan) or Rule of 90 (2011 Tier) MSEP (Closed Plan): 1.6% of compensation x year of service

Normal Retirement Eligibility:

Age 62 with 5 years of service Rule of 80 at age 48 Hired for the first time on/after 1/1/11 (2011 Tier): Age 67 with 5 years of service Rule of 90 at minimum age of 55 years **Social Security Coverage:** Yes

Valuation of Assets: 5 Years

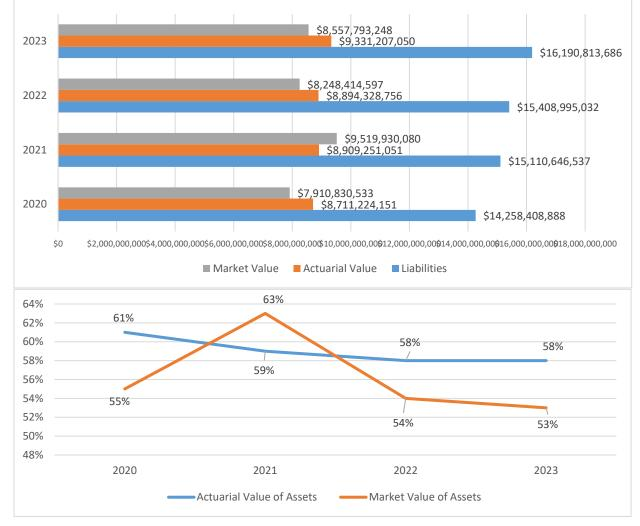
Mortality Table: Pub 2010 Gen Members Healthy Retiree Projected from 2010-2020 Scale MP-2020 + 75% scale after 2020

Vesting: 5 years

COLA: Annual Amount Maximum: 5%

ACTUARIAL ASSUMPTIONS: Interest: 6.95% Salary: 2.75-10.00%

Notes: The System's contribution policy minimum employer contribution rate is 28.75% of pay for FYE 2025, 30.25% of pay for FYE 2026 and 32% of pay thereafter. The minimum contribution rate will be in effect until the System reaches an 80% funded ratio.



MODOT & HIGHWAY PATROL EMPLOYEES' RETIREMENT SYSTEM (MPERS)

MEMBERSHIP:

Active: 6,621 Inactive: 11,889

CONTRIBUTIONS:

Employer: \$232,813,995 Employee: \$6,838,152

BENEFITS:

Normal Retirement Formula:

1.7% of compensation x years of creditable service Plus .8% Supplemental Benefit to Age 62 under Rule of 80 in the (Year 2000) Plan or Rule of 90 in the Tier 2011 Plan Closed Plan multiplier is 1.6%. The Uniformed Patrol retiring in the Closed Plan receive an additional 1/3 of their monthly base benefit

Normal Retirement Eligibility:

Age 62 with 5 years of service. Rule of 80 Uniformed Patrol: Mandatory retirement age of 60 Hired for the first time on/after 1/1/11 (2011 Tier): Age 67 with 5 years of service. Rule of 90 at a minimum age of 55 Uniformed Patrol: Mandatory retirement age of 60

Social Security Coverage: Yes

Valuation of Assets: 3 Years

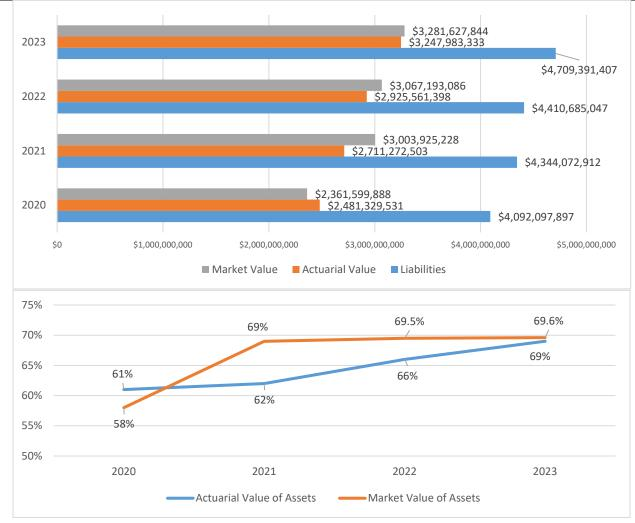
Mortality Table: Projected generationally from 2010 to 2019 using scale MP-2021 and 90% for years following 2019

Vesting: 5 years

COLA: Annual Amount Minimum: 4%; Annual Amount Maximum: 5%

ACTUARIAL ASSUMPTIONS: Interest: 6.50%% Salary: 3.00%%

Note: As of 2024 MPERS has been removed off the watch list. They achieved a funded ratio of 70% and above on a market basis.



NORTH KANSAS CITY HOSPITAL RETIREMENT PLAN

MEMBERSHIP:

Active: 3,015 Inactive: 2,123

CONTRIBUTIONS:

Employer: \$0 Employee: Non-contributory

BENEFITS:

Normal Retirement Formula:

Grandfathered Participant, traditional annuity benefit. Hired prior to 1/1/05 and was either over age 50 or had 15 YOS at May 1, 2019: 1.35% of

compensation not in excess of the integration level & 2% above it; **Transition Participant**: traditional annuity benefit for service until 4/30/19 and cash balance for service thereafter.

Hired prior to 1/1/05 but was neither over age 50 nor had 15 YOS at 5/1/19: Traditional annuity benefit for service up to 4/30/19: 1.35% of compensation not in excess of the integration level & 2% above it. Cash balance account established for the period subsequent to 5/1/19.

Hired on/after 1/1/05 but prior to May 1, 2019: Traditional annuity benefit for service through April 30, 2019: 0.9% of compensation not in excess of the integration level & 1.4% above it. Cash balance account established for the period subsequent to May 1, 2019.

Cash Balance Participant (became an active participant on/after 5/1/19): benefit under cash balance account based on compensation and years of service after 5/1/19

Normal Retirement Eligibility:

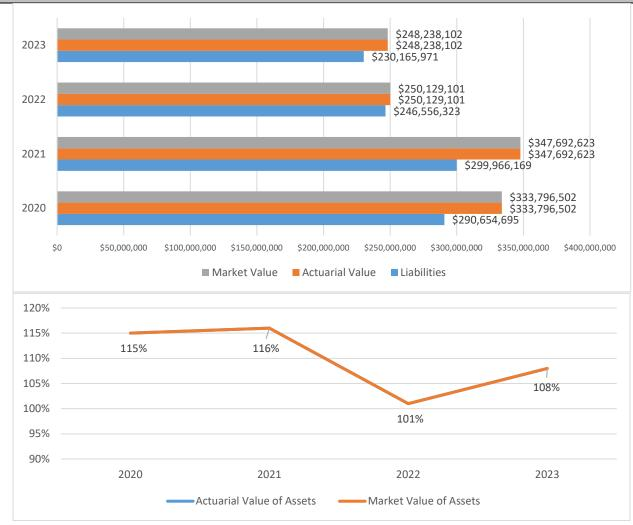
Age 65 with 1 years of service

Social Security Coverage: Yes

Valuation of Assets: Market Value

Mortality Table: PRI-2012 Employee Tables w/Retiree & Contingent Survivor for annuitants proj forward w/Scale MP-2021

Vesting: Employees who terminated before 5/1/19: 3 year; Employees who terminate subsequent to 5/1/19. 5 years. COLA: No COLA



ACTUARIAL ASSUMPTIONS: Interest: 7% Salary: N/A

NORTH KANSAS CITY POLICEMEN'S & FIREMEN'S RETIREMENT FUND

MEMBERSHIP:

Active: 98 Inactive: 91

CONTRIBUTIONS:

Employer: \$1,314,813 Employee: \$217,814

BENEFITS:

Normal Retirement Formula: 2.5% of compensation for first 20 years of service + 1% for next 10 years of service Maximum: 30 years of service

> Normal Retirement Eligibility: Age 55 with 10 years of service Mandatory at age 65

Social Security Coverage: Yes

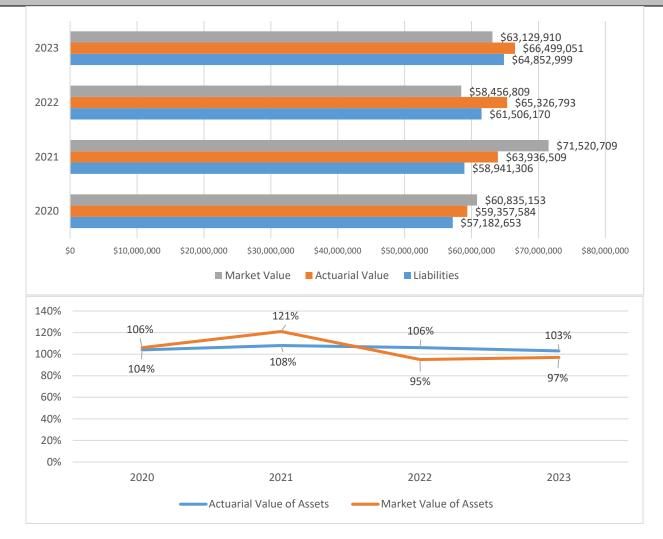
Valuation of Assets: 5 Years

Mortality Table: Public Safety 2010 Bottom Quartile tables for employees and annuitants proj gener. using scale MP-21

Vesting: 10 years

COLA: Annual Amount Minimum: 1% Annual Amount Maximum: 3%

ACTUARIAL ASSUMPTIONS: Interest: 6.5% Salary: 4%



OLIVETTE SALARIED EMPLOYEES' RETIREMENT PLAN

MEMBERSHIP:

Active: 53 Inactive: 104

CONTRIBUTIONS:

Employer: \$375,000 Employee: \$235,214

BENEFITS:

Normal Retirement Formula: 2.0% of compensation x years of creditable service

Normal Retirement Eligibility: Age 58 with 5 years of service

Social Security Coverage: Yes

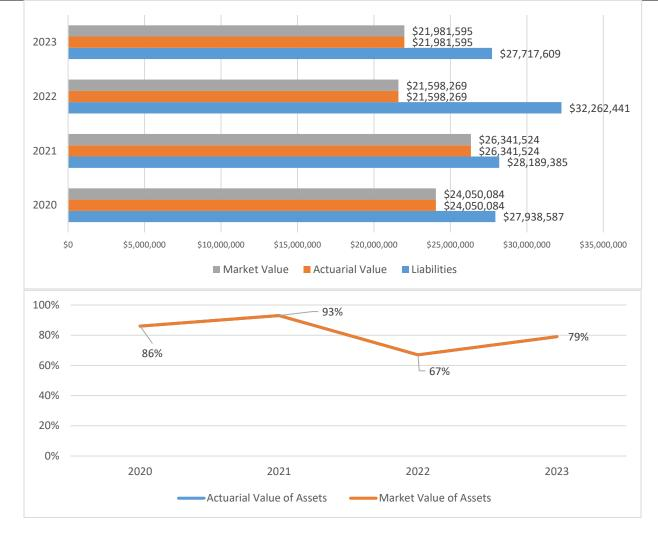
Valuation of Assets: Market Value

Mortality Table: PRI-2012 Blue Collar Mortality Tables with Scale MP 2021

Vesting: 5 years

COLA: Annual Amount Maximum: 2% Retirements after 1/1/10 receive no COLA

ACTUARIAL ASSUMPTIONS: Interest: 7% Salary: 4%



OVERLAND NON-UNIFORM PENSION FUND

MEMBERSHIP:

Active: 35 Inactive: 65

CONTRIBUTIONS:

Employer: \$531,681 Employee: \$113,065

BENEFITS:

Normal Retirement Formula: 2.25% of compensation x years of creditable service Maximum: 60% of compensation

> Normal Retirement Eligibility: Age 58 with 5 years of service Age 25 years of service

Social Security Coverage: Yes

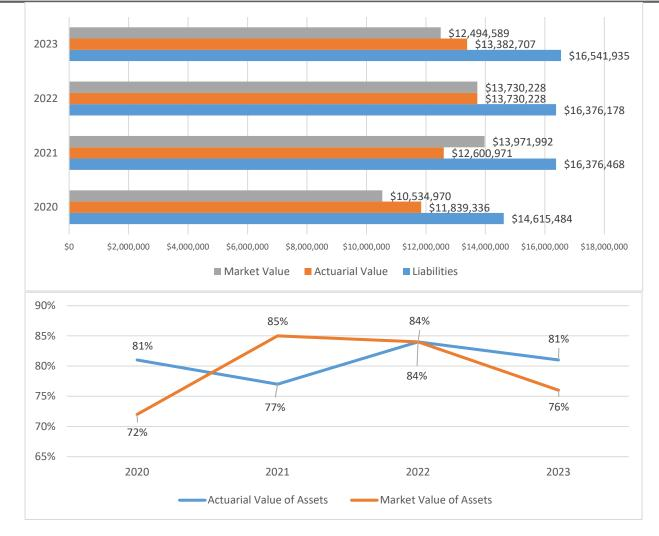
Valuation of Assets: 5 Years

Mortality Table: Pub-2010 General Headcount-Weighted Mortality Tables projected generationally using Scale MP-2020

Vesting: Partial 5 years/ Full 15 years

COLA: Annual Amount Maximum: 3%

ACTUARIAL ASSUMPTIONS: Interest: 6.75% Salary: 3.5%



OVERLAND POLICE RETIREMENT FUND

MEMBERSHIP:

Active: 39 Inactive: 44

CONTRIBUTIONS:

Employer: \$798,213 Employee: \$258,228

BENEFITS:

Normal Retirement Formula: 2.5% of compensation for first 20 years of service + 1.5% for next 10 years of service

Normal Retirement Eligibility:

20 years of service Age 62 with 18 years of service Age 65 with 5 years of service

Social Security Coverage: Yes

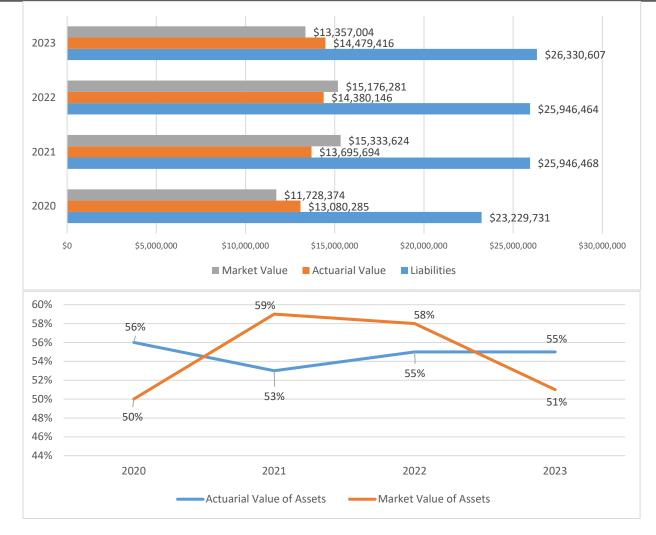
Valuation of Assets: 5 Years

Mortality Table: Pub-2010 Safety Headcount-Weighted, male & female rates, generational projection with Scale MP-2020

Vesting: Partial 15 years/ Full 20 years

COLA: Annual Amount Maximum: 3%

ACTUARIAL ASSUMPTIONS: Interest: 6.75% Salary: 3.5%



PATTONVILLE FIRE PROTECTION DISTRICT

MEMBERSHIP:

Active: 67 Inactive: 52

CONTRIBUTIONS:

Employer: \$7,000,000 Employee: \$290,872

BENEFITS:

Normal Retirement Formula:

For members terminating on/after 1/1/21, the greater of: 80% of the member's average monthly compensation reduced by years of service less than 20 for employees hired prior to 11/26/07 and reduced by years of service less than 25 for members hired on/after 11/26/07; or the actuarial equivalent of the member's prior DC account.

For members terminating prior to 1/1/21, the greater of: 50% of average monthly compensation reduced for service less than 20 years (if hired before 11/26/07) or reduced for service less than 25 years (if hired after 11/26/07). Supplemental bridge benefit from age 55 to age 62: 20% of compensation; Or the actuarial equivalent of the member's prior DC account. Temporary Benefit: Supplemental Bridget benefit from 55 to 62: 20% of compensation

Normal Retirement Eligibility:

Uniformed: Age 55 with 5 years of service for those hired before 1/1/13 and born before 1/1/63 Uniformed: Age 57 with 5 years of service; Non-Uniformed: Age 62 with 5 years of service

Social Security Coverage: Yes

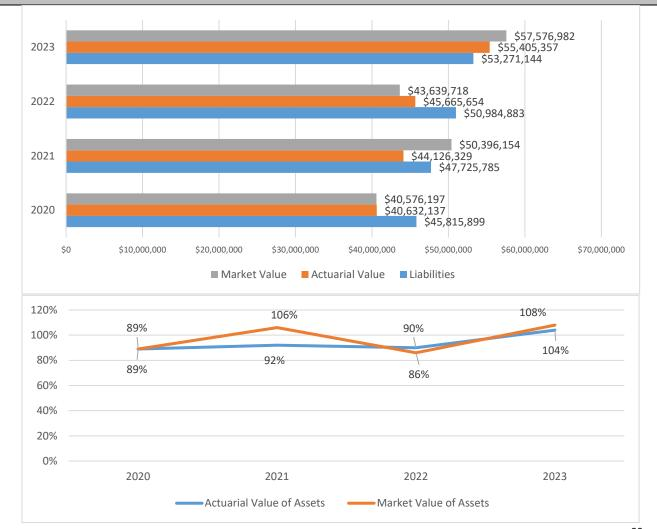
Valuation of Assets: 5 Years subject to 20%

Mortality Table: PubS-2010 Mortality Table with the Mortality Improvement Scale MP-2021

Vesting: Partial 5 years/ Full 10 years

COLA: Annual Amount Minimum: 1%. COLA eliminated for members who terminate on/after 1/1/21. ACTUARIAL ASSUMPTIONS:

Interest: 7.25% Salary: 2.75%



POPLAR BLUFF POLICE & FIRE PENSION PLAN

MEMBERSHIP:

Active: 78 Inactive: 85

CONTRIBUTIONS:

Employer: \$211,312 Employee: \$320,420

BENEFITS:

Normal Retirement Formula: 2% of compensation for first 20 years of service + 1.5% Maximum: \$1,650 per month

> **Normal Retirement Eligibility:** Age 55 with 5 years of service

Social Security Coverage: No

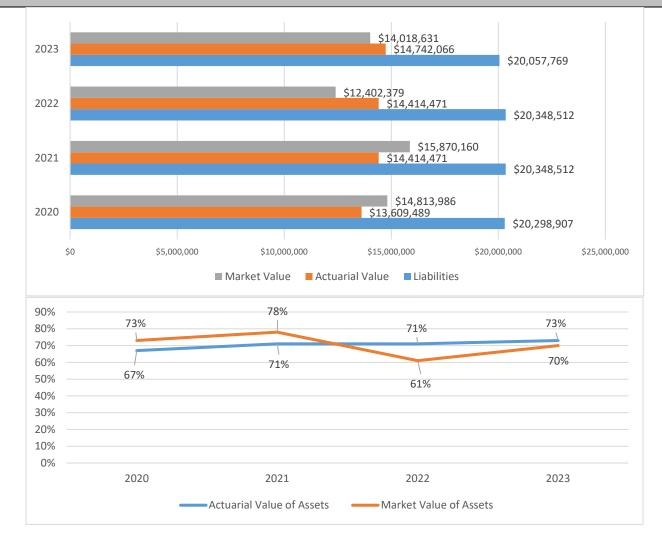
Valuation of Assets: 4 Years

Mortality Table: IRS Prescribed Mortality-Generational Annuitant

Vesting: Partial 5 years / Full 10 years

COLA: No COLA

ACTUARIAL ASSUMPTIONS: Interest: 5.50% Salary: 3%



PROSECUTING ATTORNEYS' & CIRCUIT ATTORNEYS' RETIREMENT SYSTEM

MEMBERSHIP:

Active: 113 Inactive: 145

CONTRIBUTIONS:

Employer: \$1,829,628 Employee: \$421,757

BENEFITS:

Normal Retirement Formula:

1st & 2nd Class Counties & St. Louis City: 50% of Final Average Salary 3rd & 4th Class Counties: 12 - 20 years of service = \$105 x each 2 year period 3rd & 4th Class Counties: 20+ years of service = \$130 x each 2 year period

Normal Retirement Eligibility:

Age 62 with 12 years of service Hired on/after 1/1/19: Age 65 with 12 years of service

Social Security Coverage: Yes

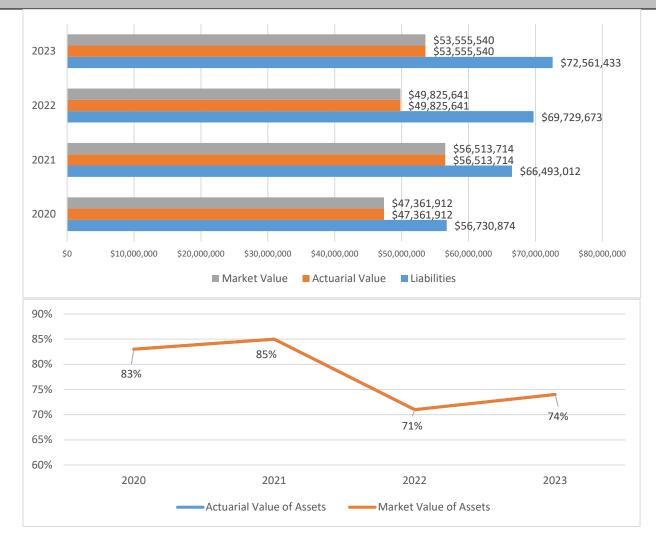
Valuation of Assets: Market Value

Mortality Table: PubG-2010, generational, scale MP-2021

Vesting: 12 years

COLA: Annual Amount Maximum: 2% Cap Total Max: 50%

ACTUARIAL ASSUMPTIONS: Interest: 6% Salary: 3.5%



PUBLIC EDUCATION EMPLOYEES' RETIREMENT SYSTEM (PEERS)

MEMBERSHIP:

Active: 51,787 Inactive: 86,668

CONTRIBUTIONS:

Employer: \$147,463,789 Employee: \$156,401,863

BENEFITS:

Normal Retirement Formula: 1.61% of compensation x years of creditable service Rule of 80/30 & Out: 0.8% of compensation times years of service to Social Security minimum age of 62

> Normal Retirement Eligibility: Age 60 with 5 years of service Rule of 80

Age 55 with 25 years of service Age 30 years of service

Social Security Coverage: Yes

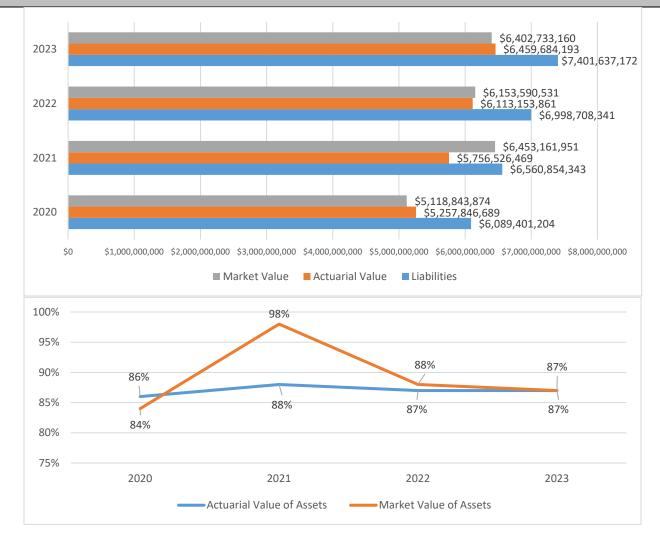
Valuation of Assets: 5 Years

Mortality Table: PubG-2010(B) (Gen. EEs Below-Median Inc) base mortality w/ exp. adjusted factors & MP2020 projection

Vesting: 5 years COLA: Annual Amount Maximum: 5% Cap Total Max: 80%

ACTUARIAL ASSUMPTIONS: Interest: 7.3% Salary: 2.5%

Public Lump Sum Option



PUBLIC SCHOOL RETIREMENT SYSTEM (PSRS)

MEMBERSHIP:

Active: 78,437 Inactive: 90,202

CONTRIBUTIONS:

Employer: \$792,646,705 Employee: \$832,155,051

BENEFITS:

Normal Retirement Formula: 2.50% of compensation x years of creditable service

Normal Retirement Eligibility:

Age 60 with 5 years of service Rule of 80 30 years of service Age 55 with 25 years of service

Social Security Coverage: No

Valuation of Assets: 5 Years

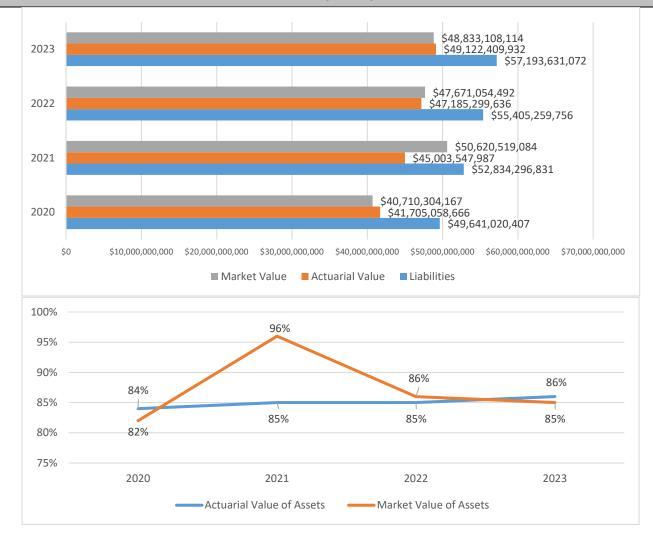
Mortality Table: PubT-2010 (Teachers) base mortality w/ experience adjusted factors & MP-2020 generational projection

Vesting: 5 years

COLA: Annual Amount Maximum: 5% Cap Total Max: 80%

ACTUARIAL ASSUMPTIONS: Interest: 7.3% Salary: 2.25%

Partial Lump Sum Option



RAYTOWN POLICEMEN'S RETIREMENT FUND

MEMBERSHIP:

Active: 12 Inactive: 69

CONTRIBUTIONS:

Employer: \$697,222 Employee: Non-contributory

BENEFITS:

Normal Retirement Formula: 2.5% of compensation for first 20 years of service + 1% for next 10 years of service

> Normal Retirement Eligibility: Age 55 with 20 years of service

Social Security Coverage: Yes

Valuation of Assets: 5 Years 80/120 corridor

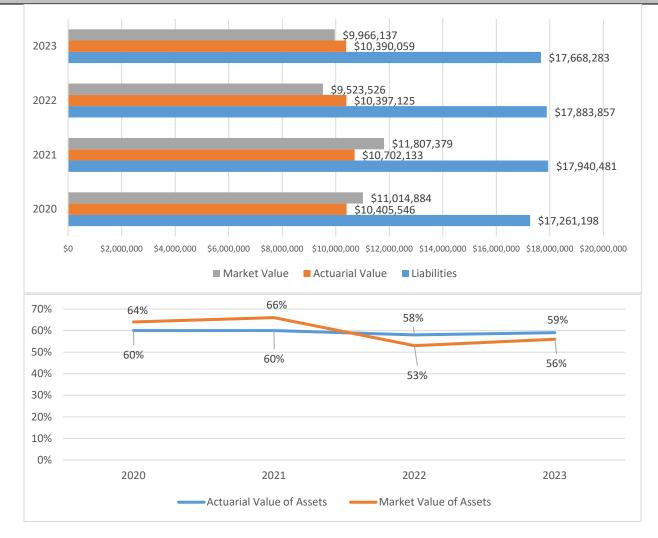
Mortality Table: Public Safety 2010 mortality tables with generational improvements using Scale MP-2021

Vesting: 10 years

COLA: No COLA

ACTUARIAL ASSUMPTIONS: Interest: 7% Salary: 4%

Plan frozen effective 12/31/13. Current and new employers are members of LAGERS



RICHMOND HEIGHTS POLICE & FIRE RETIREMENT PLAN

MEMBERSHIP:

Active: 62 Inactive: 48

CONTRIBUTIONS:

Employer: \$1,061,317 Employee: \$151,537

BENEFITS: Normal Retirement Formula: 70% of compensation

Normal Retirement Eligibility: Age 60 with 30 years of service

Social Security Coverage: Yes

Valuation of Assets: 4 Years

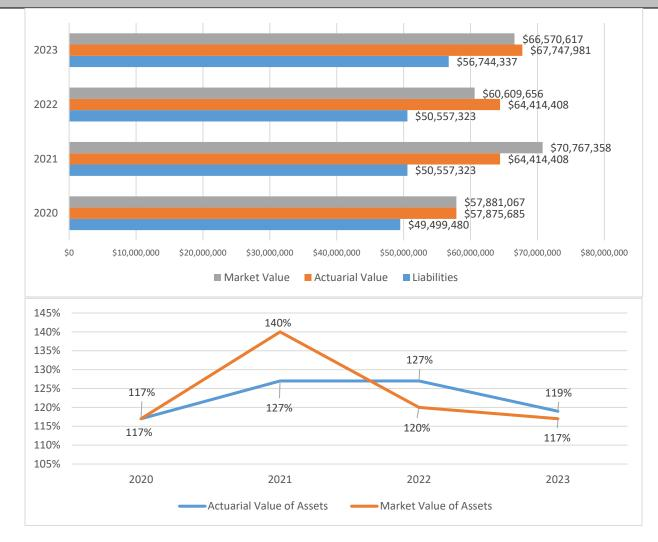
Mortality Table: Pub-2010 - MP - 2021 Mortality Improvement Scale

Vesting: 15 years

COLA: Ad Hoc: CAP-Total Maximum: Based on increase in base pay of actives until retiree reaches full social security.%

> ACTUARIAL ASSUMPTIONS: Interest: 6% Salary: 4%

Plans perform actuarial valuation biennially



ROCK COMMUNITY FIRE PROTECTION DISTRICT RETIREMENT PLAN

MEMBERSHIP:

Active: 66 Inactive: 41

CONTRIBUTIONS:

Employer: \$1,206,500 Employee: Non-contributory

BENEFITS:

Normal Retirement Formula: 2% of compensation x years of creditable service Temporary Benefit: \$500 per month to Medicare eligibility

Normal Retirement Eligibility:

Age 60 with 5 years of service Early retirement benefit is not reduced if retiree has attained 30 years of service. Age 55 with 30 years of service

Social Security Coverage: Yes

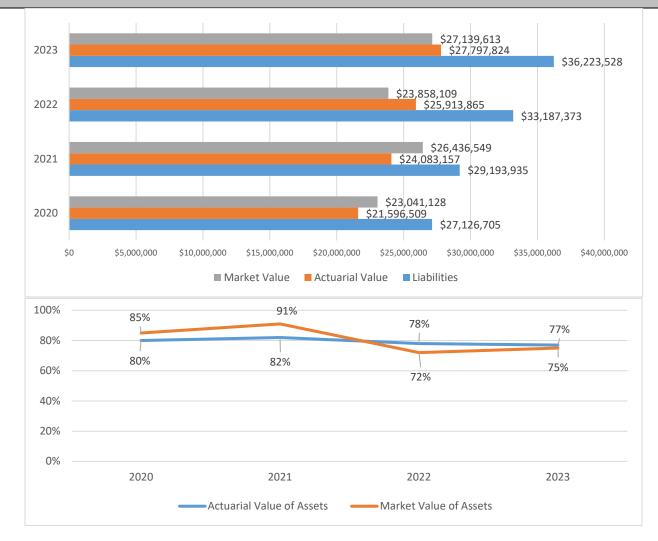
Valuation of Assets: 5 Years (with 25% Corridor)

Mortality Table: PubS-2010 Mortality Table with generational improvements from 2010 based on Scale MP-21

Vesting: 7 years

COLA: No COLA

ACTUARIAL ASSUMPTIONS: Interest: 7% Salary: 3%



SALINE VALLEY FIRE PROTECTION DISTRICT RETIREMENT PLAN

MEMBERSHIP:

Active: 32 Inactive: 21

CONTRIBUTIONS:

Employer: \$310,813 Employee: Non-contributory

BENEFITS:

Normal Retirement Formula: \$110 per month x years of credited service Maximum: 36 years of service Supplemental Benefit of: \$500 per month from age 60-65

> Normal Retirement Eligibility: Age 60 with 7 years of service

Social Security Coverage: Yes

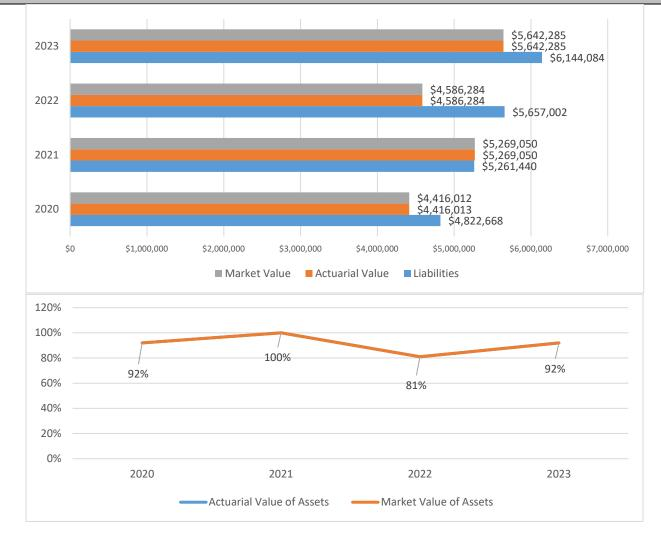
Valuation of Assets: Market Value

Mortality Table: PubS-2010 Public Safety Mortality with generational improvements using MP-2021

Vesting: Partial 3 years/ Full 7 years

COLA: No COLA

ACTUARIAL ASSUMPTIONS: Interest: 7% Salary: N/A



SEDALIA FIREMEN'S RETIREMENT FUND

MEMBERSHIP:

Active: 42 Inactive: 52

CONTRIBUTIONS:

Employer: \$223,976 Employee: Non-contributory

BENEFITS:

Normal Retirement Formula: 50% of Indexed Earnings Base (IEB) - IEB = \$63,154 (effective 6/1/22)

> Normal Retirement Eligibility: Age 55 with 22 years of service

> Social Security Coverage: No

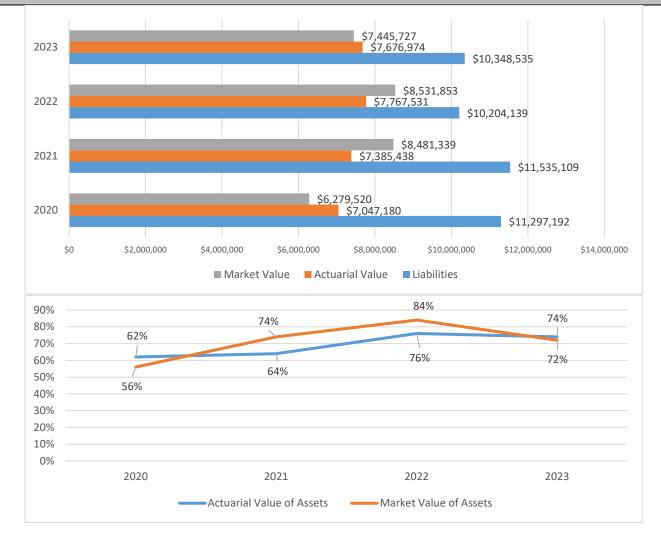
Valuation of Assets: 5 Years

Mortality Table: Public Safety 2010 Bottom Quartile projected with Generational projection, Scale MP-2021

Vesting: Partial 1 year / Full 10 years

COLA: Annual Amount Maximum: 3% Ad Hoc

ACTUARIAL ASSUMPTIONS: Interest: 7% Salary: 3%



SHERIFFS' RETIREMENT SYSTEM

MEMBERSHIP:

Active: 115 Inactive: 217

CONTRIBUTIONS:

Employer: \$89,502 Employee: Non-contributory

BENEFITS:

Normal Retirement Formula: 2% of compensation x years of creditable service Maximum: 75% of final average compensation Plus monthly supplement not to exceed \$450. 2020 supplement = \$450

Normal Retirement Eligibility:

Age 55 with 12 years of service Age 62 with 8 years of service

Social Security Coverage: Yes

Valuation of Assets: 5 Years

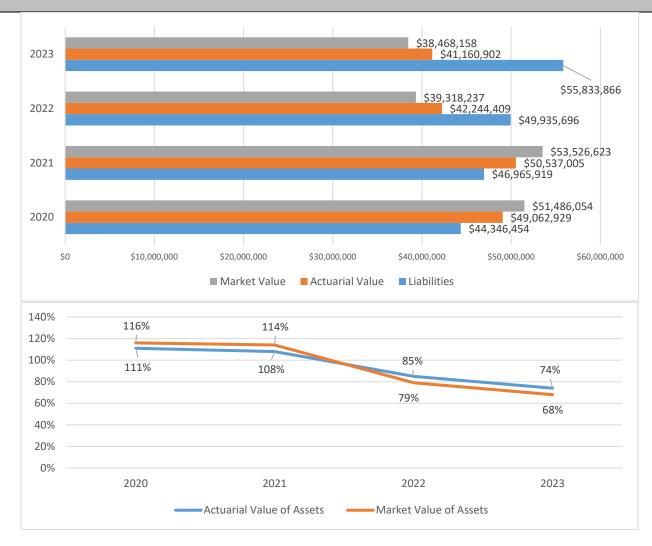
Mortality Table: PubS-2010, generational projection, Scale MP-2022

Vesting: 8 years

COLA: Annual Amount Maximum: 5%

ACTUARIAL ASSUMPTIONS: Interest: 7% Salary: 2.75%

The Missouri Supreme Court ruled in Fowler v. Missouri Sheriffs' Retirement System, 623 S.W.3d 578 (Mo. Banc 2021) that the \$3 court surcharge used to fund the system pursuant to section 57.955, RSMo violated Article I, Section 14 of the Missouri Constitution



SPRINGFIELD POLICE & FIRE RETIREMENT FUND

MEMBERSHIP:

Active: 118 Inactive: 662

CONTRIBUTIONS:

Employer: \$49,797,065 Employee: \$2,379,543

BENEFITS:

Normal Retirement Formula: 2.8% of compensation x years of creditable service Max: 70% of comp

Normal Retirement Eligibility:

Age 50 with 20 years of service Mandatory retirement at age 60 with 20 years of service, Age 60 25 years of service

Social Security Coverage: No

Valuation of Assets: 5 Years

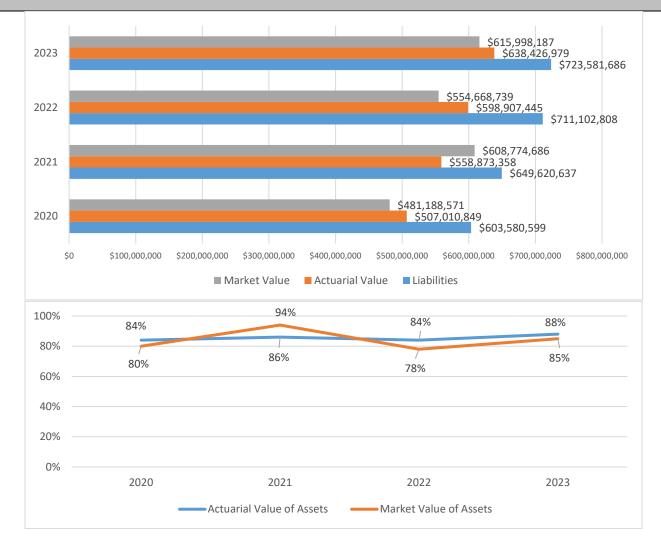
Mortality Table: Pub-2010 Safety Amount-Weighted Mortality Tables with Generational Projection from 2010 using 70% of Scale MP-2018

Vesting: 5 years

COLA: Annual Amount Maximum: 3%

ACTUARIAL ASSUMPTIONS: Interest: 6% Salary: varies

Plan closed 1/31/10. Active members hired after 6/1/06 and new hires participate in LAGERS.



ST. JOSEPH POLICEMEN'S PENSION FUND

MEMBERSHIP:

Active: 0 Inactive: 103

CONTRIBUTIONS: Employer: \$0 Employee: \$0

BENEFITS:

Normal Retirement Formula: 40% of compensation for the first 20 years of service + 2% for the next 15 years of service Maximum: 70% of compensation

Normal Retirement Eligibility: 20 years of service

Social Security Coverage: No

Valuation of Assets: 5 Years

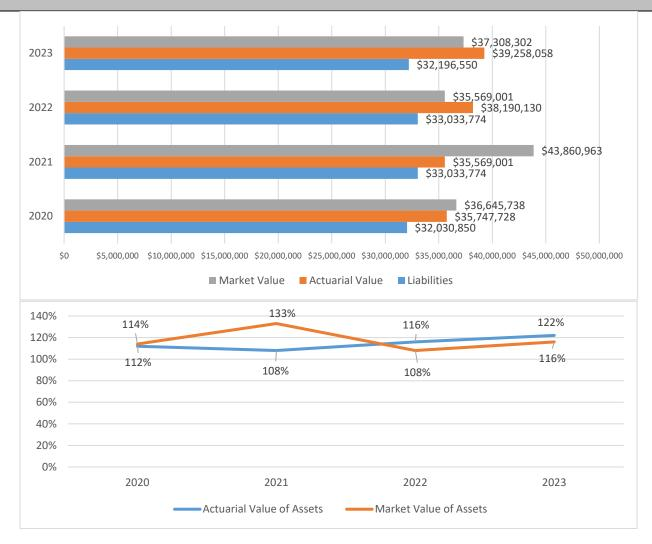
Mortality Table: Public Safety 2010 Below Median Income Tables projected w generational improv from 2010 Scale MP-202

Vesting: Partial 0 / Full 20

COLA: Annual Amount Maximum: 4% Percent of CPI: 50%

ACTUARIAL ASSUMPTIONS: Interest: 6.5% Salary: N/A

Plan closed effective 8/20/18. Plan is frozen to new benefit accruals. Active employees and new hires participate in LAGERS. The City transferred all active member plan liabilities and approximately \$4.6 million in assets to LAGERS on October 11, 2018.



ST. LOUIS COUNTY EMPLOYEES RETIREMENT PLAN

MEMBERSHIP:

Active: 3,620 Inactive: 5,838

CONTRIBUTIONS:

Employer: \$46,336,419 Employee: \$3,530,775

BENEFITS:

Normal Retirement Formula:

Civilian hired before 2/1/18: 1.5% of compensation x years of creditable service + \$15 per month x years of service Civilian hired on/after 2/1/18: 1.3% of compensation x years of creditable service + \$15 per month x years of service Police hired before 2/1/18: 1.6% of comp x years of service + \$30 per month x years of service to age 65 then \$5 per month x years of service Police hired on/after 2/1/18: 1.4% of compensation x years of service + \$30 per month x years of service to age 65 then \$5 per month x years of service

Normal Retirement Eligibility:

Civilian Employees hired before 2/1/18: Age 65 with 3 years of service. Rule of 80. Civilian Employees hired on/after 2/1/18: Age 67 with 3 years of service. Rule of 85. Police Employees hired before 2/1/18: Age 60 with 10 years of service. Age 65 with 3 years of service. Rule of 80. Police Employees hired on/after 2/1/18: Age 60 with 10 years of service. Age 65 with 3 years of service. Rule of 85.

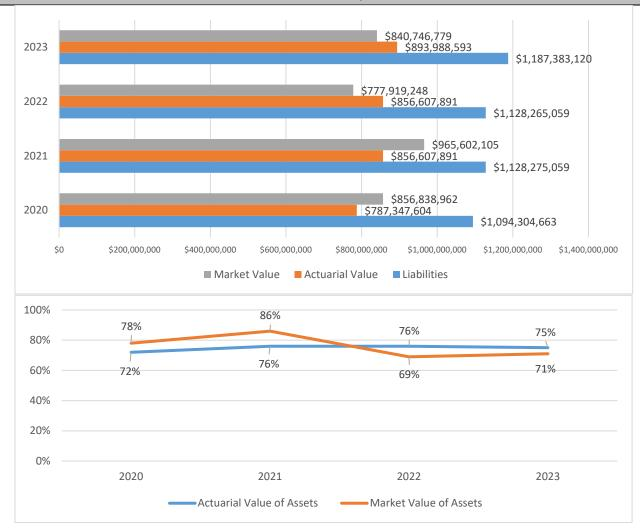
Social Security Coverage: Yes

Valuation of Assets: 4 Years

Mortality Table: Plan A: Blend 85% PubG-2010 & 15% PubS-2010 Plan B PubS-2010 Scale MP-2021

Vesting: Tier 1: Partial 0 / Full 5 Tier 2: Partial 0 / Full 7

COLA: Ad Hoc ACTUARIAL ASSUMPTIONS: Interest: 7.25% Salary: 3.5% - 12%%



ST. LOUIS COUNTY LIBRARY DISTRICT EMPLOYEES' PENSION PLAN

MEMBERSHIP:

Active: 445 Inactive: 381

CONTRIBUTIONS:

Employer: \$2,997,832 Employee: Non-contributory

BENEFITS:

Normal Retirement Formula: 1.8% of compensation x years of creditable service

> Normal Retirement Eligibility: Age 65 with 5 years of service Early also 55/20 and 60/10 Rule of 80

Social Security Coverage: Yes

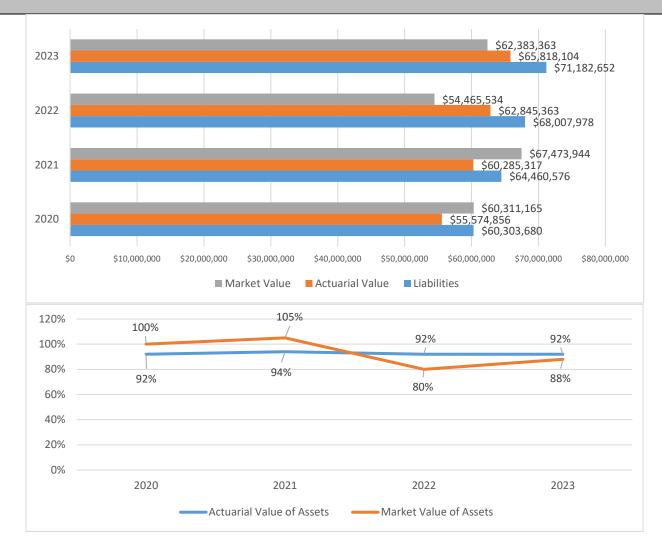
Valuation of Assets: 4 Years

Mortality Table: Pub-2010 GenAmount Weighted Mortality Tables with generational projection based on scale MP-2021

Vesting: 5 years

COLA: No COLA

ACTUARIAL ASSUMPTIONS: Interest: 6.75% Salary: 3.5%



ST. LOUIS EMPLOYEES RETIREMENT SYSTEM

MEMBERSHIP:

Active: 4,602 Inactive: 7,782

CONTRIBUTIONS:

Employer: \$39,337,287 Employee: \$76,931

BENEFITS:

Normal Retirement Formula:

1.3% of compensation below \$83,244 per year + 2.05% of compensation above \$83,244 x years of credited service Minimum benefit of \$200 per month for retirees with 12 or more years of creditable service

> **Normal Retirement Eligibility:** Age 65 with 5 years of service Rule of 85

Social Security Coverage: Yes

Valuation of Assets: 5 Years

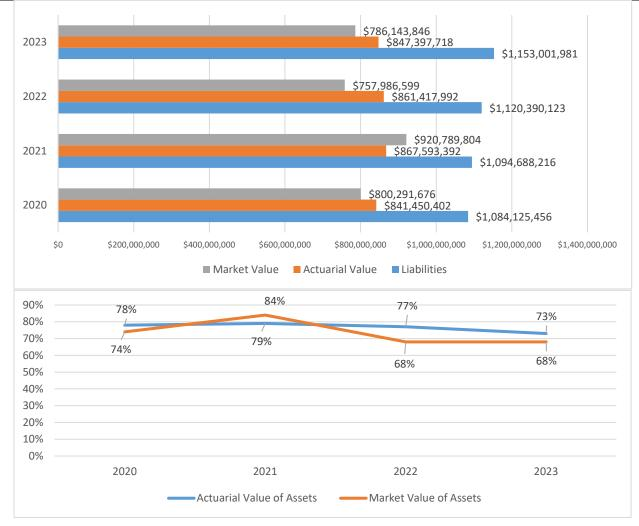
Mortality Table: Pub-2010 General Employee Below Median Mortality Table with generational projection from 2010, scale MP-2019

Vesting: 5 years

COLA: Annual Amount Maximum: 5% Percent of CPI: 100% Cap Total Maximum: 25%

ACTUARIAL ASSUMPTIONS: Interest: 7.25% Salary: 2.5-4.55%

Deferred Retirement Option Program (DROP) *Employee Contribution amount denotes purchase of service credit. Plan is non-contributory



ST. LOUIS FIREMEN'S RETIREMENT SYSTEM

MEMBERSHIP:

Active: 313 Inactive: 913

CONTRIBUTIONS:

Employer: \$3,546,643 Employee: Non-contributory

BENEFITS:

Normal Retirement Formula:

40% of compensation for first 20 years of service + 2% for next 5 years of service Plus 5% of Comp for Each Year over 25 Years Maximum: 75% of compensation

> Normal Retirement Eligibility: 20 years of service Maximum: 30 years of service

Social Security Coverage: No

Valuation of Assets: 3 Years

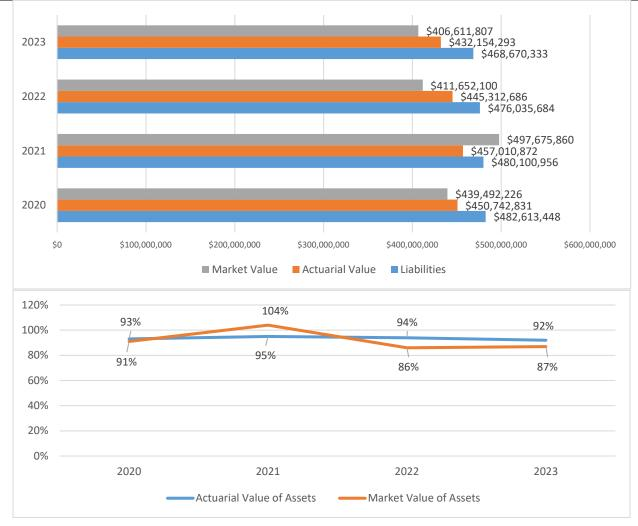
Mortality Table: Pub2010 Public Safety Contingent Survivor Mortality Table, Scale MP-2021

Vesting: 20 years

COLA: Annual Amount Minimum: 1.5% Annual Amount Maximum: 5% CAP-Total Maximum: 25 %

ACTUARIAL ASSUMPTIONS: Interest: 6.75% Salary: 2.75%

Deferred Retirement Option Program (DROP). Plan frozen as of 2/1/13. Employees hired after 2/1/13 are members of the Firefighters' Retirement Plan of St. Louis City.



ST. LOUIS POLICE RETIREMENT SYSTEM

MEMBERSHIP:

Active: 933 Inactive: 2,003

CONTRIBUTIONS:

Employer: \$37,893,571 Employee: \$4,267,277

BENEFITS:

Normal Retirement Formula: 2% of compensation for first 25 years of service + 4% for next 5 years of service Plus 5% for all service after 30 Yrs Maximum: 75% compensation

Normal Retirement Eligibility:

Age 55 with 20 years of service Mandatory retirement age of 65

Social Security Coverage: No

Valuation of Assets: 5 Years

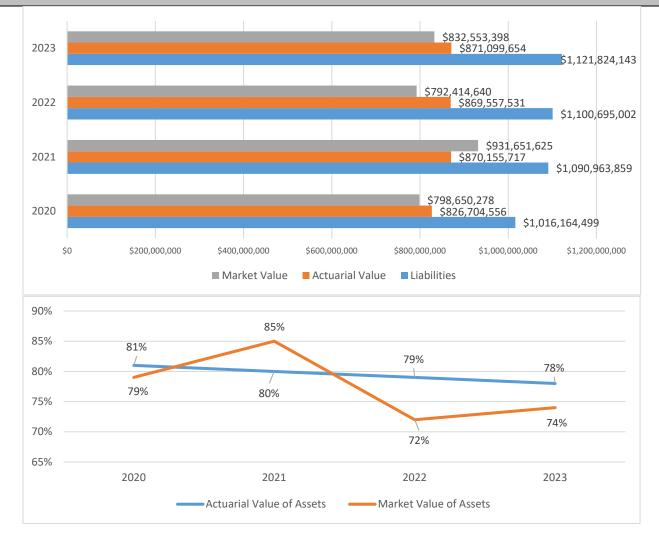
Mortality Table: Pub-2010 Safety Emp Below-Median Inc Weighted mortality; proj full generational w/ Scale MP-2020

Vesting: 20 years

COLA: Annual Amount Maximum: 3%

ACTUARIAL ASSUMPTIONS: Interest: 7.0% Salary: 3 to 6.25%

Deferred Retirement Option Program (DROP)



ST. LOUIS PUBLIC SCHOOL RETIREMENT SYSTEM

MEMBERSHIP:

Active: 5,000 Inactive: 9,061

CONTRIBUTIONS:

Employer: \$37,930,116 Employee: \$24,617,494

BENEFITS:

Normal Retirement Formula:

2% of compensation x years of creditable service Members hired for the first time on/after 1/1/18: 1.75% of compensation x years of creditable service. *See SB 62 (2017)* Maximum Benefit: 60% of average final compensation

Normal Retirement Eligibility:

Age 65 Rule of 85. Changed to Rule of 80 on 8/28/17. *See SB 62 (2017)*

Social Security Coverage: Yes

Valuation of Assets: Assumed Yield Method

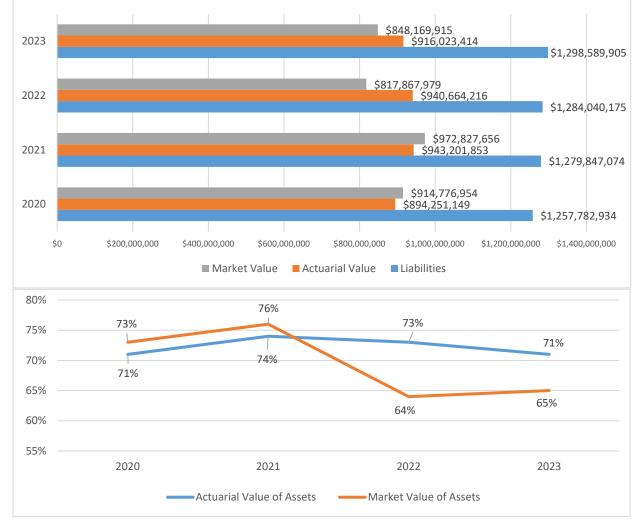
Mortality Table: PUBG-2010 (Below Median)

Vesting: 5 years

COLA: Ad Hoc: When authorized by the board of trustees and the board of education%

ACTUARIAL ASSUMPTIONS: Interest: 7% Salary: 5%

*SB 62 (2017) changed the benefit program and the calculation of the employer contribution rate. The system filed a lawsuit challenging these changes. The court ruled against the system. The system appealed to the Missouri Court of Appeals, Eastern District, which affirmed the Circuit Court's decision. On 11/24/20, the Missouri Supreme Court denied the system's application for transfer.



UNIVERSITY CITY NON-UNIFORMED RETIREMENT PLAN

MEMBERSHIP:

Active: 136 Inactive: 123

CONTRIBUTIONS:

Employer: \$740,310 Employee: \$265,055

BENEFITS:

Normal Retirement Formula: 1.6% of compensation x years of creditable service Plus 0.50% above \$50,000 Max 35 years of service

Normal Retirement Eligibility:

Age 62 with 30 years of service Age 65 with 5 years of service

Social Security Coverage: Yes

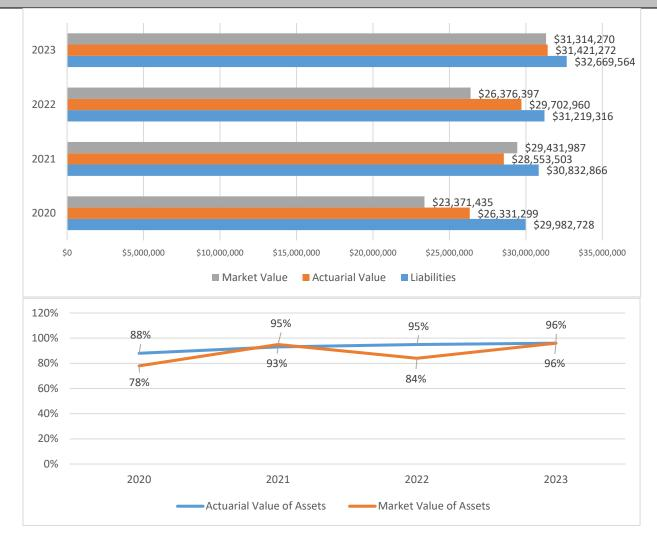
Valuation of Assets: 5 Years

Mortality Table: Pub-2010 General Amount-Weighted and projected Generational with Scale MP-2021

Vesting: 10 years

COLA: Ad Hoc: CAP-Total Maximum: Retirees received 2% COLA increase December 1, 2023; Retirees received \$21/month increase in 2007.%

> ACTUARIAL ASSUMPTIONS: Interest: 6.8% Salary: 3.75%



UNIVERSITY CITY POLICE & FIRE RETIREMENT FUND

MEMBERSHIP:

Active: 103 Inactive: 118

CONTRIBUTIONS:

Employer: \$1,645,156 Employee: Non-contributory

BENEFITS:

Normal Retirement Formula: 65% of compensation for first 25 years of service + 1% for next 5 years of service Maximum: 70% of compensation

> **Normal Retirement Eligibility:** Age 50 with 25 years of service

Social Security Coverage: No

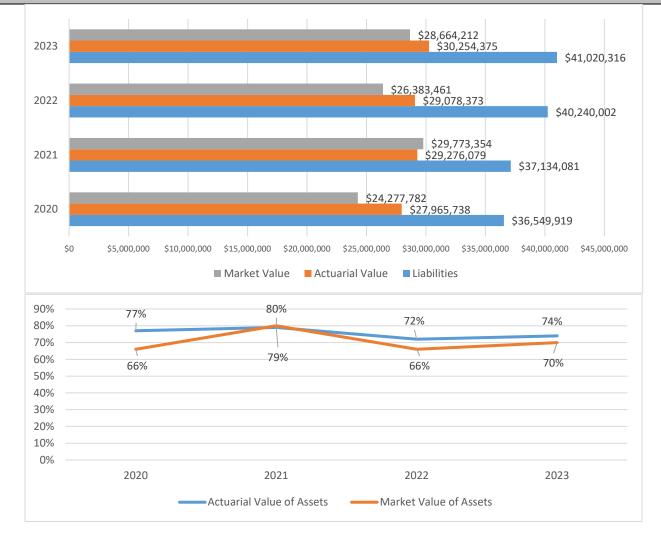
Valuation of Assets: 5 Years

Mortality Table: Pub-2010 Amount Weighted Below Median Public Safety generational projection Scale MP-2021

Vesting: 10 years

COLA: Ad Hoc Retirees last received a COLA of \$21/month in 2007%

> ACTUARIAL ASSUMPTIONS: Interest: 6.8% Salary: 3.75%



UNIVERSITY OF MISSOURI RETIREMENT, DISABILITY & DEATH BENEFIT PLAN

MEMBERSHIP:

Active: 10,442 Inactive: 18,698

CONTRIBUTIONS:

Employer: \$137,742,403 Employee: \$13,900,130

BENEFITS:

Normal Retirement Formula:

Employees hired before 10/1/12: 2.2% of compensation x years of creditable service Employees hired for the first time on/after 10/01/12 and until 9/30/19: 1% of compensation x years of creditable service (plus DC account)

Normal Retirement Eligibility:

Age 65 with 5 years of service Age 62 with 25 years of service

Social Security Coverage: Yes

Valuation of Assets: 5 Years

Mortality Table: Pub-2010 (pg 40-41)

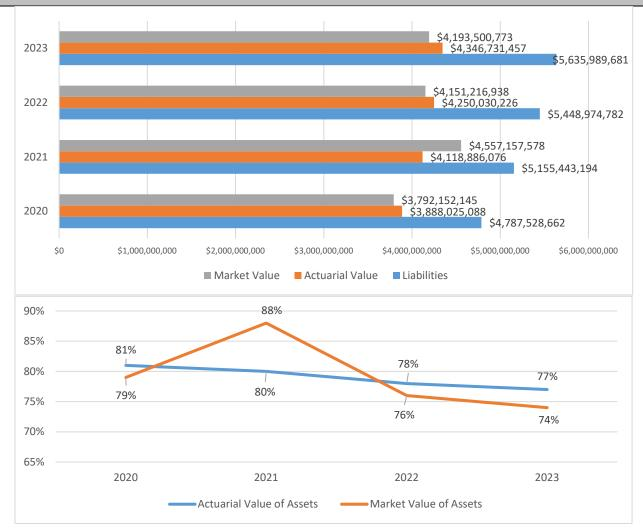
Vesting: 5 years

COLA: Ad Hoc:

CAP-Total Maximum: Periodic as determined by board of curatos

ACTUARIAL ASSUMPTIONS:

Interest: 7% Salary: Academic and Administrative: 4.5%, Clerical and Service: 3.6% Hybrid Plan/Defined contribution account for employees hired for the first time on/after 10/1/12 and until 9/30/19. Defined benefit plan closed effective 10/1/19. New hires and returning rehires are enrolled in a defined contribution plan exclusively.



VALLEY PARK FIRE PROTECTION DISTRICT RETIREMENT PLAN

MEMBERSHIP:

Active: 35 Inactive: 23

CONTRIBUTIONS:

Employer: \$315,000 Employee: Non-contributory

BENEFITS:

Normal Retirement Formula: 3.00% of compensation x years of creditable service Maximum: 30 years of service

> **Normal Retirement Eligibility:** Age 55 with 5 years of service

Social Security Coverage: Yes

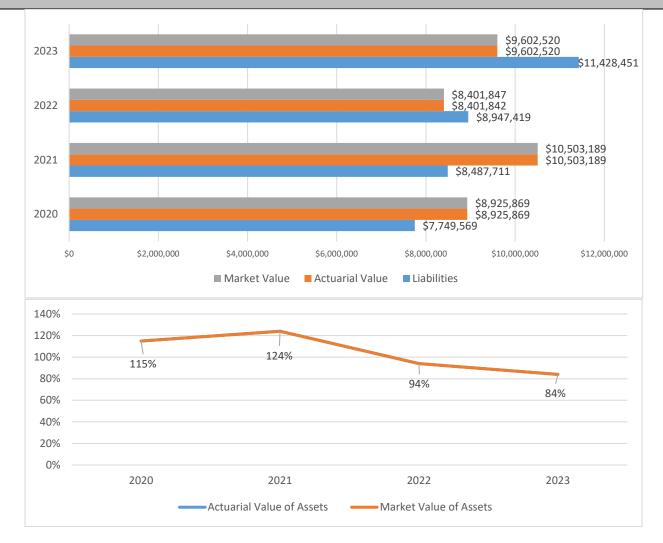
Valuation of Assets: Market Value

Mortality Table: RP-2000 Scale AA

Vesting: 5 years

COLA: No COLA

ACTUARIAL ASSUMPTIONS: Interest: 7% Salary: 4%



WARRENTON FIRE PROTECTION DISTRICT LENGTH OF SERVICE AWARDS PROGRAM

MEMBERSHIP:

Active: 5 Inactive: 43

CONTRIBUTIONS:

Employer: \$3,398 Employee: Non-contributory

BENEFITS:

Normal Retirement Formula: \$10 per month times years of service; \$200 per month Max; Life Annuity Guaranteed for 10 Years. Cannot exceed 20 years of service

> Normal Retirement Eligibility: Age 65 with 1 years of service

Social Security Coverage: Yes

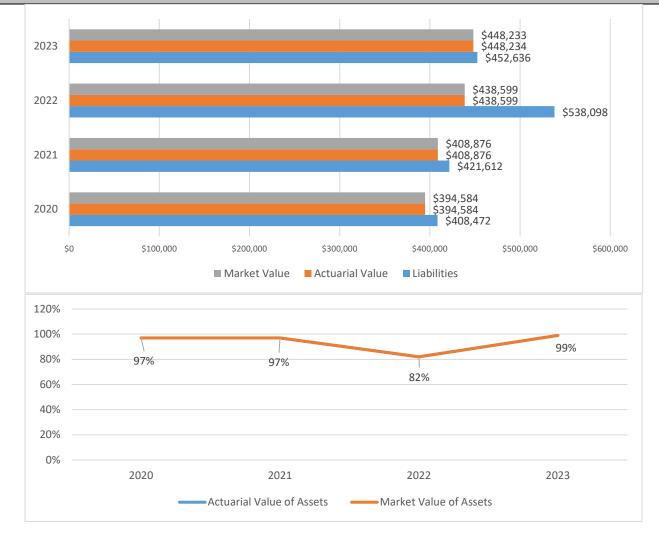
Valuation of Assets: Market Value

Mortality Table: RP 2000

Vesting: 4 years

COLA: No COLA

ACTUARIAL ASSUMPTIONS: Interest: 4.25%



WENTZVILLE FIRE PROTECTION DISTRICT PENSION PLAN

MEMBERSHIP:

Active: 62 Inactive: 2

CONTRIBUTIONS:

Employer: \$4,000,000 Employee: Non-contributory

BENEFITS:

Normal Retirement Formula: 2% of compensation x years of creditable service

Normal Retirement Eligibility: First Responders: Age 60 with 10 years of service Non-First Responders: Age 62 with 10 years of service

Social Security Coverage: Yes

Valuation of Assets: 5 Years

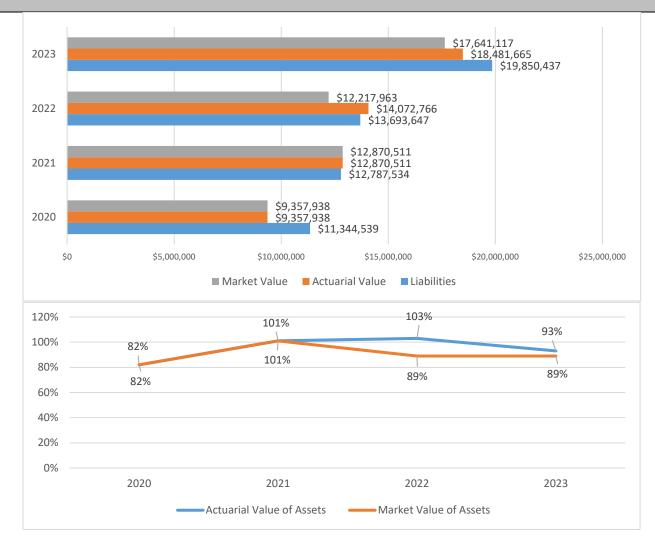
Mortality Table: Public-2010 Public Safety Mortality with generational improvements from 2010 using Scale MP-21

Vesting: 10 years

COLA: No COLA

ACTUARIAL ASSUMPTIONS: Interest: 5.25% Salary: 4%

FPD established the DB plan effective 1/1/19. The FPD continues to operate its defined contribution plan in conjunction with the new DB plan. See corresponding information in the Defined Contribution Section.





LEGACY PLANS

The plans contained in this section are defined benefit plans that the original sponsoring entity has transferred to the Missouri Local Government Employees' Retirement System (LAGERS) under an agreement pursuant to section 70.621, RSMo. LAGERS has assumed the duties and responsibilities of operating these plans while the sponsoring entities remain responsible for funding them. This page intentionally left blank

FLORISSANT EMPLOYEES PENSION PLAN

MEMBERSHIP:

Active: 0 Inactive: 0

CONTRIBUTIONS: Employer: \$0 Employee: \$0

BENEFITS: Normal Retirement Formula: 2% of compensation x years of creditable service

> Normal Retirement Eligibility: Age 60 with 10 years of service Rule of 85

Social Security Coverage: Yes

Valuation of Assets:

Mortality Table:

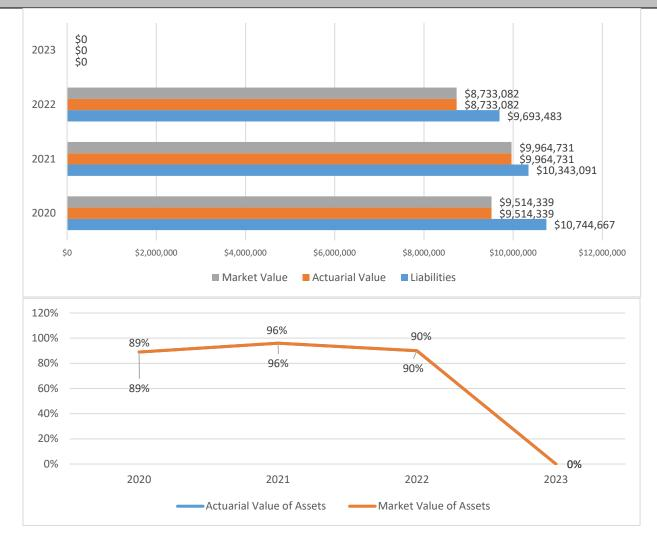
Vesting: Partial 5 / Full 15

COLA: No COLA

ACTUARIAL ASSUMPTIONS: Interest: Salary:

Plan closed December 2000. The City established a defined contribution plan for new hires. See corresponding information in Defined Contribution section.

The City joined LAGERS effective January 2021



GLENDALE POLICE & FIRE PENSION PLAN

MEMBERSHIP:

Active: 0 Inactive: 46

CONTRIBUTIONS:

Employer: \$237,454 **Employee:** \$0

BENEFITS:

Normal Retirement Formula: 50% of compensation for first 20 years of service + 1% for next 99 years of service

> **Normal Retirement Eligibility:** Age 55 with 15 years of service

Social Security Coverage: Yes

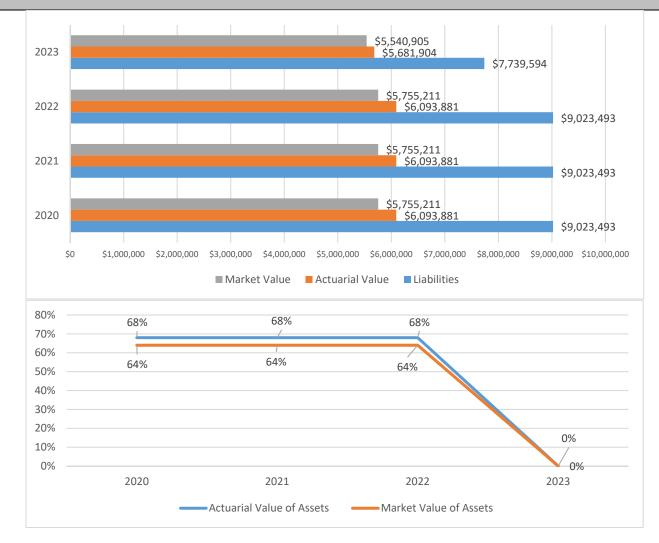
Vesting: Partial 5 / Full 15

COLA: No COLA

ACTUARIAL ASSUMPTIONS:

Interest: 6.75%

Salary: 3.5%



MAPLEWOOD POLICE & FIRE RETIREMENT FUND

MEMBERSHIP:

Active: 0 Inactive: 33

CONTRIBUTIONS: Employer: \$0 Employee: \$0

BENEFITS: Normal Retirement Formula: 2% of compensation x years of creditable service Maximum: 60% of compensation

> **Normal Retirement Eligibility:** Age 0 with 20 years of service Age 55 with 10 years of service

> Social Security Coverage: No

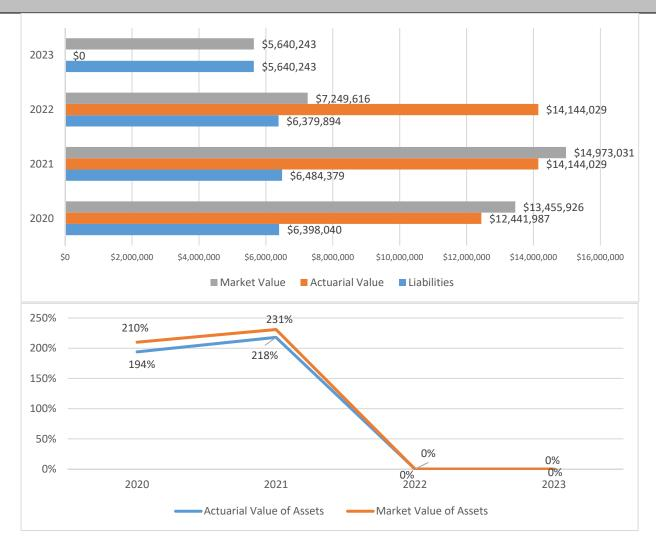
Valuation of Assets:

Mortality Table: Market Value

Vesting: Partial 0 / Full 20

COLA: No COLA

This plan was deemed by LAGERS to be fully funded. No further contributions are required.



ROCK HILL POLICE & FIREMEN'S PENSION PLAN

MEMBERSHIP:

Active: 0 Inactive: 22

CONTRIBUTIONS:

Employer: \$33,715 Employee: \$0

BENEFITS:

Normal Retirement Formula:

40 or 50% of compensation, reduced by 1/20 per final years of service below 20 years, full 40 or 50% if greater than 20 years of service. Percentage based on age and years of service as of 4/30/2003.

Temporary Benefit: 10% of final average monthly compensation to age 62

Normal Retirement Eligibility:

Age 60 with 20 years of service

Social Security Coverage: Yes

Valuation of Assets: Market

Mortality Table:

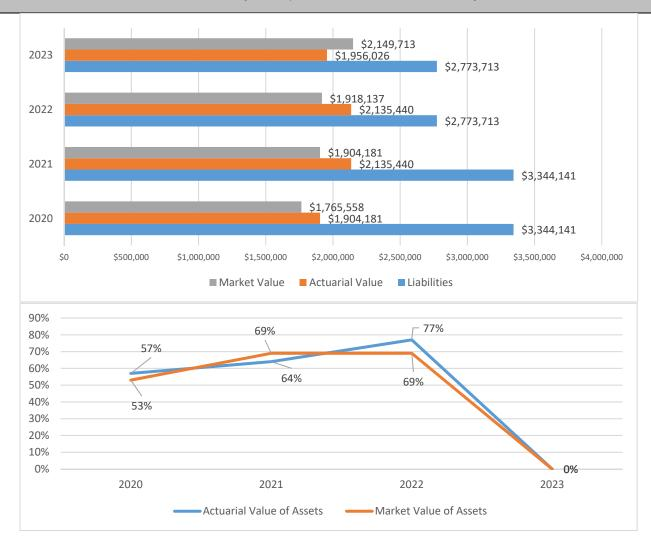
Vesting: 5 years

COLA: No COLA

ACTUARIAL ASSUMPTIONS:

Interest: 7%

Plan closed effective October 2003. Plan frozen effective May 1, 2011.None-uniform employees are members of LAGERS. Plan performs valuation biennially. Entire plan transferred to LAGERS February 2022.





DEFINED CONTRIBUTION PLANS

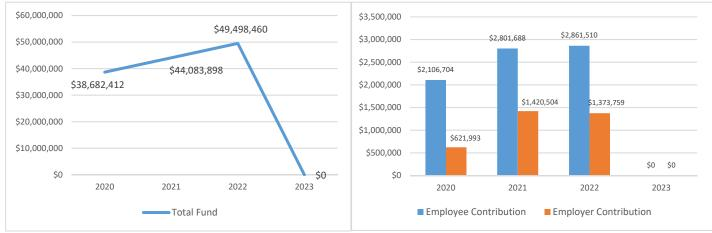
Data included in this appendix relfects PERS information 2023

For purposes of this report, the membership numbers noted for each plan refer to actives only. This page intentionally left blank

BATES COUNTY MEMORIAL HOSPITAL EMPLOYEES PROFIT SHARING PLAN







BOTHWELL REGIONAL HEALTH CENTER RETIREMENT PLAN

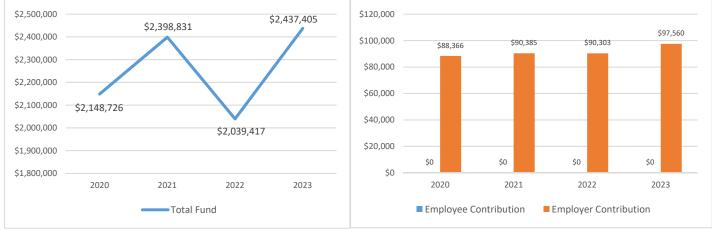
Active Members: 784 Vesting:

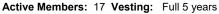


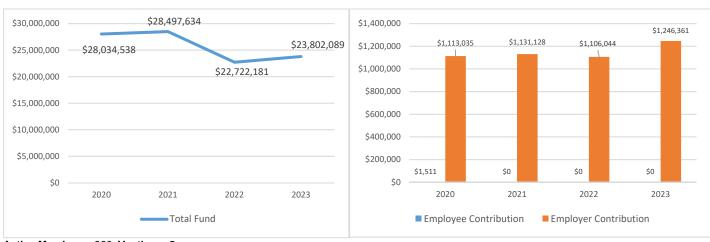
CEDAR HILL FIRE PROTECTION DISTRICT MONEY PURCHASE PLAN

Active Members: 24 Vesting: Partial 2 years / Full 6 years

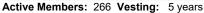
CERF ADMINISTRATIVE OFFICE 401(A) PLAN

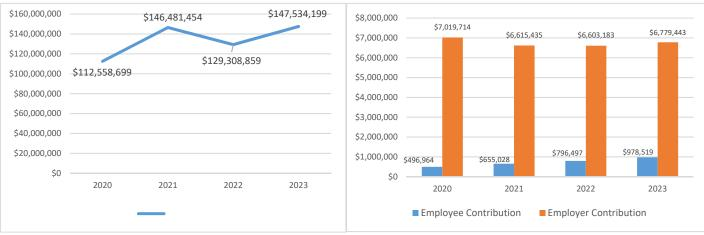






CHESTERFIELD RETIREMENT PLAN

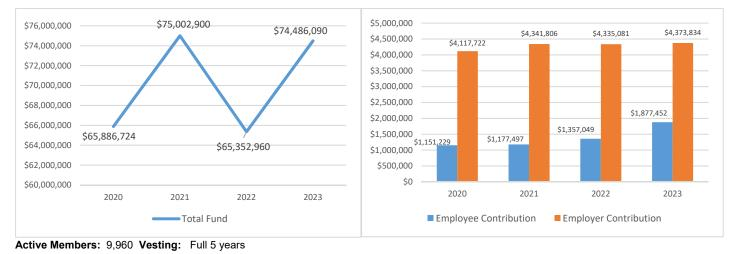




COLLEGE & UNIVERSITY RETIREMENT PLAN

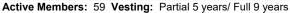
Members: 2,050

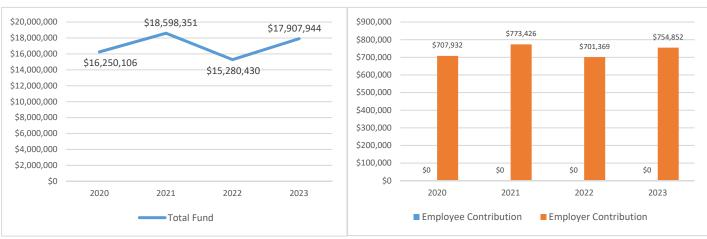
COUNTY EMPLOYEES RETIREMENT FUND (CERF)





CREVE COEUR FIRE PROTECTION DISTRICT RETIREMENT PLAN

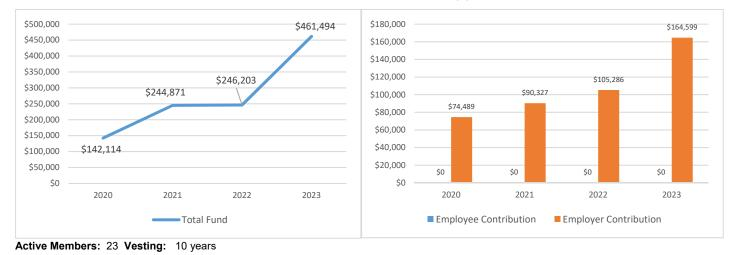




DES PERES RETIREMENT PLAN

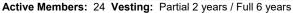
Active Members: 99 Vesting: 3 years

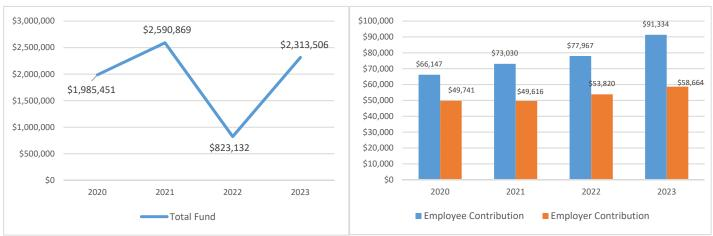
EUREKA FIRE PROTECTION DISTRICT 401(A) PLAN









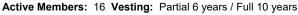


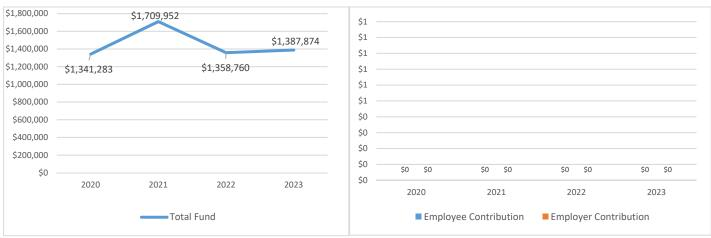
JACKSON COUNTY PUBLIC WATER SUPPLY DIST 2

Active Members: 11 Vesting: 3 years

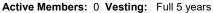
JEFFERSON COUNTY CONSOLIDATED WATER DIST C-1







KANSAS CITY SUPPLEMENTAL RETIREMENT PLAN



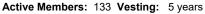


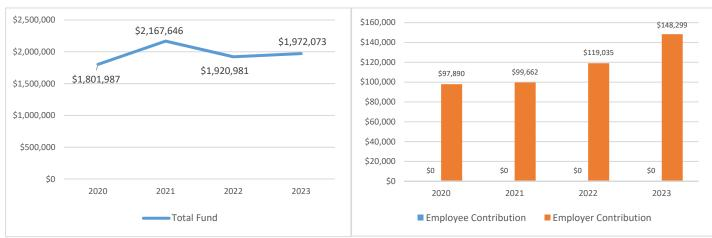
KIRKWOOD CIVILIAN EMPLOYEES PENSION PLAN

Active Members: 206 Vesting: 5 years

KIRKWOOD POLICE & FIRE PENSION PLAN

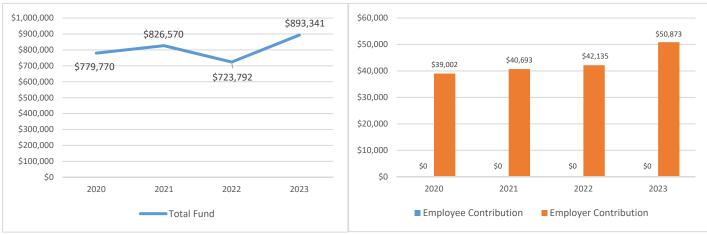








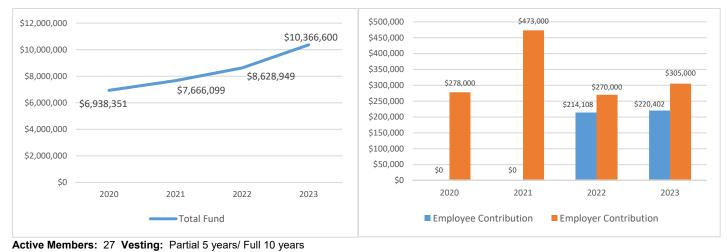
Active Members: 14 Vesting: Partial 2 years / Full 6 years



LAKE WEST AMBULANCE DISTRICT

Active Members: 24 Vesting: 3 years

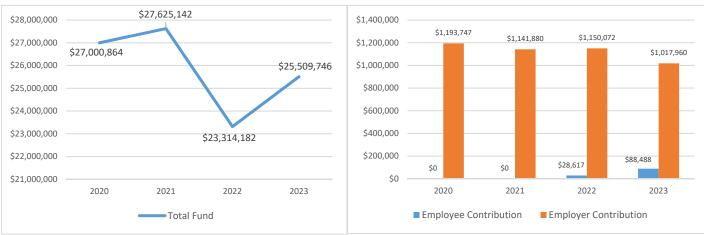
LEMAY FIRE PROTECTION DISTRICT RETIREMENT PLAN





LINCOLN COUNTY FIRE PROTECTION DISTRICT 401(A) PLAN

Active Members: 28



MARYLAND HEIGHTS FIRE PROTECTION DISTRICT RETIREMENT PLAN

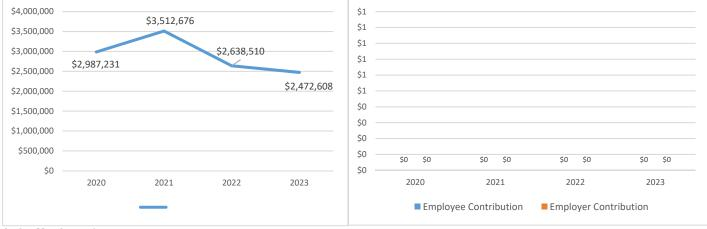
Active Members: 49 Vesting: Partial 1 year / Full 5 years

MEHLVILLE FIRE PROTECTION DISTRICT DC RETIREMENT PLAN





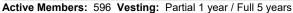




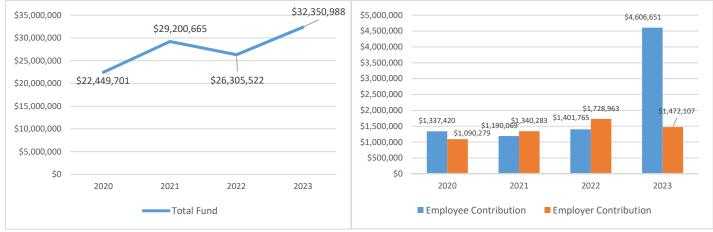
Active Members: 6



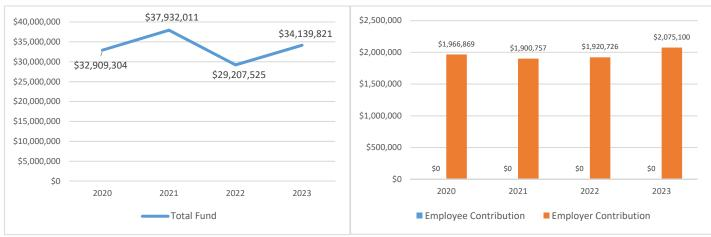




MISSOURI HIGHER EDUCATION LOAN AUTHORITY PENSION PLAN

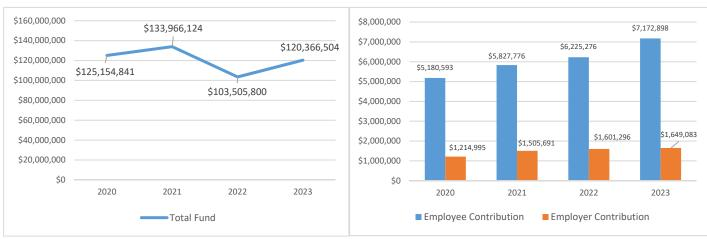








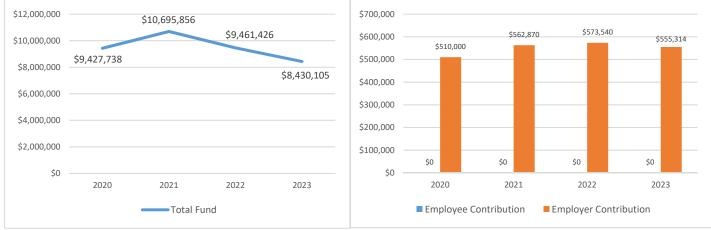


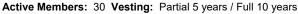


NEW LIBERTY HOSPITAL DISTRICT RETIREMENT INCOME PLAN

Active Members: 1,657 Vesting: 3 years

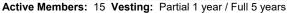
NORTH COUNTY FIRE & RESCUE FIRE PROTECTION DISTRICT RETIREMENT PLAN





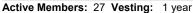


NORTH JEFFERSON COUNTY AMBULANCE DISTRICT

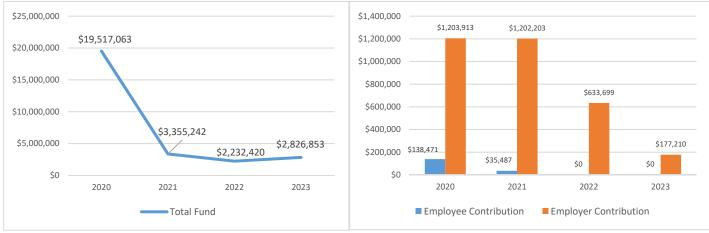








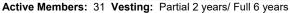
O'FALLON FIRE PROTECTION DISTRICT RETIREMENT PLAN







PACIFIC FIRE PROTECTION DISTRICT RETIREMENT PLAN

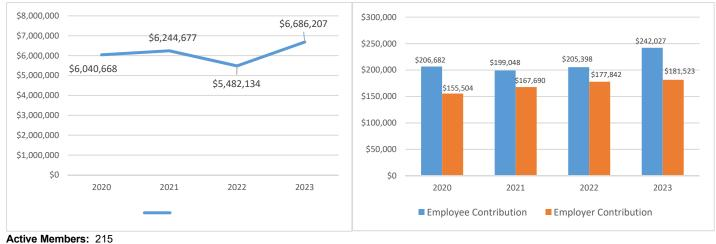




PHELPS COUNTY REGIONAL MEDICAL CENTER PENSION PLAN

Active Members: 2,050 Vesting: Partial 2 years / Full 6 years

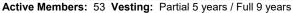
PIKE COUNTY MEMORIAL HOSPITAL RETIREMENT PLAN



Active Members. 215





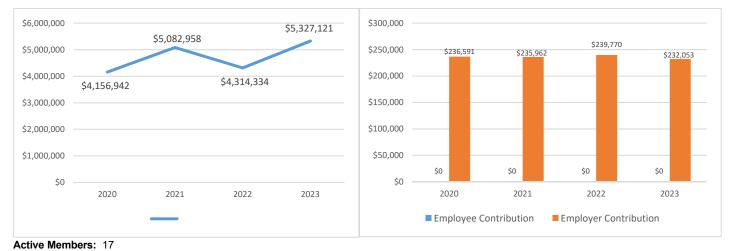


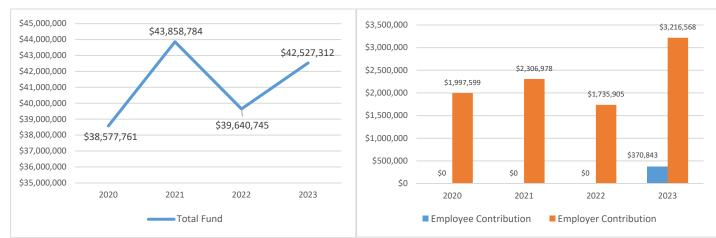


SAMARITAN MEMORIAL HOSPITAL PENSION PLAN

Active Members: 122 Vesting: 2 years

SPANISH LAKE FIRE PROTECTION DISTRICT RETIREMENT PLAN





ST. CHARLES COUNTY AMBULANCE DISTRICT





UNIVERSITY OF MO RETIREMENT, DISABILITY & DEATH BENEFIT PLAN

Active Members: 4,586 Vesting: 3 years

WENTZVILLE FIRE PROTECTION DISTRICT PENSION PLAN



Active Members: 62



WEST COUNTY EMS & FIRE PROTECTION DISTRICT RETIREMENT PLAN

Active Members: 63 Vesting: Partial 5 years / Full 10 years